BTOP Public Computer Center and Sustainable Broadband Detailed Budget

Please complete the Detailed Budget, breaking out individual line items under each categor heading (add rows to each section as necessary to accomodate your line items). Please ens line item total columns in the "General" and "Detail" sections are equal for each line item (a with a yellow highlight indicates an inconsistency). Also, you may utilize the provided space fc additional notes, if desired (there is also a Budget Narrative question in the application in which yo provide narrative detail on this budget).

Specifics needed for each cost category line item:

Personnel: For each position, list the number of positions, the location or geography of position, the job/task responsibilities for the position, the annual salary, and the percent of time a person filling 1 position will spend working on the proposed BTOP project. For lines with more than one position, t Quarters Employed field should represent number of quarters per person (*e.g.*, for two employees working for one year, Quarters Employed should be 4 rather than 8).

Fringe: For each position, note the number of positions, the annual salary, the percent of time a p filling this position will spend working on the proposed BTOP project, and the fringe rate applied to position. For lines with more than one position, the Quarters Employed field should represent num quarters per person (*e.g.* for two employees each working for one year, Quarters Employed should rather than 8).

Equipment: List all equipment units required for the project and provide program purpose. For ea item, note the number of units and the unit cost. The multiple of these two factors will yield the tot line item. For example, an Applicant planning to buy 100 laptops at \$500/laptop would have a total cost of \$50,000. Again, although unit costs may include cents, once multiplied by the number of un result must be rounded to the nearest whole dollar. Clearly separate Applicant equipment and user equipment, as indicated in the detailed budget template. When providing the unit cost indicate wh unit cost has been impacted by a discount and for software equipment list specific package names. Travel: For each trip list the program purpose of the trip, destination city and the number of peopl traveling. For each line item (e.g., trip), note the number of trips and the cost per trip. The multiple two factors will yield the total for that line item. For example, if the Applicant was accounting for 1(\$25 per trip, the total cost would be \$250. The cost per trip should be justified on its own, *not* deriv dividing the line item total by the number of trips. Such a calculation will prompt further inquiry fro reviewers about justification for the trip cost. Rather, the *total* trip cost should be derived from the of trips *times* the justifiable cost per trip.

Supplies: Separate supplies by item type, describing the program purpose or use. For each line iter the number of units and the nit costs. The multiple of these two factors will yield the total for that I For example, an Applicant planning to buy 20 boxes of printer paper at \$30/box would have a total cost of \$600. Again, although unit costs may include cents, once multiplied by the number of units, must be rounded to the nearest whole dollar.

Other: Separate item types; for awareness program cost items, such as ads, separate ad ty radio, newspaper, etc) and include geography in which they will run.

Contractual: For each line item, identify the contractor and note the number of contracted hours and hourly rate, if applicable. For example, an Applicant planning to hire a technology consultant fo hours at a rate of \$40/hour would have a total line item cost of \$4,000.

Indirect: Provide the indirect rate and basis used. In the space provided at the bottom of the briefly explain the calculation used to derive the indirect costs (including the indirect rate and what included in the basis). If a negotiated indirect cost rate agreement exists and is being used, please i the cognizant agency.

The category subtotals for this Detailed Budget should correspond to the data provided in 424A, and both the SF-424 budget and this Detailed Budget should match the Federal Gran Request and Total Match Amount provided on the Project Budget page of the application. I review both budget attachments, the budget narrative in the application, and the Project B page for consistency before submitting the application. If you are a submitting a PCC proje an SF-424C instead of an SF-424A, the sections of this Detailed Budget will not align directly categories of the SF-424C, but you should complete this Detailed Budget, allocating costs to appropriate cost categories.

The data provided via this template will be subject to automated processing. Applicants therefore required to provide this attachment as an Excel file, and not to convert it to a P to submitting a copy of their application on an appropriate electronic medium, such as a ROM, or flash drive. Additionally, applicants should not modify the format of this file.

ry sure that a cell or ou will

าе

the he each erson the ber of be 4 ich line tal for that line item its, the ٢ ether the е of these 0 trips at /ed by)m the number n, note line item. line item the result pes (TV,

of service or 100 e page ∶is identify

your SF-It Please Judget Inct with y with o the

are

DF prior DVD, CD-

BTOP Public Computer Center and Sustainable Broadband Adoption Detailed Budget Template

Easy Grants ID:	6143
	Department of Information Technology and Telecommunications, on behalf of The
Applicant:	City of New York
Project Title:	NYC Connected Communities

SF-4244	Ohject	Class	(

6F-424A Object Class Category	General				Detail			
I. Personnel - List position, number of staff, innual salaries % time spent on project		Federal Support	Matching Support	Total	# of Positions	% Time Spent on Project	Total	
				\$0			\$0 0	C
				\$0			\$0 0	J
				\$0			\$0 0	C
				\$0			\$0 0	J
Subtotal		\$0	\$0	\$0				-

b. Fringe Benefits - Include salaries and			Matching				% Time Spent	Quarters		
fringe rate.	Position	Federal Support	Support	Total	# of Positions	Salary	on Project	Employed	Fringe Rate	Total
				\$0						\$0.00
				\$0						\$0.00
				\$0						\$0.00
				\$0						\$0.00
Subtotal		\$0	\$0	\$0						

c. Travel - For significant costs, include details such as number and purpose of trips, destinations.	Federal Support	Matching Support	Total	# of Trips	Cost per Trip	Total
			\$0			\$0 0
			\$0			\$0 0
			\$0			\$0 0
			\$0			\$0 0
Subtotal	\$0	\$0	\$0			

	Federal Support	Matching Support	Total	#Units	Unit Cost	Total
Applicant Equipment						
			\$0			\$0 00
			\$0			\$0 00
			\$0			\$0 00
			\$0			\$0 00
User Equipment						
			\$0			\$0 00
			\$0			\$0 00
			\$0			\$0 00
			\$0			\$0 00
Subtotal	\$0	\$0	\$0			· · · · ·

e. Supplies - List costs associated with materials/printing, curriculum, translations, and other supplies	Description	Federal Support	Matching Support		Unit Cost (If Applicable)	Total	
				\$0	 		\$0 00
				\$0			\$0 00
				\$0			\$0 00
				\$0			\$0 00
Subtota		\$0	\$0	\$0			

f. Contractual - List contractors with		1				1	1
purpose of contract, hourly rate or total fixed			Matching		# Hours (If	Hourly Rate (If	
		Federal Support		Total			Total Contract
	Project Manager (Consultant) (Represents a \$126,720 salary, 50% of a full-time						
	schedule for 8 quarters.)						
	Project Manager (Consultant) (Represents a \$126,720 salary, 50% of a full-time						
	schedule for 8 guarters.)						
				\$0			\$0 00
				\$0			\$0 00
Subtotal		\$253,440	\$0	\$253,440			

g. Construction - If applicable, list construction costs	Description	Federal Support	Matching Support	Total
				\$0
				\$0
				\$0
				\$0
Subtotal		\$0	\$0	\$0

			1		1	1	I
h. Other - List costs associated with grant							
subrecipients as well as other costs not							
listed above such as rent, technology							
(website hosting, internet connection),			Matching		#Units (If	Unit Cost (If	
	Description	Federal Support	Support	Total	Applicable)	Applicable)	Total
	Advertising: Signage for bus shelter, pay phone, and taxi through NYC & Co.	\$20,010	\$0	\$20,010	2	\$10,000.00	
	Advertising: PSA on NYCTV	\$2,000	\$0	\$2,000	1	\$2,000.00	\$2,000 00
	Advertising: Posters/post cards for PCCs - 4 x 6 color postcards posters	\$6 000	\$0	\$6 000	2	\$3 000.00	\$6 000 00
	Advertising: Logo to go on any relevant items above	\$3 000			1	\$3 000.00	\$3 000 0
	Advertising: NYC Connected Communities web presence on NYC.gov	\$55 000	\$0	\$55 000			\$0 0
				\$0			\$0 0
h. Other (a. Personnel) - List position,							
number of staff, annual salaries, % time							
	Position	-					
		F					
	Information Commons Coordinator of Information Services and Public Training:						
	Responsibilities include developing training curriculum and public service						
	programs; coordinating staff development & training opportunities (Represents a						
	\$75 000 salary 100% of a full-time schedule for 12 quarters)						
	Information Commons Technology Training Specialist: Responsibilities include						
	training of Library staff; assisting in workshop curriculum development and						
	refinement; conducting and enhancing pilot training (Represents a \$50,000 salary,						
	100% of a full-time schedule for 11 guarters)						
	Broadband Services Coordinator: Responsibilities include roll-out and evaluation of						
	the laptop pilot program; expanded system-wide computer and Internet training;						
	oversight of technology-related staff; coordination of bandwidth and electrical						
	upgrades at targeted branches (Represents a \$75,000 salary, 100% of a full-time						
	schedule for 11 guarters)						
	Digital Literacy Outreach Librarian: Responsibilities include digital literacy trainings,						
	overseeing staff development (Represents a \$75,000 salary, 100% of a full-time						
	schedule for 11 quarters)						
	Job Information Resource Specialist (JIRS): Responsibilities include individual and						
	group internet-related activities at 8 branches (Represents a \$47,000 salary, 100%						
	of a full-time schedule for 11 quarters)						
i i i i i i i i i i i i i i i i i i i	Technology Support Representative: Responsibilities include: conducting						
	technology workshops; troubleshooting and assisting patrons using Library						
	computers (Represents a \$36,050 salary, 100% of a full-time schedule for 10						
	quarters)						
	T4 Project Coordinator: Responsibilities include overseeing BPL's "Today's Teens,						
	Tomorrow's Techies" (T4) volunteer and technology training program (Represents						
	a \$40 000 salary 35% of a full-time schedule for 12 quarters)						
	Library Technology Specialist: Responsibilities include assisting patrons with the						
	new laptop loan program and providing digital literacy trainings (Represents a						
1	\$35.000 salary, 100% of a full-time schedule for 11 guarters)						

ew York Public Library (NYPL)	classes (Represents a \$41,412 salary, 100% of a full-time schedule for 8 quarters)		
tor function clining (HTTL)	Public Technology Training Coordinator (Represents a \$60,471 salary, 50% of a	-	
	full-time schedule for 8 quarters) Librarians: Responsibilities include outreach, reference assistance, training		
	coordination (Represents a \$50,000 salary, 100% of a full-time schedule for 4		
ueens Borough Public Library (QBPL)	quarters) Youth Counselors: Responsibilities include counseling, computer literacy, job		
	search training, outreach (Represents a \$50,000 salary, 100% of a full-time		
	schedule for 4 quarters) Teen Net Mentors: Responsibilities include assisting public with setting up emails,		
	internet searches, computer literacy training (Represents a \$13,650 salary, 100% of a full-time schedule for 4 guarters)		
	Website Designer: Responsibilities include update of the library's job information page (Represents a \$50,000 salary, 100% of a full-time schedule for 4 quarters)		
	Customer Service Representative: Responsibilities include Computer Literacy		
	Training Assistance, job search assistance, reference assistance (Represents a \$36 000 salary 100% of a full-time schedule for 4 guarters)		
	Desktop/HelpDesk: Responsibilities include assistance on installation, upgrades,		
	software installation (Represents a \$35,000 salary, 100% of a full-time schedule for 4 guarters)		
	OATS Executive Director: Responsibilities include oversight of all project staff,		
epartment for the Aging (DFTA)	planning, strategy, and finances (Represents a \$100,000 salary, 85% of a full-time schedule for 8 quarters)		
	OATS Dir. Program Devt: Responsibilities include chief liaison to 24 sites (planning, coordination, MOUs, etc.) (Represents a \$57,144 salary, 85% of a full-time schedule for 8 quarters)		
	OATS Dir. Education: Responsibilities include supervision of training staff, partner	-	
	staff training, curric devt (Represents a \$50,000 salary, 85% of a full-time schedule for 8 quarters)		
	OATS Dir. Digital Communities: Responsibilities include SeniorPlanet org content,		
	calendar, events planning, workshops (Represents a \$50,000 salary, 100% of a full-		
	time schedule for 8 quarters) OATS Senior Technologist: Responsibilities include: set up & support for 24 labs,		
	staff training (Represents a \$45,000 salary, 100% of a full-time schedule for 8		
	quarters) OATS Explo Center Manager: Responsibilities include manage client intake,		
	enrollment, Center-based activities (Represents a \$30,000 salary, 100% of a full- time schedule for 8 guarters)	1 A 1	
	OATS Program Assistant: Responsibilities include data management, client		
	support, program referrals at the Center (Represents a \$35,000 salary, 75% of a full-time schedule for 6 quarters)		
	BTOP IT Assistant: Responsibilities include assisting Project Coordinator and Site		
	staff with technology applications, training and planning (Represents a \$50,000 salary 75% of a full-time schedule for 8 quarters)		
	BTOP Project Coordinator: Responsibilities include: coordination with OATS, and		
	senior sites to implement the day-to-day activities, maintaining project budget, reporting and communications (Represents a \$60,000 salary, 75% of a full-time		
	schedule for 8 quarters)	-	
epartment of Parks & Recreation	CRC Coordinators for 11 centers (10 centers have 1, 1 center has 2): Responsibilities include: providing computer literacy, job search training		
PARKS)	(Represents a \$40 000 salary 100% of a full-time schedule for 8 quarters) Community Outreach Coordinator: Responsibilities include: promoting Digital	-	
	Literacy (Represents a \$55,000 salary, 100% of a full-time schedule for 8 quarters)		
	Computer Technician: Responsibilities include computer upkeep (Represents a		
	\$45 000 salary 100% of a full-time schedule for 8 quarters) Broadband Services Manager. Responsibilities include providing Broadband		
ew York City Housing Authority IYCHA)	computer literacy training, job search training at each community enter (Represents a \$40,000 salary, 100% of a full-time schedule for 8 quarters)		

h. Other (b. Fringe Benefits) - Include		
salaries and fringe rate.	Position	Fed
	Information Commons Coordinator of Information Services and Public Training (Represents a \$75,000 salary, 100% of a full-time schedule for 12 guarters, and	
Brooklyn Public Library (BPL)	23% fringe rate)	
	Information Commons Technology Training Specialist (Represents a \$50,000 salary 100% of a full-time schedule for 11 guarters and a 23% fringe rate)	
	Broadband Services Coordinator (Represents a \$75,000 salary, 100% of a full-time	-
	schedule for 11 quarters and a 23% fringe rate) Digital Literacy Outreach Librarian (Represents a \$75,000 salary, 100% of a full-	
	time schedule for 11 quarters and a 23% fringe rate)	-
	Job Information Resource Specialist (JIRS) (Represents a \$47,000 salary, 100% of a full-time schedule for 11 guarters and a 23% fringe rate)	1.5
	Technology Support Representative(Represents a \$36,050 salary, 100% of a full- time schedule for 10 quarters and a 23% fringe rate)	
	T4 Project Coordinator (Represents a \$40,000 salary, 35% of a full-time schedule	
	for 12 quarters and a 23% fringe rate) Library Technology Specialist (Represents a \$35,000 salary, 100% of a full-time	-
	schedule for 11 quarters and a 23% fringe rate)	
	Outlet Project Coordinator (Represents a \$75,000 salary, 100% of a full-time schedule for 7 guarters, and a 23% fringe rate)	11
	Library Administrative Associate (Represents a \$41,412 salary, 100% of a full-time	11
New York Public Library (NYPL)	schedule for 8 quarters and a 38 5% fringe) Public Technology Training Coordinator (Represents a \$60,471 salary, 50% of a	
	full-time schedule for 8 guarters and a 38 5% fringe)	-
Queens Borough Public Library (QBPL)	Librarians (Represents a \$50,000 salary, 100% of a full-time schedule for 4 quarters, and a 46% fringe)	12
	Youth Counselors (Represents a \$50,000 salary, 100% of a full-time schedule for 4	1
	quarters and a 40% fringe) Teen Net Mentors (Represents a \$13,650 salary, 100% of a full-time schedule for 4	
	quarters, and a 7 65% fringe)	1.1
	Website Designer (Represents a \$50,000 salary, 100% of a full-time schedule for 4 quarters and a 46% fringe)	11
	Customer Service Representative (Represents a \$36,000 salary, 100% of a full-	
(time schedule for 4 quarters and a 46% fringe) Desktop/HelpDesk (Represents a \$35,000 salary, 100% of a full-time schedule for	
	4 guarters, and a 46% fringe) OATS Executive Director (Represents a \$100,000 salary, 85% of a full-time	
Department for the Aging (DFTA)	schedule for 8 quarters and a 15% fringe)	
	OATS Dir. Program Devt (Represents a \$57,144 salary, 85% of a full-time	1
	schedule for 8 guarters and a 15% fringe) OATS Dir. Education (Represents a \$50,000 salary, 85% of a full-time schedule for	
	8 guarters, and a 15% fringe) OATS Dir. Digital Communities (Represents a \$50,000 salary, 100% of a full-time	
	schedule for 8 quarters and a 15% fringe)	
	OATS Senior Technologist (Represents a \$45,000 salary, 100% of a full-time schedule for 8 guarters and a 15% fringe)	
	OATS Explo Center Manager (Represents a \$30,000 salary, 100% of a full-time	1.2
	schedule for 8 guarters, and a 15% fringe) OATS Program Assistant (Represents a \$35,000 salary, 75% of a full-time	-
	schedule for 6 quarters and a 15% fringe)	12
Department of Parks & Recreation (PARKS)	CRC Coordinators (Represents a \$40,000 salary, 100% of a full-time schedule for 8 quarters, a 51% fringe)	1.2
	Community Outreach Coordinator (Represents a \$55,000 salary, 100% of a full-	17
	time schedule for 8 quarters a 51% fringe) Computer Technician (Represents a \$45,000 salary, 100% of a full-time schedule	
	for 8 quarters a 51% fringe)	
New York City Housing Authority (NYCHA)	Broadband Services Manager (Represents a \$40,000 salary, 100% of a full-time schedule for 8 quarters, at a 55% fringe)	1
		-

h. Other (c. Travel) - For significant costs,							
include details such as number and purpose of trips, destinations.	Purpose of Trip	F					
	Program Staff (7 staff) to attend planning meetings in NYC, costs for trainers to	÷					
Department for the Aging (DFTA)	travel to partner sites to conduct trainings						
New York City Housing Authority	Buses to shuttle participants from partner sites for workshops at the Explo Center Program Staff (13) to attend meetings and trainings	+- I					
(NYCHA)	riogram otan (10) to attend meetings and trainings						
· ·							
		-					
h. Other (d. Equipment Costs) - List							
equipment with # of units and unit costs.							
Distinguish between equipment intended for							
applicant use versus equipment for the end	Environment Description	Federal Comment	Matching	Total	#Units		Tatal
user. Applicant Equipment	Equipment Description	Federal Support	Support	Iotai	#Units	Unit Cost	Total
Brooklyn Public Library (BPL)	Library Computer Centers: New switches: Cisco Catalyst 4500 Switch	\$0	\$28,380	\$28,380			\$0 00
	Information Commons: Laptop Cart for 20	\$0	\$4,080	\$4,080	2	\$2,040.00	\$4,080 00
	Information Commons: ABC Print Queue Computer (to reserve computers)	\$0		\$1,020	1	\$1,020.00	
	Information Commons: Queue Monitor Information Commons: Color Multi Functional copier/printer/scanner	\$0 \$0		\$1 080 \$1 800	1	\$1 080.00 \$1 800.00	
	Information Commons: Server for training room	\$0		\$6 000	1	\$6 000.00	\$6 000 00
	Library Computer Centers: Dell Latitude E6400 Laptop Computers	\$0	\$1 608	\$1 608	2	\$804.00	\$1 608 00
	Information Commons: Wireless Access Points	\$0		\$3,600	20		
	Information Commons: Speaker System w. amplification Information Commons: Audience Response System	\$0 \$0		\$6,000 \$6 240	1	\$6,000.00 \$6,240.00	
	Library Computer Centers: Laptop storage units (large)	\$0		\$7 976	8	\$997.00	
	Library Computer Centers: Laptop storage units (small)	\$0		\$1 050	3	\$350.00	
New York Public Library (NYPL)	Routers	\$14,000	\$3,500	\$17 500	5		\$17 500 00
	Switches Camcorder	\$26 600 \$300	\$15 200 \$0	\$41 800 \$300	11	\$3 800.00 \$300.00	
	Mini DVD player	\$200	\$0	\$200	1	\$200.00	\$200 00
	Mini DVD + RW	\$200	\$0	\$200	10	\$20.00	\$200 00
	Logitech Headphones	\$775 \$625	\$0 \$0	\$775	25		
	Webcams	\$620	\$0	\$625 \$3,400	25	\$25.00 \$850.00	
Queens Borough Public Library (QBPL)	Cisco Wireless Access Points: Wireless Network for Laptops	\$3,400	\$0	φ0,100		\$000.00	φο, 100 00
	HP Printers 3005dn	\$3 596		\$3 596	4		\$3 596 00
	Dell Desktops for Staff (2 for each site and 2 for the website designer)	\$19 080 \$9 000		\$19 080	10	\$1 908.00 \$1 500.00	
	Laptop Carts holding 16 laptops each Projector Screen and Cart	\$9 000		\$9 000 \$7 800	4	\$1 950.00	
	Desktop for each Projector/Cart	\$7,600	\$0	\$7,600	4	\$1,900.00	\$7,600 00
	Audio/Speakers: Speakers for Mic and Training	\$2,000		\$2,000	4	\$500.00	
Department for the Aging (DFTA)	Wireless Router: Sonicwall 3G at all sites	\$0	\$25,000	\$25,000 \$20,400	25	\$1,000.00 \$850.00	
	Dell Inspiron 560 Desktop: Instructors' Workstations for labs: Core 2 Quad,			φ20,400	24	ψ050.00	φ20,400.00
	Windows 7 640GB 4GB DDR3 22"HD Widescreen \$100 software allowance	\$0	\$20 400				
Department of Parks & Recreation	Preadband aquinment and wiring ungrad	6400.000		\$130,000			\$0 00
(PARKS) New York City Housing Authority	Broadband equipment and wiring upgrades Server: HP Proliant DL300	\$130,000	\$0	\$11,700	13	\$900.00	\$11,700 00
(NYCHA)		\$11,700	\$0	ψ11,700	13	ψ300.00	ψ11,700 00
	Router: iBOSS (Web content filter) w/ 1 year subscription	\$4,680	\$0	\$4,680	13		
	Switch: 24 Port Rack Mountable Switch	\$1,950		\$1,950	13		
	Network Cabling: Run Cables install jacks etc. Installation of the Network: Installing and Configuring all Hardware, software	\$45 500	\$0	\$45 500 \$39,000	13	\$3 500.00 \$3,000.00	
	including electrical	\$39 000	\$0	ψ39,000	13	<i>\$</i> 3,000.00	<i>\u03,000 00</i>
	Network Cabinet For Server	\$20 800	\$0	\$20 800	13		
	Software Licenses: Microsoft Office 2007	\$27 664	\$0	\$27 664	91	\$00.00	
	Software Licenses: Norton Internet Security Surge Protectors	\$12,720		<u>\$12,720</u> \$750	212	\$60.00	\$12,720 00 \$750 00
	Ink Cartridges	\$8 544	\$0	\$8 544	267	\$32.00	\$8 544 00
	Furniture: Printer Cabinet	\$3 497		\$3 497	13		
User Equipment	Furniture: File Cabinet	\$7 137	\$0	\$7 137	13	\$549.00	\$7 137 00
Brooklyn Public Library (BPL)	Information Commons: PC Desktops	\$0	\$34,680	\$34,680	34	\$1,020.00	\$34,680 00
, , , , , , , , , , , , , , , , , , , ,	Information Commons: MacBook Pro w. warranty	\$0		\$62 400	40	\$1 560.00	\$62 400 00
	Information Commons: "Lo-Jack" Security	\$0		\$4,800	40		
	Information Commons: Book Scan Station (scanner to USB) Information Commons: iPad Tablets	\$0 \$0		\$7,200 \$14 400	1 20		
L	Information OUTITIONS. IF au Tablets	<u>۵</u> ۵	a 14 400	ə 14 400	20		φ14 400 00

			AA A A	* * * *			
	Information Commons: PowerMat or Wildcharger (mobile device chargers) Information Commons: 30 Mic Listen Conference System (Training Room)	\$0 \$0	\$2,640 \$25 092	\$2,640 \$25 092	22 30		\$2,640 00 \$25 092 00
	Information Commons: ULX- Series Wireless Receiver & Mics (Training Room)	\$0	\$1 968	\$1 968	30	\$984.00	\$1 968 00
	Information Commons: Compact Mixer & Amplifier (Training Room)	\$0	\$660	\$660	1	\$660.00	\$660.00
	Information Commons: Adobe CS4 Design Premium (photoshop, illustrator,	**		\$53,280	74	\$720.00	\$53,280 00
	software pkg.)	\$0	\$53,280				
	Information Commons: Microsoft Office for PC - license & media	\$0	\$3,060	\$3,060	34		\$3,060 00
	Information Commons: Protools LE Software & hardware interface	\$0	\$19 200	\$19 200	40		\$19 200 00
	Information Commons: Microsoft Office for Mac - License & Media	\$0	\$17 376	\$17 376	40		\$17 376 00
	Information Commons: Panasonic PT DW6300ULS WXGA Digital Projectors	\$0	\$21 600	\$21 600	3	\$7 200.00	\$21 600 00
	Information Commons: Smart 685ix / 85" diagonal (SMART board interactive whiteboard)	\$0	\$28 800	\$28,800	4	\$7,200.00	\$28,800 00
	Information Commons: Flatscreen TV - Samsung SyncMaster 520DXn 52:	\$0	\$13.920	\$13.920	4	\$3,480.00	\$13.920 00
	Information Commons: 9xLCD Video Wall	\$0	\$48.000	\$48,000	4	\$48,000.00	\$48,000 00
	Information Commons: Samsung Syncmaster 700DXn 70" widescreeen LCD	ψυ	φ+0,000	\$76,800	2		\$76,800 00
	display	\$57 807	\$18 993	.		+,	
	Information Commons: Content Management Serve - for Samsung Displays	\$0	\$9 600	\$9 600	2	\$4 800.00	\$9 600 00
	Library Computer Centers: Software package for job search training: SIGI3			\$1,600	8	\$200.00	\$1,600 00
	(subscription/branch/year)	\$0	\$1,600				
	Library Computer Centers: Software package for job search training:			\$11,200	8,000	\$1.40	\$11,200 00
	ResumeMaker Licensing for 8,000 unique users @ .70 per user/year (Unit/Quarter						
	costs adjusted accordingly)	\$0	\$11 200	AAF 655		ł	A C C
	Library Computer Centers: Annual Maintenance (2 years) Library Computer Centers: Dell Latitude E6400 Laptop Computers	\$0 \$0	\$95 000 \$74 772	\$95 000 \$74 772	93	\$804.00	\$0 00 \$74 772 00
	Library Computer Centers: Dell Latitude E6400 Laptop Computers Library Computer Centers: CompuTrace (3 year license)	\$0	\$74772	\$74 772	93		\$74 772 00
	Library Computer Centers: Computrace (3 year license)	\$0	\$3,800	\$3,800	95		\$3,800 00
	Library Computer Centers. Thisning Software (Nethaliny)	\$ 0	φ3,800	\$196,704	95		\$196,704.00
Queens Borough Public Library (QBPL)	Dell Laptops: 2 Locations of 16 Laptops and 2 Locations with 32 Laptops	\$196,704	\$0	<i>q</i> .00,704		¢2,0 /0.00	<i></i>
	HP Printers 3005dn: 1 Printer for each set of 16 Laptops	\$5,394	\$0	\$5,394	6	\$899.00	\$5,394 00
	Dell Desktops: Replace existing older Desktops for the Library customer area	\$352,980	\$0		185		\$352,980 00
	HP Printers 3005 dn: Replace older Printers for the Library customer area	\$41 354	\$0	\$41 354	46	\$899.00	\$41 354 00
Department for the Aging (DFTA)	Dell Inspiron 560 Desktop	\$0	\$255,000	\$255,000	300	\$850.00	\$255,000 00
	Chairs for PC workstations at 24 Centers	\$0	\$24 960	\$24 960	312		\$24 960 00
	Tables for PC workstations at 24 Centers	\$6 305	\$1 495	\$7 800	156		\$7 800 00
	Peripherals: LG HD Plasma TV 720P: \$550	\$0	\$13 750	\$13 750	25		\$13 750 00
	Peripherals: Logitech pro 2 Webcam: \$90			\$2,250	25	\$90.00	\$2,250 00
	Desigh apples LID Color Lange let Allia Ones \$200	\$0	\$2,250	¢7 гоо	05	£200.00	¢7 500 00
	Peripherals: HP Color LaserJet Al-in-One: \$300 LCD Monitor for Center videoconference space: Sharp PN-E471 47 inch	\$7,500 \$6,300	\$0 \$0		25	\$300.00 \$2,100.00	\$7,500 00 \$6,300 00
	Laptop for Center videoconference space: Dell Inspiron 17	\$800	\$0		1	\$800.00	\$800 00
	Bogen Ceiling Speakers for Center videoconference space: Model HFCS1	\$702	\$0		6		\$702.00
	Video camera for Center video conference space: Sony EVID100	\$1 200	\$0		1	\$1 200.00	\$1 200 00
	Microphones for Center videoconference space: Pyle PDW M4400	\$560	\$0		4	\$140.00	\$560 00
	Exploration Center Furniture: Tables/chairs for 27 workstations, 100 stacking			\$8,000	1	\$8,000.00	\$8,000 00
	chairs, addl tables, seating	\$8,000	\$0				
Department of Parks & Recreation				\$247,499	208	\$1,189.90	\$247,499 00
(PARKS)	Computers, hardware, software, security	\$0	\$247,499				
	Video/film workforce development equipment	\$0	\$73,612	\$73,612	11		\$73,612.00
New York City Housing Authority	Workstations with Monitors: DELL Optiplex 760 17" Flat Panel Monitor Core 2 Duo	±		\$81,900	91	\$900.00	\$81,900 00
(NYCHA)		\$81,900	\$0				
s · /	processors, 4 GB memory			±			
	Printer/Scanner: HP CLJ 2840 (Black/White)	\$18,200	\$0		13		
	Printer/Scanner: HP CLJ 2840 (Black/White) Printer: HP D7560 (color)	\$18,200 \$3,250	\$0 \$0	\$3,250	13	\$250.00	\$3,250 00
· · · · · · · · · · · · · · · · · · ·	Printer/Scanner: HP CLJ 2840 (Black/White) Printer: HP D7560 (color) Furniture: Computer Stations	\$18,200 \$3,250 \$19 929	\$0 \$0 \$0	\$3,250 \$19 929	13 91	\$250.00 \$219.00	\$3,250 00 \$19 929 00
	Printer/Scanner: HP CLJ 2840 (Black/White) Printer: HP D7560 (color)	\$18,200 \$3,250	\$0 \$0	\$3,250 \$19 929	13	\$250.00 \$219.00	\$3,250 00 \$19 929 00
	Printer/Scanner: HP CLJ 2840 (Black/White) Printer: HP D7560 (color) Furniture: Computer Stations	\$18,200 \$3,250 \$19 929	\$0 \$0 \$0	\$3,250 \$19 929	13 91	\$250.00 \$219.00	\$3,250 00 \$19 929 00
	Printer/Scanner: HP CLJ 2840 (Black/White) Printer: HP D7560 (color) Furniture: Computer Stations	\$18,200 \$3,250 \$19 929	\$0 \$0 \$0	\$3,250 \$19 929	13 91	\$250.00 \$219.00	\$18,200 00 \$3,250 00 \$19 929 00 \$40 068 00
	Printer/Scanner: HP CLJ 2840 (Black/White) Printer: HP D7560 (color) Furniture: Computer Stations	\$18,200 \$3,250 \$19 929	\$0 \$0 \$0	\$3,250 \$19 929	13 91	\$250.00 \$219.00	\$3,250 00 \$19 929 00
	Printer/Scanner: HP CLJ 2840 (Black/White) Printer: HP D7560 (color) Furniture: Computer Stations	\$18,200 \$3,250 \$19 929	\$0 \$0 \$0	\$3,250 \$19 929	13 91	\$250.00 \$219.00	\$3,250 00 \$19 929 00
h. Other (e. Supplies) - List costs	Printer/Scanner: HP CLJ 2840 (Black/White) Printer: HP D7560 (color) Furniture: Computer Stations	\$18,200 \$3,250 \$19 929	\$0 \$0 \$0 \$0	\$3,250 \$19 929	13 91 212	\$250.00 \$219.00 \$189.00	\$3,250 00 \$19 929 00
h. Other (e. Supplies) - List costs associated with materials/printing,	Printer/Scanner: HP CLJ 2840 (Black/White) Printer: HP D7560 (color) Furniture: Computer Stations Furniture: Chairs	\$18.200 \$3.250 \$19.929 \$40.068	\$0 \$0 \$0 \$0 \$0 \$0	\$3,250 \$19 929 \$40 068	13 91 212 #Units (If	\$250.00 \$219.00 \$189.00 Unit Cost (If	\$3,250 00 \$19 929 00 \$40 068 00
h. Other (e. Supplies) - List costs associated with materials/printing, curriculum, translations, and other supplies	Printer/Scanner: HP CLJ 2840 (Black/White) Printer: HP D7560 (color) Furniture: Computer Stations Furniture: Chairs Description	\$18.200 \$3.250 \$19 929 \$40 068 Federal Support	\$0 \$0 \$0 \$0 \$0 \$0 \$0 \$0 \$0 \$0 \$0 \$0 \$0 \$	\$3,250 \$19 929 \$40 068	13 91 212 #Units (If Applicable)	\$250.00 \$219.00 \$189.00 Unit Cost (If Applicable)	\$3,250 00 \$19 929 00 \$40 068 00 Total
h. Other (e. Supplies) - List costs associated with materials/printing,	Printer/Scanner: HP CLJ 2840 (Black/White) Printer: HP D7560 (color) Furniture: Computer Stations Furniture: Chairs Description Library Computer Centers: Security tape (Tattletape)	\$18.200 \$3.250 \$19 929 \$40 068 Federal Support \$18	\$0 \$0 \$0 Matching Support \$0	\$3,250 \$19 929 \$40 068 Total	13 91 212 #Units (If Applicable) 95	\$250.00 \$219.00 \$189.00 Unit Cost (If Applicable) \$0.19	\$3,250 00 \$19 929 00 \$40 068 00 Total \$18 00
h. Other (e. Supplies) - List costs associated with materials/printing, curriculum, translations, and other supplies	Printer/Scanner: HP CLJ 2840 (Black/White) Printer: HP D7560 (color) Furniture: Computer Stations Furniture: Chairs	\$18.200 \$3.250 \$19 929 \$40 068 Federal Support	\$0 \$0 \$0 \$0 \$0 \$0 \$0 \$0 \$0 \$0 \$0 \$0 \$0 \$	\$3,250 \$19 929 \$40 068 Total \$18 \$9 500	#Units (If Applicable) 95 95	\$250.00 \$219.00 \$189.00 Unit Cost (If Applicable) \$0.19 \$100.00	\$3,250 00 \$19 929 00 \$40 068 00 Total \$18 00 \$9 500 00
h. Other (e. Supplies) - List costs associated with materials/printing, curriculum, translations, and other supplies	Printer/Scanner: HP CLJ 2840 (Black/White) Printer: HP D7560 (color) Furniture: Computer Stations Furniture: Chairs Description Library Computer Centers: Security tape (Tattletape)	\$18.200 \$3.250 \$19 929 \$40 068 Federal Support \$18	\$0 \$0 \$0 Matching Support \$0	\$3,250 \$19 929 \$40 068 Total	13 91 212 #Units (If Applicable) 95	\$250.00 \$219.00 \$189.00 Unit Cost (If Applicable) \$0.19 \$100.00	\$3,250 00 \$19 929 00 \$40 068 00 Total \$18 00 \$9 500 00
h. Other (e. Supplies) - List costs associated with materials/printing, curriculum, translations, and other supplies Brooklyn Public Library (BPL)	Printer/Scanner: HP CLJ 2840 (Black/White) Printer: HP D7560 (color) Furniture: Computer Stations Furniture: Chairs	\$18.200 \$3.250 \$19 929 \$40 068 Federal Support \$18 \$9 500	\$0 \$0 \$0 \$0 \$0 \$0 \$0 \$0 \$0 \$0 \$0	\$3,250 \$19 929 \$40 068 Total \$18 \$9 500	#Units (If Applicable) 95 95	\$250.00 \$219.00 \$189.00 Unit Cost (If Applicable) \$0.19 \$100.00	\$3,250 00 \$19 929 00 \$40 068 00 Total \$18 00 \$9 500 00
h. Other (e. Supplies) - List costs associated with materials/printing, curriculum, translations, and other supplies	Printer/Scanner: HP CLJ 2840 (Black/White) Printer: HP D7560 (color) Furniture: Computer Stations Furniture: Chairs	\$18,200 \$3,250 \$19 929 \$40 068 Federal Support \$18 \$9 500 \$1,875	\$0 \$0 \$0 \$0 \$0 \$0 \$0 \$0 \$0 \$0 \$0 \$0 \$0 \$	\$3,250 \$19 929 \$40 068 Total \$18 \$9 500 \$1,875	#Units (If Applicable) 95 15	\$250.00 \$219.00 \$189.00 Unit Cost (If Applicable) \$0.19 \$100.00 \$125.00	\$3,250 00 \$19 929 00 \$40 068 00 Total Total \$18 00 \$9 500 00 \$1,875 00
h. Other (e. Supplies) - List costs associated with materials/printing, curriculum, translations, and other supplies Brooklyn Public Library (BPL)	Printer/Scanner: HP CLJ 2840 (Black/White) Printer: HP D7560 (color) Furniture: Computer Stations Furniture: Chairs Description Library Computer Centers: Security tape (Tattletape) Library Computer Centers: Barcode etching Diagnostic Resources - ex. Learning Style Inventory Diagnostic Resources - ex. MBT1	\$18.200 \$3.250 \$19 929 \$40 068 Federal Support \$18 \$9 500	\$0 \$0 \$0 \$0 \$0 \$0 \$0 \$0 \$0 \$0 \$0	\$3,250 \$19 929 \$40 068 Total \$18 \$9 500 \$1,875 \$2,500	#Units (If Applicable) 95 95	\$250.00 \$219.00 \$189.00 Unit Cost (If Applicable) \$0.19 \$100.00 \$125.00	\$3,250 00 \$19 929 00 \$40 068 00 Total \$18 00 \$9 500 00 \$1,875 00 \$2,500 00
h. Other (e. Supplies) - List costs associated with materials/printing, curriculum, translations, and other supplies Brooklyn Public Library (BPL)	Printer/Scanner: HP CLJ 2840 (Black/White) Printer: HP D7560 (color) Furniture: Computer Stations Furniture: Chairs Description Library Computer Centers: Security tape (Tattletape) Library Computer Centers: Barcode etching Diagnostic Resources - ex. Learning Style Inventory Diagnostic Resources - ex. MBTI Speakers books and/or Dooks and/or QuickGuides about specific	\$18.200 \$3.250 \$19 929 \$40 068 Federal Support \$18 \$9 500 \$1.875 \$2.500	\$0 \$0 \$0 \$0 \$0 \$0 \$0 \$0 \$0 \$0 \$0 \$0 \$0 \$	\$3,250 \$19 929 \$40 068 Total \$18 \$9 500 \$1,875	#Units (If Applicable) 95 15	\$250.00 \$219.00 \$189.00 Unit Cost (If Applicable) \$0.19 \$100.00 \$125.00	\$3,250 00 \$19 929 00 \$40 068 00
h. Other (e. Supplies) - List costs associated with materials/printing, curriculum, translations, and other supplies Brooklyn Public Library (BPL)	Printer/Scanner: HP CLJ 2840 (Black/White) Printer: HP D7560 (color) Furniture: Computer Stations Furniture: Chairs Description Library Computer Centers: Security tape (Tattletape) Library Computer Centers: Barcode etching Diagnostic Resources - ex. Learning Style Inventory Diagnostic Resources - ex. MBT1	\$18,200 \$3,250 \$19 929 \$40 068 Federal Support \$18 \$9 500 \$1,875	\$0 \$0 \$0 \$0 \$0 \$0 \$0 \$0 \$0 \$0 \$0 \$0 \$0 \$	\$3,250 \$19 929 \$40 068 Total \$18 \$9 500 \$1,875 \$2,500	#Units (If Applicable) 95 15	\$250.00 \$219.00 \$189.00 Unit Cost (If Applicable) \$0.19 \$100.00 \$125.00	\$3,250 00 \$19 929 00 \$40 068 00 Total \$18 00 \$9 500 00 \$1,875 00 \$2,500 00

		1		1		1	1
	Sony Reader	\$200	\$0	\$200	1	\$200.00	\$200 00
	Nook	\$259	\$0	\$259	1	\$259.00	\$259.00
	iPad	\$499	\$0		1	\$499.00	\$499.00
	General Office Supplies (paper, certificates, flip charts, markers, dividers, dry			\$1,100			\$0.00
	erase boards, dry erase markers/erasers, binders, etc)	\$1,100	\$0				
Queens Borough Public Library (QBPL)	Pamphlets/Flyers: Printed materials on Job Information Resources, Web Information	\$50,000	\$22,000	\$72,000	6,000	\$12.00	\$72,000 00
Queens Dorough Fublic Library (QDF L)	mornation	450,000	ψ22,000	\$320,000	800	\$400.00	\$320,000 00
	Training Materials: Curriculum, translations, brochures offered on training courses	\$320,000	\$0	<i>Q</i> DDDDDDDDDDDDD	000	¢100100	<i>Q020,000</i> 00
	Workforce Development: Materials provided for summer employment, after-school			\$320,000	800	\$400.00	\$320,000 00
	employment new immigrants links with Dept. of Labor and Workforce1	\$320 000	\$0				<u>.</u>
	Books and Multi-Media: Technology, Career Development and Reference Books and DVDs (multiple copies across all library locations)	\$0	\$300 000	\$300,000	10,000	\$30.00	\$300,000 00
Department for the Aging (DFTA)	Printing: 3500 OATS manuals @9/piece	\$31,500	\$300 000	\$31 500	3 500	\$9.00	\$31 500 00
	Program Supplies: Toner/Paper/Markers/Easels/refreshments (700/yr/site)	\$35 000			25		\$35 000 00
Department of Parks & Recreation				\$18,000			\$0.0
(PARKS)	Brochure and poster	\$18 000					
	Event Banner	\$1 500	\$0		6	\$250.00	\$1 500 00
New York City Housing Authority (NYCHA)	Duet Covere	¢0.100	\$0	\$3,180	212	\$15.00	\$3,180 00
	Dust Covers 200 Program booklets per location	\$3,180	\$0	\$26 000	2 600	\$10.00	\$26 000 00
	Paper- 8 000 reams	\$80 015			16 003	\$10.00	\$80 015 00
		<u> </u>	φ0	<u> </u>		\$3.00	<u>+30 010 00</u>
h. Other (f. Contractual) - List contractors							
with purpose of contract, hourly rate or total fixed rate.	Contractor	Fodoral Summert	Matching	Total	#Hours (If Applicable)	Hourly Rate (If Applicable)	Total
Brooklyn Public Library (BPL)	Contractor Library Computer Centers: Training sessions (Workshop Providers)	Federal Support \$94,500	Support \$0		Applicable)	Applicable)	\$0 00
Brooklynn ubno Eisrary (Br E)	Library Computer Centers: Architectural / Engineering Consultant Services	\$62 500					\$0.00
-	Library Computer Centers: Incremental recurring costs of 1.5 OC-3 Service Fees	\$02 000		\$158,400			\$0.00
		\$158 400	\$0				
	Advertising - Creative Fees and Production for Marketing Campaign (flat fee -	0 40.000		\$12,000			\$0.00
New York Public Library (NYPL)	costs were based on past engagements and/or proposals) Outside consultants for staff training (costs were based on past engagements	\$12,000	\$0	\$90,000			\$0.00
	and/or proposals)	\$90 000	\$0				φ0 00
-	NY Wired (online employment testing-\$200 per license/600 licenses	\$00 000		\$120,000			\$0 00
Queens Borough Public Library (QBPL)		\$120,000	\$0				
	OATS Training Consultants: OATS Field Trainers (150 20-session courses			\$300,000			\$0.00
Department for the Aging (DFTA)	@2000/course)	\$0	\$300,000		2570	¢25.00	\$404.050.00
	OATS Program Consultants: Content trainers for Explo Ctr (Health, Social Networking, Online Research, etc.)	\$0	\$124.950	\$124,950	3570	\$35.00	\$124,950 00
-	OATS Technology Consultant: Support for field team at partner sites, networking,	ΨŪ	ψ12 4 ,330	\$35,000	1000	\$35.00	\$35,000 00
	troubleshooting	\$C	\$35 000	+,			
	Marketing/Design Consultant: Development of Marketing materials and campaign			\$15,000	240	\$62.50	\$15,000 00
New York City Henrine Authority		\$0	\$15 000	0 10,110		\$110.00	.
New York City Housing Authority (NYCHA)	Eastern Standard consultants (Broadband Cable installation and Server and cabinet Installation) (Assume 96 hours at a rate of \$140 per hour)	\$13,440		\$13,440	96	\$140.00	\$13,440 00
(NTCHA)	Cabinet Installation) (Assume so hours at a rate of \$140 per hour)	\$13,440					
h. Other (g. Construction) - If applicable,			Matching				
list construction costs	Description	Federal Support	Support	Total	N/A	N/A	N/A
Brooklyn Public Library (BPL)	Information Commons: Asbestos Abatement	\$0					
	Architectural & Structural	\$0	\$402,233	\$402,233			
	Information Commons: Mechanical Information Commons: Plumbing & Fire Protection	\$0 \$0	\$551 163 \$7 311	\$551 163 \$7 311	-		ł
	Information Commons: Electrical	\$0					1
	Information Commons: General Contingencies Overhead & Profit	\$C	\$306 381	\$306 381			
	Information Commons: Design Contingency	\$0		\$292,507			
	Information Commons: Phasing & Protection Information Commons: Construction Contingency @ 10%	\$0 \$0		\$175,504 \$193 055			
	Information Commons: Construction Contingency @ 10% Information Commons: Furniture & Equipment @\$30/gsf	\$0		\$193 055 \$175 020			
	Information Commons: Architectural/Engineering Fees @ 12%	\$0		\$275 835		1	
	Information Commons: Construction Management Fees @ 15%	\$0	\$263 257	\$263 257			
	Library Computer Centers: Small Branches	\$75,000					
	Library Computer Centers: Medium Branches	\$100,000					
New York Public Library (NYPL)	Library Computer Centers: Large Branches NYPL Telecom Construction	\$125 000 \$40,000	\$0 \$40,000	\$125 000 \$80,000			
······································		÷.0,000	¢.3,000	\$20,000			
Queens Borough Public Library (QBPL)	Central Library Renovation: Interior Signage costs	\$0	\$20,000	<i>1</i> _1,500			
		1 .	*				
	Central Library Renovation: Furniture costs Central Library Renovation: Electrical costs	\$0 \$0		\$250,000 \$125.000			

	Central Library Renovation: Asbestos Abatement costs	\$0	\$50,000	\$50,000	1	r	
	Central Library Renovation: Asbestos Abatement Costs	\$0 \$0	\$15 000	\$15 000			
	Central Library Renovation: Mechanical costs	\$0	\$40 000	\$40 000			
	Central Library Renovation: Audio/Visual Equipment costs	\$0	\$50 000	\$50 000			
	Central Library Renovation: Flooring costs	\$0	\$50 000	\$50 000			
	Central Library Renovation: Construction Management costs	\$0	\$100,000	\$100,000			
	Arvene Renovation: Interior Signage costs	\$0	\$10,000	\$10,000			
	Arvene Renovation: Furniture costs	\$0	\$100 000	\$100 000			
	Arvene Renovation: Electrical costs Arvene Renovation: Mechanical costs	\$0 \$0	\$100 000 \$100 000	\$100 000 \$100 000			
	Arvene Renovation: General Construction costs	\$0 \$0	\$165 000	\$165 000			
	Arvene Renovation: Contingency costs	\$0 \$0	\$25 000	\$25 000			
	Arvene Renovation: Construction Management costs	\$0	\$100,000	\$100,000			
	Build-Out of Exploration Center: Renovation and demising of 5300 sf space at			\$318,000			
Department for the Aging (DFTA)	\$60/sf	\$318,000	\$0				
h. Other (h. Other) - List costs associated							
with grant subrecipients as well as other							
costs not listed above such as rent,							
technology (website hosting, internet							
connection), advertising (TV, radio, online),							
etc.	Information Commons: Print Campaign Materials (informational brochure - 100,000			\$ 50,000			
Brooklyn Public Library (BPL)	copies, flyers, handouts, etc.)	\$50,000	\$0	\$50,000			
	Information Commons: Advertising Campaign (Local Bklyn papers & dailies (\$1500	ψ00,000	φU	\$20,000			
1	to \$2500 ea.)	\$20 000	\$0	Ψ20,000			
	Information Commons: Local Radio Spots approx. 30 (30 second., 10 second. & 5	+=+ ++++		\$15,000			
	second)	\$15 000	\$0				
	Information Commons: Online video campaign including production of 5-7 min.			\$40,000			
	video; placement	\$40,000	\$0				
	Information Commons: Creative Concepts/ Design	\$25 000	\$0	\$25 000			
	Information Commons: Public Opening - Program Launch	\$5 000	\$0	\$5 000			
	Library Computer Centers: Advertising & Printing Library Computer Centers: Outdoor Advertising	\$15 000 \$30 000	\$0 \$0	\$15 000 \$30 000			
	Library Computer Centers: Radio Advertising	\$30,000	\$0	\$15,000			
	Library Computer Centers: Print Advertising & Print Materials	\$20,000	\$0	\$20,000			
	Library Computer Centers: Stipends for 16 volunteers (\$500 per teen)	\$16 000	\$0	\$16 000			
	Recurring costs of 10MBPS Ethernet Links (Annual cost of the service). 10Mbs			\$268,800	16	\$16,800.00	\$268,800 00
	Ethernet circuits connect each location to central communications hub, where						
New York Public Library (NYPL)	NYPL's system-wide Internet connection is made. (\$268,800 / year)	\$163,200	\$105,600				
	Verizon-Fiber Installation and Construction	\$903 650	\$707 847	\$1 611 497			\$0 00
	Advertising - Media Buys for print campaign for 2 year period (METRO NY, Daily	\$127,887	\$122,113	\$250,000			\$0 00
	News) Advertising - Media Buys for radio campaign for 2 year period (Anticipated 5	\$127,887	\$122,113	\$240,000			\$0 00
	campaigns)	\$240 000		φ240,000			φ0 00
	Marketing - related printed materials to enhance advertising campaign	\$0	\$100 000	\$100 000			\$0 00
		**		\$200,000			\$0 00
Queens Borough Public Library (QBPL)	Advertising: Borough-Wide Newspaper/Print Advertising (Queens)	\$0	\$200,000				
	Advertising: Local Newspaper/Print Advertising: across all four library sites			\$60,000	4	\$15,000.00	\$60,000 00
	targeting specific areas within Queens	\$0	\$60 000				
	Advertising: Radio Advertising (NYC)	\$0	\$30 000	\$30 000			\$0 00
	Advertising: Television Advertising (NYC)	\$0 \$0	\$30 000 \$30,000	\$30 000			\$0 00 \$0 00
	Advertising: Online Advertising (NYC) Fiber Costs: Add Fiber line to Arvene	\$0 \$42,900	\$30,000	\$30,000 \$42,900	1	\$42,900.00	\$0.00
	Fiber Costs: Increase bandwidth to Far Rockaway	\$42,900	\$0 \$0	\$11 000	1	\$11 000.00	\$11 000 00
	Fiber Costs: Increase bandwidth to LI City	\$11 000	\$0	\$11 000	1	\$11 000.00	\$11 000 00
	Site Acquisition for the Exploration Center: Commercial Condo, 5300 sf @\$475 per			\$2,517,500	1		\$0 00
Department for the Aging (DFTA)	sf	\$2,517,500	\$0				
	Common charges for Exploration Center (facilities space)	\$52 500	\$0	\$52 500	21	\$2 500.00	\$52 500 00
	Web Hosting at Exploration Center: Verizon T1	\$24 000	\$0	\$24 000	24	\$1 000.00	\$24 000 00
	Web Hosting at Partner Sites: FIOS 25Mbps	\$72 000	\$0	\$72 000	576 6000	\$125.00	\$72 000 00
1	Advertising - Direct Mail: Targeted mailings to nonprofits and senior svcs agencies, citywide (NYC)	\$4,500	\$0	\$4,500	6000	\$0.75	\$4,500 00
	Advertising - Newspaper Ads: Citywide advertisements announcing classes and	9 4 ,000	4 0	\$12,000			\$0 00
1	events (NYC)	\$12 000	\$0	ψ12,000			ψ0 00
	Advertising - Radio: Citywide radio announcements (NYC)	\$3 500	\$0	\$3 500			\$0 00
Department of Parks & Recreation				\$3,020	10	\$302.00	\$3,020 00
(PARKS)	Operating cost for annual broadband service	\$3,020	\$0				
New York City Housing Authority		A 10 0		\$16,000	1,600	\$10.00	\$16,000 00
(NYCHA)	Advertising: Program flyer advertisements (NYC)	\$16,000	\$0				

Advertising: Print ads in local papers (NYC)	\$23,200	\$0	\$23,200	58	\$400.00	\$23,200 00
Staff Development	\$25 600	\$0	\$25 600	64	\$400.00	\$25 600 00
Internet Service: Broadband Access 1 year per location	\$13 440	\$0	\$13 440	192	\$70.00	\$13 440 00
			\$0			
Subtotal	\$14,745,564	\$9,731,861	\$24,477,425			

i. Total Direct Charges (sum of a-h)	\$14,999,004	\$9,731,861	\$24,730,865
j. Indirect Charges	\$0		\$0
Total Eligible Project Costs	\$14,999,004	\$9,731,861	\$24,730,865
Match Percentage	39.4%		

Exp

Explanation of Indirect Charges	

Additional Budget Notes

Complete the Public Computer Center Details worksheet attached to this application. to accommodate all of the Public Computer Centers that will benefit from this project given a type from the specified list. A Community Anchor Institution is considered a n institution if it is a post-secondary educational institution with enrollment of minority percent of its total enrollment. Note that the calculated totals in bold will be needed Capacity page of the application.

The data provided via this template will be subjected to automated processing. Apprequired to provide this attachment as an Excel file, and not to convert it to a PDF p copy of their application on an appropriate electronic medium, such as a DVD, CD-R

Add rows as necessary t. All centers should be ninority-serving ' students exceeding 50 to complete the PCC

plicants are therefore rior to submitting a OM, or flash drive.

Title: NYC Connected Communities

Easy Grants ID: 6413

r		I		1	1		
Center Name	Organization	Address Line 1	City	State	Zip	Facility Type	Minority Serving Institution Type
Arvene Community Library	QBPL	312 Beach 54th Street	Queens	New York	11692	Library	N/A
Far Rockaway Community							
Library	QBPL	1637 Central Avenue	Queens	New York	11691	Library	N/A
Long Island City							
Community Library	QBPL	37-44 21st Street	Queens	New York	11101	Library	N/A
Central Library	QBPL	89-11 Merrick Boulevard	Queens	New York	11432	Library	N/A
St. Mary's Recreation		East 145th Street & St. Ann's					
Center	Parks	Avenue	Bronx	New York	10455	Other Government Facility	N/A
Brownsville Recreation		1555 Linden Blvd & Christopher					
Center	Parks	Street	Brooklyn	New York	11212	Other Government Facility	N/A
Hansborough Recreation		35 West 134th Street btw Lenox					
Center	Parks	and 5th Aves	Manhattan	New York	10037	Other Government Facility	N/A
Jackie Robinson Recreation		85 Bradhurst Ave btw West					
Center	Parks	146th & 147th	Manhattan	New York	10030	Other Government Facility	N/A
ARROW Recreation Center	Dealer	25 20 25th Church	0	N	11100		
Commune III /Ends and	Parks	35-30 35th Street	Queens	New York	11103	Other Government Facility	N/A
Cromwell/Faber Recreation Center	Parks	Pier 6 at Murray Hulbert Ave (off	Staten Island	New Verle	10201		NI / A
St. Johns	Parks	Bay and Hannah Street)	Staten Island	New York	10301	Other Government Facility	N/A
50. 101113	Parks	1251 Prospect Place	Brooklyn	New York	11213	Other Government Facility	N/A
Chelsea	Faiks		BIOOKIYII	NEW TOTK	11213		N/A
Chersea	Parks	430 West 25th Street	Manhattan	New York	10010	Other Government Facility	N/A
Al Smith	Turks		Wannactan	New York	10010		
	Parks	80 Catherine Street	Manhattan	New York	10038	Other Government Facility	N/A
Ham Fish							,
	Parks	128 Pitt Street	Manhattan	New York	10002	Other Government Facility	N/A
Al Oerter							
	Parks	131-40 Fowler Avenue	Queens	New York	11355	Other Government Facility	N/A
115th Street	NYPL	203 WEST 115 STREET	Manhattan	New York	10026	Library	N/A
Belmont	NYPL	610 EAST 186 STREET	Bronx	New York	10458	Library	N/A
Castle Hill	NYPL	947 Castle Hill Avenue	Bronx	New York	10473	Library	N/A
George Bruce	NYPL	518 WEST 125 STREET	Manhattan	New York	10027	Library	N/A
Harlem	NYPL	9 WEST 124 STREET	Manhattan	New York	10027	Library	N/A
Huguenot Park	NYPL	830 Huguenot Avenue	Staten Island	New York	10312	Library	N/A
Macomb's Bridge		2650 ADAM CLAYTON POWELL					
	NYPL	JR BOULEVARD	Manhattan	New York	10039	Library	N/A
Morrisania	NYPL	610 EAST 169 STREET	Bronx	New York	10456	Library	N/A
Sedgwick		1701 MARTIN LUTHER KING JR					
	NYPL	BOULEVARD	Bronx	New York	10453	Library	N/A
	A 13 / D 1	21-25 Robin Road	Staten Island	New York		Library Library	N/A N/A
South Beach	NYPL		Charles and a large of				
Stapleton	NYPL	132 CANAL STREET	Staten Island	New York	10304	,	
Stapleton Van Cortlandt	NYPL NYPL	132 CANAL STREET 3874 Sedgwick Avenue	Bronx	New York	10463	Library	N/A
Stapleton Van Cortlandt West Farms	NYPL NYPL NYPL	132 CANAL STREET 3874 Sedgwick Avenue 2085 HONEYWELL AVENUE	Bronx Bronx	New York New York	10463 10460	Library Library	N/A N/A
Stapleton Van Cortlandt West Farms West New Brighton	NYPL NYPL NYPL NYPL	132 CANAL STREET 3874 Sedgwick Avenue 2085 HONEYWELL AVENUE 976 CASTLETON AVENUE	Bronx Bronx Staten Island	New York New York New York	10463 10460 10310	Library Library Library	N/A N/A N/A
Stapleton	NYPL NYPL NYPL	132 CANAL STREET 3874 Sedgwick Avenue 2085 HONEYWELL AVENUE	Bronx Bronx	New York New York	10463 10460 10310	Library Library	N/A N/A
Stapleton	NYPL	132 CANAL STREET				,	
Stapleton Van Cortlandt West Farms West New Brighton Woodlawn	NYPL NYPL NYPL NYPL NYPL	132 CANAL STREET 3874 Sedgwick Avenue 2085 HONEYWELL AVENUE 976 CASTLETON AVENUE 4355 Katonah Avenue	Bronx Bronx Staten Island Bronx	New York New York New York New York	10463 10460 10310 10470	Library Library Library Library	N/A N/A N/A N/A

							Broadband		rs Open to the		rs Open to the		ber of Persons	
I			Broadband W	orkstations			Speed (MBps)	Pu		Pu	blic	Ser	ved	Weekend Number
Center Name	Estimated # of Total Persons in facility's Service Area	Number of Broadband Stations Available (CURRENT)	Number of Broadband Stations to be Replaced (PROPOSED)	Number of Broadband Stations to be Added (PROPOSED)	Number of Broadband Workstations Available (PROPOSED)	Facility Broadband Connection Speed (CURRENT MBps)	Facility Broadband Connection Speed (PROPOSED MBps)	Average Hours Open to Public Per 120-hour Business Week (CURRENT)	Average Hours Open to Public Per 120-hour Business Week (PROPOSED)	Average Hours Open to Public Per 48-hour Weekend (CURRENT)	Average Hours Open to Public Per 48-hour Weekend (PROPOSED)	Proposed # persons served per 120-hour business week (CURRENT)	Proposed # persons served per 120-hour business week (PROPOSED)	Proposed # persons served per 48-hour weekend (CURRENT)
Arvene Community Library	18,870.0	19.0	11.0	16.0	35.0	1.5	10.0	35.0	35 0	-	7 5	665.0	1,225.0	-
Far Rockaway Community														
Library	51,132.0	76.0	59.0	32.0	108.0	10.0	100.0	35.0	35 0	7.5	27.0	2,660.0	3,780.0	570.0
Long Island City	35,455.0	37.0	31.0	16.0	53.0	10.0	100.0	35.0	60 0	7.5	17.5	1,295.0	3,180.0	277.5
Community Library Central Library	52,879.0	84.0	84.0	32.0	116.0	10.0	100.0	55.0	55 0	13.5	17.5	4,620.0	6,380.0	1,134.0
St. Mary's Recreation	52,675.0	04.0	04.0	52.0	110.0	100.0	100:0	55.0	550	15.5	15.5	4,020.0	0,580.0	1,154.0
Center Brownsville Recreation	82,159.0	18.0	18.0	2 0	20.0	0.8	10.0	40.0	72 0	-	8 0	720.0	1,440.0	-
Center	85,343.0	16.0	16.0	40	20.0	0.8	10.0	55.0	72 0	8.0	80	880.0	1,440.0	128.0
Hansborough Recreation													,	
Center	107,109 0	15.0	15.0	10	16.0	0.8	10.0	58.0	72 0	8.0	8 0	870.0	1,152.0	120.0
Jackie Robinson Recreation Center	107,109 0	13.0	12.0	2 0	15.0	0.8	10.0	E8 0	72 0	7.0	80	754.0	1,080.0	91 0
ARROW Recreation Center	107,109 0	13.0	13.0	20	15.0	0.8	10.0	58.0	720	7.0	80	754.0	1,080.0	910
	211,220 0	15.0	15.0	-	15.0	0.8	10.0	40.0	72 0	-	8 0	600.0	1,080.0	-
Cromwell/Faber Recreation Center	162,609 0	16.0	16.0	-	16.0	0.8	10.0	40.0	72 0		80	640.0	1,152.0	
St. Johns	162,609.0	10.0	10.0	-	10.0	0.8	10.0	40.0	720	-	80	640.0	1,152.0	-
	96,076.0	36.0	36.0	-	36.0	0.8	10.0	40.0	72 0	-	80	1,440.0	2,592.0	-
Chelsea	87,479.0	16.0	16.0	-	16.0	0.8	10.0	68.0	72 0	7.0	80	1,088.0	1,152.0	112.0
Al Smith	164,407 0	12.0	12.0	-	12.0	0.8	10.0	35.0	72 0	7.0	80	420.0	864.0	84 0
Ham Fish	164,407 0	21.0	21.0	10	22.0	0.8	10.0	40.0	72 0	7.0	80	840.0	1,584.0	147.0
Al Oerter	211,220 0	20.0	20.0	-	20.0	0.8	10.0	43.0	72 0	7.0	80	860.0	1,440.0	140.0
115th Street	36,662.0	29.0	-	-	29.0	6.5	10.0	43.0	43 0	7.0	70	1,662.7	1,662.7	270.7
Belmont	33,061.0	34.0	-	-	34.0	6.5	10.0	47.0	47 0	7.0	70	2,130.7	2,130.7	317.3
Castle Hill	19,067.0	28.0	-	-	28.0	4.5	10.0	43.0	43 0	7.0	70	1,605.3	1,605.3	261.3
George Bruce	38,936.0	22.0	-	-	22.0	4.5	10.0	43.0	43 0	7.0	7 0	1,261.3	1,261.3	205.3
Harlem	9,936.0	49.0	-	-	49.0	10.0	10.0	43.0	43 0	7.0	7 0	2,809.3	2,809.3	457.3
Huguenot Park Macomb's Bridge	66,672.0	16.0	-	-	16.0	1.5	10.0	43.0	43 0	7.0	70	917.3	917.3	149.3
indeoing a phage	12,248.0	14.0	-	-	14.0	1.5	10.0	43.0	43 0	7.0	70	802.7	802.7	130.7
Morrisania	40,390.0	24.0	-	-	24.0	1.5	10.0	43.0	43 0	7.0	7 0	1,376.0	1,376.0	224.0
Sedgwick														
	26,240.0	41.0	-	-	41.0	4.5	10.0	43.0	43 0	7.0	70	2,350.7	2,350.7	382.7
South Beach	11,589.0	26.0	-	-	26.0	1.5	10.0	43.0	43 0	7.0	70	1,490.7	1,490.7	242.7
Stapleton Van Cortlandt	19,894.0 19,913.0	14.0	-	-	14.0 17.0	1.5 1.5	10.0	43.0 47.0	43 0 47 0	7.0	70	802.7 1,065.3	802.7 1,065.3	130.7 158.7
West Farms	35,349.0	61.0	-	-	61.0	6.5	10.0	47.0	47 0	7.0	70	3,497.3	3,497.3	569.3
West New Brighton	24,179.0	22.0	-	-	22.0	1.5	10.0	43.0	43 0	7.0	70	1,261.3	1,261.3	205.3
Woodlawn	7,708.0	14.0	-	-	14.0	4.5	10.0	47.0	47 0	7.0	70	877.3	877.3	130.7
Woodstock	47,654.0	27.0	-	1	27.0	1.5	10.0	43.0	43 0	7.0	7 0	1,548.0	1,548.0	252.0
Inwood	62,575.0	33.0	-	-	33.0	10.0	10.0	43.0	43 0	7.0	70	1,892.0	1,892.0	308.0

	of Persons Served
Center Name	Proposed # persons served per 48-hour weekend (PROPOSED)
Arvene Community Library	262.5
Far Rockaway Community	
Library	2,916 0
Long Island City	
Community Library	927.5
Central Library	1,566 0
St. Mary's Recreation	
Center	160.0
Brownsville Recreation	
Center	160.0
Hansborough Recreation	
Center	128.0
Jackie Robinson Recreation	
Center	120.0
ARROW Recreation Center	120.0
Cremul /Fabor	120.0
Cromwell/Faber	128.0
Recreation Center St. Johns	128.0
St. JOINS	288.0
Chelsea	128.0
Al Smith	
Ham Fish	96.0
Al Oerter	
	160.0
115th Street	270.7
Belmont	317.3
Castle Hill	261.3
George Bruce	205.3
Harlem	457.3
Huguenot Park	149.3
Macomb's Bridge	
	130.7
Morrisania	224.0
Sedgwick	382.7
South Beach	242.7
Stapleton	130.7
Van Cortlandt	158.7
West Farms	569.3
West New Brighton	205.3
Woodlawn	130.7
Woodstock	252.0
Inwood	308.0

Center Name	Organization	Address Line 1	City	State	Zip	Facility Type	Minority Serving Institution Type
Fort Washington	NYPL	535 West 179th Street	Manhattan	New York		Library	N/A
Washington Heights	NYPL	1000 St. Nicholas Avenue	Manhattan	New York		Library	N/A
Hamilton Grange	NYPL	503 West 145th Street	Manhattan	New York		Library	N/A
Countee Cullen	NYPL	104 West 136th Street	Manhattan	New York		Library	N/A
Aguilar	NYPL	174 East 110th Street	Manhattan	New York		Library	N/A
Hamilton Fish	NYPL	415 East Houston Street	Manhattan	New York	10002	Library	N/A
Seward Park	NYPL	192 East Broadway	Manhattan	New York		Library	N/A
Chatham Square	NYPL	33 East Broadway	Manhattan	New York			N/A
Tremont	NYPL	1866 Washington Avenue	Bronx	New York		Library	N/A
Grand Concourse	NYPL	155 East 173rd Street	Bronx	New York		Library	N/A
High Bridge	NYPL	78 West 168th Street	Bronx	New York		Library	N/A
Melrose	NYPL	910 Morris Avenue	Bronx	New York		Library	N/A
Hunts Point	NYPL	877 Southern Boulevard	Bronx	New York		Library	N/A
Port Richmond	NYPL	75 Bennett Street	Staten Island	New York		Library	N/A
St. George	NYPL	5 Central Avenue	Staten Island	New York	10301	Library	N/A
Adams Houses Community Center	NYCHA	755 East 152 Street	Bronx	New York	10455	Public Housing	N/A
Butler Community Center	NYCHA	1368 Webster Avenue	Bronx	New York	10456	Public Housing	N/A
Stuyvesant Gardens							
Community Center	NYCHA	214 Stuyvesant Place	Brooklyn	New York	11221	Public Housing	N/A
Hope Gardens Community Center	NYCHA	422 Central Avenue	Brooklyn	New York	11221	Public Housing	N/A
Van Dyke Community Center	NYCHA	392 Blake Avenue	Brooklyn	New York	11212	Public Housing	N/A
Manhattanville Houses Community Center	NYCHA	530 West 133 Street	Manhattan	New York	10027	Public Housing	N/A
King Towers Community Center	NYCHA	2 West 115 Street	Manhattan	New York	10026	Public Housing	N/A
Beach 41st Houses							
Community Center	NYCHA	426 Beach 40th Street	Queens	New York	11691	Public Housing	N/A
Carver Houses Community Center	NYCHA	1445 Madison Avenue	Manhattan	New York	10029	Public Housing	N/A
Woodside Houses Community Center	NYCHA	50-19 Broadway	Queens	New York	11377	Public Housing	N/A
Hammel Houses Community Center	NYCHA	81-44 Rockaway Beach Blvd.	Queens	New York	11693	Public Housing	N/A
Richmond Terrace Community Center	NYCHA	71 Jersey Street	Staten Island	New York	10301	Public Housing	N/A
West Brighton Community Center	NYCHA	230 Broadway	Staten Island	New York	10310	Public Housing	N/A
Central Library Information Commons	BPL	10 Grand Army Plaza	Brooklyn	New York	11238	Library	N/A
Brownsville	BPL	61 Glenmore Avenue	Brooklyn	New York	11212	Library	N/A
Bushwick	BPL	340 Bushwick Avenue	Brooklyn	New York		Library	N/A
DeKalb	BPL	790 Bushwick Avenue	Brooklyn	New York	11221	Library	N/A
Macon	BPL	361 Lewis Avenue	Brooklyn	New York	11233	Library	N/A
Marcy	BPL	617 Dekalb Avenue	Brooklyn	New York	11216	Library	N/A
Saratoga	BPL	8 Thomas S. Boyland Street	Brooklyn	New York	11233	Library	N/A
Stone Avenue	BPL	581 Mother Gaston Boulevard	Brooklyn	New York	11212	Library	N/A
Washington Irving	BPL	360 Irving Avenue	Brooklyn	New York		Library	N/A

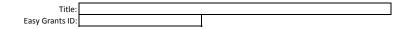
Brains 6 ray brains 6								Broadband		rs Open to the		irs Open to the		ber of Persons	
Data of the series of				Broadband W	orkstations		Connection	Speed (MBps)	Pu	blic	Pu	blic	Ser	ved	Weekend Number
wavelange segiesSinger 2Singer 2 <t< td=""><td>Center Name</td><td>Persons in facility's</td><td>Broadband Stations Available</td><td>Broadband Stations to be Replaced</td><td>Broadband Stations to be Added</td><td>Broadband Workstations Available</td><td>Broadband Connection Speed (CURRENT</td><td>Broadband Connection Speed (PROPOSED</td><td>Open to Public Per 120-hour Business Week</td><td>Open to Public Per 120-hour Business Week</td><td>Open to Public Per 48-hour Weekend</td><td>Open to Public Per 48-hour Weekend</td><td>persons served per 120-hour business week</td><td>persons served per 120-hour business week</td><td>persons served per 48-hour weekend</td></t<>	Center Name	Persons in facility's	Broadband Stations Available	Broadband Stations to be Replaced	Broadband Stations to be Added	Broadband Workstations Available	Broadband Connection Speed (CURRENT	Broadband Connection Speed (PROPOSED	Open to Public Per 120-hour Business Week	Open to Public Per 120-hour Business Week	Open to Public Per 48-hour Weekend	Open to Public Per 48-hour Weekend	persons served per 120-hour business week	persons served per 120-hour business week	persons served per 48-hour weekend
wavelange segiesSinger 2Singer 2 <t< td=""><td>Fort Washington</td><td>102.710 0</td><td>39.0</td><td>-</td><td>-</td><td>39.0</td><td>10.0</td><td>10.0</td><td>43.0</td><td>43 0</td><td>7.0</td><td>7 0</td><td>2.236.0</td><td>2.236.0</td><td>364.0</td></t<>	Fort Washington	102.710 0	39.0	-	-	39.0	10.0	10.0	43.0	43 0	7.0	7 0	2.236.0	2.236.0	364.0
samint organge 50,850 4.00 .	-			-	-										
Applie Process Process <t< td=""><td>Hamilton Grange</td><td>50,555.0</td><td>40.0</td><td>-</td><td>-</td><td>40.0</td><td>10.0</td><td>10.0</td><td>43.0</td><td>43 0</td><td>7.0</td><td>70</td><td>2,293.3</td><td>2,293.3</td><td>373.3</td></t<>	Hamilton Grange	50,555.0	40.0	-	-	40.0	10.0	10.0	43.0	43 0	7.0	70	2,293.3	2,293.3	373.3
standar bin 31,060 97.0 1.48.3 1.48.3 1.48.3 1.48.3 1.48.3 1.48.3 1.48.3 1.48.3 1.48.3 1.48.3 1.48.3 1.48.3 1.48.3 1.48.3 1.48.3 1.48.3 1.48.3 1.48.3 1.48.3 1.48.3 1.48.3 1.48.3 1.48.3 1.48.3 1.48.3 1.48.3 1.48.3 1.48.3 1.48.3 1.48.3 1.48.3 1.48.3 1.48.3 1.48.3 1.48.3 1.48.3 1.48.3 1.48.3 1.48.3 1.48.3 1.48.3 1.48.3 1.48.3 1.48.3 1.48.3 1.48.3 1.48.3 1.48.3 1.48.3 1.48.3 1.48.3 1.48.3 1.48.3 1.48.3 1.48.3 1.48.3 1.48.3 1.48.3 1.48.3 1.48.3 1.48.3 1.48.3 1.48.3 1.48.3 1.48.3 1.48.3 1.48.3 1.48.3 1.48.3 1.48.3 1.48.3 1.48.3 1.48.3 1.48.3 1.48.3 1.48.3 1.48.3 1.48.3 1.48.3 <th1.48.3< th=""> 1.48.3 1.48</th1.48.3<>	Countee Cullen	57,005.0	38.0	-	-	38.0	100.0	100.0	47.0	47 0	12.0	12.0	2,381.3	2,381.3	608.0
sewark 44,407 590 - - Sol 445 445 470 120 120 3.897.3 3.487.3 644.0 Charbar-Squee 44,604 200 - 3.80 100 100 100 100 100 100 100 100 100 100 100 100 100 100 100 100 100 100 100 100 100 100 100 100 100 100 100 100 100 100 100 100 100 100 100 100 100 100 100 100 100 100 100 100 100 100 100 100 100 100 100 100 100 100 100 100 100 100 100 100 100 100 100 100 100 100 100 100 100 100 100 100 100 100 100 100 </td <td>Aguilar</td> <td>74,224.0</td> <td>52.0</td> <td>-</td> <td>-</td> <td>52.0</td> <td>10.0</td> <td>10.0</td> <td>43.0</td> <td>43 0</td> <td>7.0</td> <td>7 0</td> <td>2,981.3</td> <td>2,981.3</td> <td>485.3</td>	Aguilar	74,224.0	52.0	-	-	52.0	10.0	10.0	43.0	43 0	7.0	7 0	2,981.3	2,981.3	485.3
bath signame 34.640 34.90 - - 2.70 2.70 2.70 2.70 2.70 2.70 2.70 2.70 2.70 2.70 2.70 2.70 2.70 2.70 2.70 2.70 2.70 2.70 2.70 2.70 2.70 2.70 2.70 2.70 2.70 2.70 2.70 2.70 2.70 2.70 2.70 2.70 2.70 2.70 2.70 2.70 2.70 2.70 2.70 2.70 2.70 2.70 2.70 2.70 2.70 2.70 2.70 2.70 2.70 2.70 2.70 2.70 2.70 2.70 2.70 2.70 2.70 2.70 2.70 2.70 2.70 2.70 2.70 2.70 2.70 2.70 2.70 2.70 2.70 2.70 2.70 2.70 2.70 2.70 2.70 2.70 2.70 2.70 2.70 2.70 2.70 2.70 2.70 2.70 2.70 2.70 2.70 <	Hamilton Fish	31,065.0	25.0	-	-	25.0	10.0	10.0	43.0	43 0	7.0	7 0	1,433.3	1,433.3	233.3
Tennont 18,040 24.0 - - 24.0 10.0 10.0 44.0 44.0 7.0 7.0 7.376.0 7.376.0 7.280.0 7.280.0 7.280.0 7.280.0 7.280.0 7.280.0 7.280.0 7.280.0 7.280.0 7.280.0 7.280.0 7.280.0 7.280.0 7.280.0 7.280.0 7.280.0 7.280.0 7.280.0 7.280.0 7.280.0 7.280.0 7.280.0 7.280.0 7.280.0 7.280.0 7.280.0 7.280.0 7.280.0 7.280.0 7.280.0 7.280.0 7.280.0 7.280.0 7.280.0 7.280.0 7.280.0 7.280.0 7.280.0 7.280.0 7.280.0 7.280.0 7.280.0 7.280.0 7.280.0 7.280.0 7.280.0 7.280.0 7.280.0 7.280.0 7.280.0 7.280.0 7.280.0 7.280.0 7.280.0 7.280.0 7.280.0 7.280.0 7.280.0 7.280.0 7.280.0 7.280.0 7.280.0 7.280.0 7.280.0 7.280.0 7.280.0 <th7.280.0< th=""> 7.280.0 7.280.0</th7.280.0<>	Seward Park	43,407.0	59.0	-	-	59.0	4.5	4.5	47.0	47 0	12.0	12.0	3,697.3	3,697.3	944.0
Grand Generation Grand Generation <thgrand generation<="" th=""> <thgrand <="" generation<="" td=""><td>Chatham Square</td><td>34,663.0</td><td>39.0</td><td>-</td><td>-</td><td>39.0</td><td>20.0</td><td>20.0</td><td>51.0</td><td>51 0</td><td>7.0</td><td>7 0</td><td>2,652.0</td><td>2,652.0</td><td>364.0</td></thgrand></thgrand>	Chatham Square	34,663.0	39.0	-	-	39.0	20.0	20.0	51.0	51 0	7.0	7 0	2,652.0	2,652.0	364.0
high eigh eigh 503.00 4.00 4.00 4.00 4.00 4.00 4.00 4.00 4.00 4.00 4.00 4.00 4.00 4.00 4.00 4.00 4.00 4.00 4.00 4.00 4.00 4.00 4.00 4.00 4.00 4.00 4.00 4.00 4.00 4.00 4.00 4.00 4.00 4.00 4.00 4.00 4.00 4.00 4.00 4.00 4.00 4.00 4.00 4.00 4.00 4.00 4.00 4.00 4.00 4.00 4.00 4.00 4.00 4.00 4.00 4.00 4.00 4.00 4.00 4.00 4.00 4.00 4.00 4.00 4.00 4.00 4.00 4.00 4.00 4.00 4.00 4.00 4.00 4.00 4.00 4.00 4.00 4.00 4.00 4.00 4.00 4.00 4.00 4.00 4.00 4.00 4.00 4.00 4.00 4.00 4.00 <td>Tremont</td> <td></td> <td>24.0</td> <td>-</td> <td>-</td> <td>24.0</td> <td>10.0</td> <td>10.0</td> <td>43.0</td> <td></td> <td></td> <td></td> <td>1,376.0</td> <td>1,376.0</td> <td>224.0</td>	Tremont		24.0	-	-	24.0	10.0	10.0	43.0				1,376.0	1,376.0	224.0
Methode 146,8600 28.0 . . 28.0 10.0 10.0 43.0 43.0 7.0 1.663.3 1.663.3 252.3 Mutts Port Almand 22.818.0 44.0 . . 44.0 1.5 1.5 43.0 43.0 7.0 7.0 2.52.2 2.52.2 410.7 Scarge 22.3740 7.63 . . 7.0 2.00 55.0 1.00 . 2.52.2 3.52.3 1.418.7 Scarge 22.3740 7.63 <td< td=""><td>Grand Concourse</td><td></td><td></td><td>-</td><td>-</td><td></td><td>10.0</td><td></td><td>47.0</td><td></td><td>12.0</td><td></td><td>3,760.0</td><td></td><td>960.0</td></td<>	Grand Concourse			-	-		10.0		47.0		12.0		3,760.0		960.0
Hunts Pont 42,5430 220 445 4430 4430 700 700 1.5053 1.5053 1.513 St. George 23,7400 700 <	High Bridge			-	-								-		-
Pertificational 223130 440 - - 440 15 1.5 430 430 430 470 2.227 2.2372 2.127 7.107 Adam Noses Community 760 - 770 20 200 200 50 50 140 140 55733 1.1487 Adam Noses Community - 15.0 30.0 30.0 7.0 4.0 40.0 40.0 40.0 40.0 40.0 40.0 40.0 40.0 40.0 40.0 40.0 40.0 40.0 40.0 40.0 40.0 40.0 40.0 40.0 40.0 40.0 40.0 40.0 40.0 40.0 40.0 40.0 40.0 40.0 40.0 40.0 40.0 40.0 40.0 40.0 40.0 40.0 40.0 40.0 40.0 40.0 40.0 40.0 40.0 40.0 40.0 40.0 40.0 40.0 40.0 40.0 40.0 40.0 40.0	Melrose			-	-										
Sic George 23,7940 760 - 760 200 760 550 550 14.0 14.0 5,5733 5,5733 1,18.7 Adom House Commany Center 84,5650 150 150 300 300 70 400 400 - 100 500 600 - Suber Commany Center 72,3310 - - 70 70 70 400 400 - 100 600 - 400 - 400 - 400 - 400 - 400 - 400 - 400 - 400 - 400 - 400 - 400 - 400 - 400 - 400 - 400 - 400 - 400 - 400 - 400 - 400 - 400 - 400 - 400 - 400 - 400 - 400 - 400 - 400 - 400 - 400 - 400 - - - <	Hunts Point			-	-										
Adam Addam Addam <															
center 94,500 0.50 0.50 0.70 0.70 0.70 0.70 0.70 0.70 0.70 0.70 0.70 0.70 0.70 0.70 0.70 0.70 0.70 0.70 0.70 0.70 0.70 0.70 0.70 0.70 0.70 0.70 0.70 0.70 0.70 0.70 0.70 0.70 0.70 0.70 0.70 0.70 0.70 0.70 0.70 0.70 0.70 0.70 0.70 0.70 0.70 0.70 0.70 0.70 0.70 0.70 0.70 0.70 0.70 0.70 0.70 0.70 0.70 0.70 0.70 0.70 0.70 0.70 0.70 0.70 0.70 0.70 0.70 0.70 0.70 0.70 0.70 0.70 0.70 0.70 0.70 0.70 0.70 0.70 0.70 0.70 0.70 0.70 0.70 0.70 0.70 0.70 0.70 0.70 0.70 0.70	-	23,794.0	76.0	-	-	76.0	20.0	20.0	55.0	55 0	14.0	14.0	5,573.3	5,573.3	1,418.7
$\begin{array}{ c c c c c c c c c c c c c c c c c c c$	Center	84,506.0	15.0	-	15.0	30.0	3.0	7.0	40.0	40 0	-	10.0	300.0	600.0	-
communy center 144,828 5.0 5.0 7.0 40.0 40.0 100.0 100.0 100.0 100.0 100.0 100.0 100.0 100.0 100.0 100.0 100.0 100.0 100.0 100.0 100.0 100.0 100.0 100.0 100.0 100.0 100.0 100.0 100.0 100.0 100.0 100.0 100.0 100.0 100.0 100.0 100.0 100.0 100.0 100.0 100.0 100.0 100.0 100.0 100.0 100.0 100.0 100.0 100.0 100.0 100.0 100.0 100.0 100.0 100.0 100.0 100.0 100.0 100.0		72,931.0	-	-	7 0	7 0	-	7.0	40.0	40 0	-	10.0	-	140.0	-
center 105,290 10.0 10.0 10.0 40.0 40.0 40.0 10.0 10.0 20.00 Center 86,946.0 22.0 22.0 - 7.0 40.0 40.0 - 10.0 40.0 40.0 Center 114,480 20.0 - 20.0 - 20.0 - - - - - - - - - - - - - - - - - - - - - - - - - - - - - - - - - - - - - - - - - - - - - - - - - - - - - - - - - - - - - - - - - - - -	Stuyvesant Gardens Community Center	144,828 0	-	-	5 0	5 0	-	7.0	40.0	40 0	-	10.0	-	100.0	-
Center 86,964 22.0 7.0 40.0 400 10.0 440.0 440.0 Manhatanully Center 114,4800 26.0 26.0 3.0 7.0 40.0 40.0 40.0 40.0 40.0 40.0 40.0 40.0 50.0 50.0 50.0 50.0 50.0 50.0 50.0 50.0 50.0 50.0 50.0 50.0 50.0 50.0 50.0 50.0 50.0 50.0 50.0 50.0 50.0 50.0 50.0 50.0 50.0 50.0 50.0 50.0 50.0 50.0 50.0 50.0 50.0 50.0 50.0 50.0 50.0 50.0 50.0 50.0 50.0 50.0 50.0 50.0 50.0 50.0 50.0 50.0 50.0 50.0 50.0 50.0 50.0 50.0 50.0 50.0 50.0 50.0 50.0 50.0 50.0 50.0 50.0 50.0 50.0	Hope Gardens Community Center	105,229 0	-	-	10.0	10.0	3.0	7.0	40.0	40 0	-	10.0	-	200.0	-
Community Center 114,4800 26.0 26.0 3.0 7.0 40.0 40.0 10.0 520.0 520.0 520.0 520.0 520.0 520.0 520.0 520.0 520.0 520.0 520.0 520.0 520.0 520.0 520.0 520.0 520.0 520.0 520.0 520.0 520.0 520.0 520.0 520.0 520.0 520.0 520.0 520.0 520.0 520.0 520.0 520.0 520.0 520.0 520.0 520.0 520.0 520.0 520.0 520.0 520.0 520.0 520.0 520.0 520.0 520.0 520.0 520.0 520.0 520.0 520.0 520.0 520.0 520.0 520.0 520.0 520.0 520.0 520.0 520.0 520.0 520.0 520.0 520.0 520.0 520.0 520.0 520.0 520.0 520.0 520.0 520.0 520.0 520.0 520.0 520.0 520.0 <t< td=""><td>Van Dyke Community Center</td><td>86,946.0</td><td>22.0</td><td>-</td><td>-</td><td>22.0</td><td>-</td><td>7.0</td><td>40.0</td><td>40 0</td><td>-</td><td>10.0</td><td>440.0</td><td>440.0</td><td>-</td></t<>	Van Dyke Community Center	86,946.0	22.0	-	-	22.0	-	7.0	40.0	40 0	-	10.0	440.0	440.0	-
Center 110,4340 100 50 150 30 70 40.0 40.0 100.0 20.00 300.0 Beah 415 Houses	Manhattanville Houses Community Center	114,480 0	26.0	-	-	26.0	3.0	7.0	40.0	40 0	-	10.0	520.0	520.0	-
Community Center108,327 06.018.024.07.040.040010.0120.0480.0Carver Houses Community Center120,666 015.020.035.07.040.040010.030.0070.0Woodside Houses Community Center21,577 012.012.035.07.040.0400	King Towers Community Center	110,434 0	10.0	-	5 0	15.0	3.0	7.0	40.0	40 0	-	10.0	200.0	300.0	-
Center120,466015.020.035.0	Beach 41st Houses Community Center	108,327 0	6.0	-	18.0	24.0	-	7.0	40.0	40 0	-	10.0	120.0	480.0	-
Woodside Houses Community Center 212,5770 12.0 12.0 3.0 7.0 40.0 400 - 10.0 240.0 240.0 240.0 - 240.0 - 240.0 - 240.0 - 240.0 - 240.0 - 240.0 - 240.0 - 240.0 - 240.0 - 240.0 - 240.0 - 240.0 - 240.0 - - - - - - - - - - - - - - - - - - - - - - - - - - - - - - - - - - - - - - - - - - - - - - - - - - - - - - - - - - - - - - </td <td>Carver Houses Community</td> <td></td>	Carver Houses Community														
Community Center 212,5770 12.0 12.0 3.0 7.0 40.0 400 - 10.0 240.0 240.0 240.0 240.0 240.0 240.0 240.0 240.0 240.0 240.0 240.0 240.0 240.0 240.0 240.0 240.0 240.0 240.0 240.0 240.0 240.0 240.0 240.0 240.0 240.0 240.0 240.0 240.0 240.0 240.0 240.0 240.0 240.0 240.0 240.0 240.0 240.0 240.0 240.0 240.0 240.0 240.0 240.0 240.0 240.0 240.0 240.0 240.0 240.0 240.0 240.0 240.0 240.0 240.0 240.0 240.0 240.0 240.0 240.0 240.0 240.0 240.0 240.0 240.0 240.0 240.0 240.0 240.0 240.0 240.0 240.0 240.0 240.0 240.0 240.0 240.0 240.0 240.0 <th< td=""><td></td><td>120,466 0</td><td>15.0</td><td>-</td><td>20.0</td><td>35.0</td><td>-</td><td>7.0</td><td>40.0</td><td>40 0</td><td>-</td><td>10.0</td><td>300.0</td><td>700.0</td><td>-</td></th<>		120,466 0	15.0	-	20.0	35.0	-	7.0	40.0	40 0	-	10.0	300.0	700.0	-
community Center108,680010.0 \cdot 10011.0 \cdot 7.0 40.0 400 \cdot 10.0 200.0 220.0 \cdot 10.0 200.0 10.0 200.0 10.0 200.0 10.0 200.0 10.0 200.0 10.0 200.0 10.0 200.0 10.0 200.0 10.0 200.0 10.0 200.0 10.0 200.0 10.0 200.0 10.0 200.0 10.0 200.0 10.0 200.0 10.0 200.0 10.0 200.0 10.0 200.0 10.0 200.0 10.0 200.0 10.0 200.0 10.0 200.0 10.0 200.0 10.0 200.0 10.0 200.0 10.0 200.0 10.0 200.0 10.0 200.0 <t< td=""><td>Community Center</td><td>212,577 0</td><td>12.0</td><td>-</td><td>-</td><td>12.0</td><td>3.0</td><td>7.0</td><td>40.0</td><td>40 0</td><td>-</td><td>10.0</td><td>240.0</td><td>240.0</td><td>-</td></t<>	Community Center	212,577 0	12.0	-	-	12.0	3.0	7.0	40.0	40 0	-	10.0	240.0	240.0	-
Community Center163,9800 <td>Community Center</td> <td>108,680 0</td> <td>10.0</td> <td>-</td> <td>10</td> <td>11.0</td> <td>-</td> <td>7.0</td> <td>40.0</td> <td>40 0</td> <td>-</td> <td>10.0</td> <td>200.0</td> <td>220.0</td> <td>-</td>	Community Center	108,680 0	10.0	-	10	11.0	-	7.0	40.0	40 0	-	10.0	200.0	220.0	-
Center 164,023 0 5.0 - 5 0 10.0 3.0 7.0 40.0 40.0 - 10.0 10.00 20.00 - Central Library Information 2,556,598.0 27.0 27.0 45.0 72.0 155.0 1,000.0 54.0 54.0 12.0 1,94.0 5,184.0 432.0 Brownsville 31,661.0 11.0 - 10.0 27.0 45.0 15.0 233.0 36.0 36.0 7.0 7.0 576.0 1,056.0 112.0 Bushwick 31,267.0 7.0 - 10.0 17.0 155.0 233.0 36.0 36.0 7.0 7.0 36.0 10.0 10.0 10.0 15.0 233.0 36.0 36.0 7.0 7.0 36.0 10.0 10.0 10.0 15.0 233.0 36.0 36.0 7.0 7.0 36.0 10.0 10.0 10.0 15.0 233.0 36.0 36.0 7.0 7.0 86.	Community Center	163,980 0	-	-	5 0	5 0	-	7.0	40.0	40 0	-	10.0	-	100.0	-
Commons $2,556,598.$ 27.0 27.0 45.0 72.0 15.0 $1,000.$ 54.0 54.0 12.0 $1.944.0$ $5,184.0$ 432.0 Brownsville $31,661.0$ 11.0 12.0 11.0 22.0 15.5 233.0 36.0 36.0 7.0 7.0 576.0 $1,056.0$ 112.0 Bushwick $31,267.0$ 7.0 7.0 -10.0 17.0 155.0 233.0 36.0 36.0 7.0 7.0 336.0 816.0 653 Dekalb $42,369.0$ 11.0 -10.0 21.0 155.0 233.0 36.0 36.0 7.0 7.0 528.0 $1,008.0$ 102.7 Macon $40,448.0$ 18.0 -1.0 13.0 155.0 233.0 36.0 36.0 7.0 7.0 864.0 $1,58.0$ 168.0 Marcy $44,594.0$ 17.0 -10.0 27.0 155.0 233.0 36.0 36.0 7.0 7.0 864.0 $1,58.0$ 168.0 Saratoga $43,254.0$ 9.0 -15.0 24.0 155.0 233.0 36.0 36.0 7.0 7.0 816.0 12.0 88.0 Some Avenue -110.0 27.0 155.0 233.0 36.0 36.0 7.0 7.0 7.0 8.0 12.0 14.0 $41,252.0$ 16.0 -10.0 26.0 155.0 233.0 36.0 36.0 7.0 7.0 7.0 12.0 12.0	Center	164,023 0	5.0	-	5 0	10.0	3.0	7.0	40.0	40 0	-	10.0	100.0	200.0	-
Bushwick 31,267.0 7.0 - 10.0 17.0 155.0 233.0 36.0 360 7.0 7.0 336.0 816.0 653 DeKalb 42,369.0 11.0 - 10.0 21.0 155.0 233.0 36.0 36.0 7.0 7.0 528.0 1,008.0 102.7 Macon 40,448.0 18.0 - 15.0 33.0 155.0 233.0 36.0 36.0 7.0 7.0 528.0 1,008.0 102.7 Macon 40,448.0 18.0 - 15.0 33.0 155.0 233.0 36.0 36.0 7.0 7.0 864.0 1,58.0 168.0 Marcy 44,594.0 17.0 - 10.0 27.0 155.0 233.0 36.0 36.0 7.0 7.0 864.0 1,28.0 168.0 Startoga 43,254.0 9.0 - 15.0 24.0 155.0 233.0 36.0 36.0 7.0	Commons														
DeKalb 42,369.0 11.0 - 10.0 21.0 15.0 233.0 36.0 36.0 7.0 7.0 528.0 1,008.0 102.7 Macon 40,448.0 18.0 - 15.0 33.0 155.0 233.0 36.0 36.0 7.0 7.0 528.0 1,008.0 102.7 Macon 40,448.0 18.0 - 15.0 33.0 155.0 233.0 36.0 36.0 7.0 7.0 586.0 1,584.0 168.0 Marcy 44,594.0 17.0 - 10.0 27.0 155.0 233.0 36.0 36.0 7.0 7.0 864.0 1,296.0 158.7 Saratoga 43,254.0 9.0 - 15.0 243.0 233.0 36.0 36.0 7.0 7.0 432.0 1,152.0 84.0 Stone Avenue - - - - - - - - - - - - - <td></td>															
Macon 40,448.0 18.0 - 15.0 33.0 15.0 233.0 36.0 36.0 7.0 7.0 864.0 1,584.0 168.0 Marcy 44,594.0 17.0 - 10.0 27.0 15.0 233.0 36.0 36.0 7.0 7.0 864.0 1,584.0 168.0 Saratoga 43,254.0 9.0 - 15.0 243.0 36.0 36.0 7.0 7.0 864.0 1,584.0 168.0 Stone Avenue 41,252.0 16.0 - 10.0 26.0 155.0 233.0 36.0 36.0 7.0 7.0 432.0 1,152.0 84.0															
Marcy 44,594.0 17.0 - 10.0 27.0 15.0 233.0 36.0 36.0 7.0 7.0 816.0 1,296.0 158.7 Saratoga 43,254.0 9.0 - 15.0 24.0 15.0 233.0 36.0 36.0 7.0 7.0 816.0 1,296.0 158.7 Stone Avenue 41,252.0 16.0 - 10.0 26.0 155.0 233.0 36.0 36.0 7.0 7.0 432.0 1,286.0 149.3															
Saratoga 43,254.0 9.0 - 15.0 24.0 15.0 233.0 36.0 36.0 7.0 7.0 432.0 1,152.0 84.0 Stone Avenue 41,252.0 16.0 - 10.0 26.0 155.0 233.0 36.0 36.0 7.0 7.0 432.0 1,152.0 84.0						1									
Stone Avenue 41,252.0 16.0 - 10.0 26.0 155.0 233.0 36.0 36.0 7.0 7.0 7.68.0 1,248.0 149.3															
	Saratoga Stone Avenue														
	Washington Irving	41,252.0	16.0	-	10.0			233.0	36.0		7.0	70	528.0	1,248.0	149.3

	of Persons Served
Center Name	Proposed # persons served per 48-hour weekend
	(PROPOSED)
Fort Washington	364.0
Washington Heights	280.0
Hamilton Grange	373.3
Countee Cullen	608.0
Aguilar	485.3
Hamilton Fish	233.3
Seward Park	944.0
Chatham Square	364.0
Tremont	224.0
Grand Concourse	960.0
High Bridge	373.3
Melrose Hunts Point	261.3
	261.3
Port Richmond St. George	410.7 1,418.7
-	1,410.7
Adams Houses Community Center	150.0
Butler Community Center	35.0
Stuyvesant Gardens Community Center	25.0
Hope Gardens Community	
Center	50.0
Van Dyke Community	
Center	110.0
Manhattanville Houses	
Community Center	130.0
King Towers Community Center	75.0
Beach 41st Houses	75.0
Community Center	120.0
Carver Houses Community Center	175.0
Woodside Houses	
Community Center	60.0
Hammel Houses	
Community Center	55.0
Richmond Terrace	
Community Center	25.0
West Brighton Community	
Center	50.0
Central Library Information	
Commons	1,152 0
Brownsville	205.3
Bushwick	158.7
DeKalb	196.0
Macon	308.0
Marcy	252.0
Saratoga	224.0
Stone Avenue	242.7
Washington Irving	242.7

Cassidy Coles Senior Center DFTA West Brighton Senior Center DFTA Elmhurst Jackson Heights Senior Center DFTA Carver Senior Center DFTA Corsi Senior Center DFTA East River Senior Center DFTA East River Senior Center DFTA East Harlem Coalition (JWJ Senior Center) DFTA Ridgewood Bushwick Senior Center DFTA Diana Jones Senior Center DFTA Diana Jones Senior Center DFTA Jackie Robinson Senior Center DFTA Jackson Senior Center OFTA Jackson Senior Center DFTA Jackson Senior Center DFTA Jackson Senior Center DFTA Jackson Senior Center OATS RAIN Parkchester DFTA Park Slope Armory OATS SAGE Harlem OATS Stanley M. Isaacs Neighborhood Center DFTA Stanley M. Isaacs Neighborhood Center DFTA	125 Cassidy Place 230 Broadway 75-01 Broadway 55 EAST 102ND STREET 307 EAST 116TH STREET 402 East 105th St 2205 First Ave 319 Stanhope St 9 Noll Street 325 East 156th St	Staten Island Staten Island Queens Manhattan Manhattan Manhattan Manhattan Brooklyn Brooklyn Bronx	New York	10310 11373 10029 10029 10029 10029 11237	Other Government Facility Other Government Facility	N/A N/A N/A N/A N/A
West Brighton Senior Center DFTA Elmhurst Jackson Heights Senior Center DFTA DFTA Carver Senior Center DFTA Corsi Senior Center DFTA East River Senior Center DFTA East River Senior Center DFTA East River Senior Center DFTA Ridgewood Bushwick Senior Center Diana Jones Senior Center DFTA PSS/Andrew Jackson Senior Center Jackie Robinson Senior DFTA Center DFTA Jackie Robinson Senior Center OATS DFTA RAIN Parkchester DFTA DFTA DFTA Park Slope Armory OATS SAGE Harlem OATS Jewish Home Lifecare Manhattan Neighborhood Center DFTA	230 Broadway 75-01 Broadway 55 EAST 102ND STREET 307 EAST 116TH STREET 402 East 105th St 2205 First Ave 319 Stanhope St 9 Noll Street	Staten Island Queens Manhattan Manhattan Manhattan Manhattan Brooklyn Brooklyn	New York	10310 11373 10029 10029 10029 10029 11237	Other Government Facility Other Government Facility Other Government Facility Other Government Facility Other Government Facility Other Government Facility Other Government Facility	N/A N/A N/A N/A N/A
Center DFTA Elmhurst Jackson Heights Senior Center Carver Senior Center DFTA Corsi Senior Center DFTA Corsi Senior Center DFTA East River Senior Center DFTA East River Senior Center DFTA East Harlem Coalition (JWJ) Senior Center) Senior Center) DFTA Ridgewood Bushwick Senior Center Senior Center DFTA Diana Jones Senior Center DFTA Jackie Robinson Senior Center Center DFTA Jackie Robinson Senior Center OATS DFTA RAIN Parkchester DFTA Park Slope Armory OATS SAGE Harlem OATS SAGE Harlem OATS Stanley M. Isaacs DFTA	75-01 Broadway 55 EAST 102ND STREET 307 EAST 116TH STREET 402 East 105th St 2205 First Ave 319 Stanhope St 9 Noll Street	Queens Manhattan Manhattan Manhattan Manhattan Brooklyn Brooklyn	New York	11373 10029 10029 10029 10029 11237	Other Government Facility Other Government Facility Other Government Facility Other Government Facility Other Government Facility Other Government Facility	N/A N/A N/A N/A
Elmhurst Jackson Heights Senior Center DFTA Carver Senior Center DFTA Corsi Senior Center DFTA East River Senior Center DFTA East Harlem Coalition (JWJ Senior Center) DFTA Ridgewood Bushwick Senior Center DFTA Diana Jones Senior Center DFTA Diana Jones Senior Center DFTA Jackie Robinson Senior Center DFTA Jackie Robinson Senior Center DFTA Jackson Senior Center DFTA Jackson Senior Center DFTA Castle Hill Senior Center DFTA Park Slope Armory OATS SAGE Harlem OATS Stanley M. Isaacs Neighborhood Center DFTA	55 EAST 102ND STREET 307 EAST 116TH STREET 402 East 105th St 2205 First Ave 319 Stanhope St 9 Noll Street	Manhattan Manhattan Manhattan Manhattan Brooklyn Brooklyn	New York New York New York New York New York New York	10029 10029 10029 10029 11237	Other Government Facility Other Government Facility Other Government Facility Other Government Facility Other Government Facility	N/A N/A N/A
Senior Center DFTA Carver Senior Center DFTA Corsi Senior Center DFTA East River Senior Center DFTA East River Senior Center DFTA East Harlem Coalition (JWJ Senior Center) Senior Center) DFTA Diana Jones Senior Center DFTA PSS/Andrew Jackson Senior Center Senior Center DFTA Jackie Robinson Senior DFTA Center DFTA Jackson Senior Center DFTA Jackson Senior Center DFTA Castle Hill Senior Center DFTA Park Slope Armory OATS SAGE Harlem OATS Jawish Home Lifecare Manhattan Mathattan OATS Stanley M. Isaacs DFTA	55 EAST 102ND STREET 307 EAST 116TH STREET 402 East 105th St 2205 First Ave 319 Stanhope St 9 Noll Street	Manhattan Manhattan Manhattan Manhattan Brooklyn Brooklyn	New York New York New York New York New York New York	10029 10029 10029 10029 11237	Other Government Facility Other Government Facility Other Government Facility Other Government Facility Other Government Facility	N/A N/A N/A
DFTA Corsi Senior Center DFTA East River Senior Center DFTA East River Senior Center DFTA East Harlem Coalition (JWJ Senior Center) Senior Center) DFTA Diana Jones Senior Center DFTA Diana Jones Senior Center DFTA Senior Center DFTA Jackie Robinson Senior DFTA Center DFTA Jackies Robinson Senior OATS RAIN Parkchester DFTA DFTA DFTA Park Slope Armory OATS SAGE Harlem OATS Jewish Home Lifecare Manhattan Manhattan DATS Neighborhood Center DFTA	307 EAST 116TH STREET 402 East 105th St 2205 First Ave 319 Stanhope St 9 Noll Street	Manhattan Manhattan Manhattan Brooklyn Brooklyn	New York New York New York New York	10029 10029 10029 11237	Other Government Facility Other Government Facility Other Government Facility Other Government Facility	N/A N/A N/A
Corsi Senior Center DFTA East River Senior Center DFTA East River Senior Center DFTA East Harlem Coalition (JWJ Senior Center) DFTA Ridgewood Bushwick Senior Center DFTA Diana Jones Senior Center DFTA PSS/Andrew Jackson Senior Center DFTA Jackie Robinson Senior Center DFTA Jackison Senior Center DFTA Jackson Senior Center DFTA Castle Hill Senior Center DFTA Castle Hill Senior Center DFTA Park Slope Armory OATS SAGE Harlem OATS Jewish Home Lifecare Manhattan OATS Stanley M. Isaacs Neighborhood Center DFTA	307 EAST 116TH STREET 402 East 105th St 2205 First Ave 319 Stanhope St 9 Noll Street	Manhattan Manhattan Manhattan Brooklyn Brooklyn	New York New York New York New York	10029 10029 10029 11237	Other Government Facility Other Government Facility Other Government Facility Other Government Facility	N/A N/A N/A
DFTA East River Senior Center DFTA East Harlem Coalition (JWJ Senior Center) Senior Center) DFTA Diana Jones Senior Center DFTA Diana Jones Senior Center DFTA PSS/Andrew Jackson DFTA Senior Center DFTA Jackie Robinson Senior Center Jackie Robinson Senior OATS RAIN Parkchester DFTA DFTA DFTA Park Slope Armory OATS SAGE Harlem OATS Jewish Home Lifecare Manhattan Neighborhood Center DFTA	402 East 105th St 2205 First Ave 319 Stanhope St 9 Noll Street	Manhattan Manhattan Brooklyn Brooklyn	New York New York New York	10029 10029 11237	Other Government Facility Other Government Facility Other Government Facility	N/A N/A
East River Senior Center DFTA East Harlem Coalition (JWJ Senior Center) DFTA Ridgewood Bushwick Senior Center DFTA Diana Jones Senior Center DFTA PSS/Andrew Jackson Senior Center DFTA Jackie Robinson Senior Center DFTA Jackson Senior Center OFTA Jackson Senior Center DFTA Castle Hill Senior Center DFTA Castle Hill Senior Center DFTA Park Slope Armory OATS SAGE Harlem OATS Jewish Home Lifecare Manhattan OATS Stanley M. Isaacs Neighborhood Center DFTA	402 East 105th St 2205 First Ave 319 Stanhope St 9 Noll Street	Manhattan Manhattan Brooklyn Brooklyn	New York New York New York	10029 10029 11237	Other Government Facility Other Government Facility Other Government Facility	N/A N/A
DFTA East Harlem Coalition (JWJ) Senior Center) DFTA Ridgewood Bushwick DFTA Senior Center DFTA Diana Jones Senior Center DFTA PSS/Andrew Jackson DFTA Senior Center DFTA Jackie Robinson Senior DFTA Center DFTA Jackson Senior Center DFTA Jackson Senior Center DFTA Castle Hill Senior Center DFTA Park Slope Armory DATS SAGE Harlem OATS Jewish Home Lifecare Manhattan Manhattan OATS Stanley M. Isaacs DFTA	2205 First Ave 319 Stanhope St 9 Noll Street	Manhattan Brooklyn Brooklyn	New York New York	10029 11237	Other Government Facility Other Government Facility	N/A
Senior Center) DFTA Ridgewood Bushwick DFTA Senior Center DFTA Diana Jones Senior Center DFTA PSS/Andrew Jackson DFTA Senior Center DFTA Jackie Robinson Senior DFTA Jackie Robinson Senior OATS RaliN Parkchester DFTA DATS DFTA Park Slope Armory OATS SAGE Harlem OATS Jewish Home Lifecare Manhattan Neighborhood Center DFTA	319 Stanhope St 9 Noll Street	Brooklyn Brooklyn	New York	11237	Other Government Facility	
Ridgewood Bushwick Senior Center DFTA Diana Jones Senior Center DFTA PSS/Andrew Jackson Senior Center DFTA Jackie Robinson Senior Center DFTA Jackson Senior Center OATS RAIN Parkchester DFTA Castle Hill Senior Center DFTA Park Slope Armory OATS SAGE Harlem OATS Jewish Home Lifecare Manhattan OATS Stanley M. Isaacs Neighborhood Center DFTA	319 Stanhope St 9 Noll Street	Brooklyn Brooklyn	New York	11237	Other Government Facility	
Senior Center DFTA Diana Jones Senior Center DFTA PSS/Andrew Jackson DFTA Senior Center DFTA Jackie Robinson Senior Center Center DFTA Jackson Senior Center OATS RAIN Parkchester DFTA Castle Hill Senior Center DFTA Park Slope Armory OATS SAGE Harlem OATS Jewish Home Lifecare Manhattan Nainstan OATS Stanley M. Isaacs DFTA	9 Noll Street	Brooklyn				N/A
Diana Jones Senior Center DFTA PSS/Andrew Jackson Senior Center Jackie Robinson Senior Center DFTA Jackson Senior Center OATS RAIN Parkchester DFTA Castle Hill Senior Center DFTA Castle Hill Senior Center DFTA Park Slope Armory OATS SAGE Harlem OATS Jewish Home Lifecare Manhattan Stanley M. Isaacs Neighborhood Center DFTA	9 Noll Street	Brooklyn				N/A
DFTA PSS/Andrew Jackson Senior Center DFTA Jackie Robinson Senior Center DFTA Jackson Senior Center DFTA Jackson Senior Center DFTA Castle Hill Senior Center DFTA Castle Hill Senior Center DFTA Park Slope Armory OATS SAGE Harlem OATS Jewish Home Lifecare Manhattan OATS Stanley M. Isaacs Neighborhood Center DFTA			New York	11206	Other Covernment Facility	
PSS/Andrew Jackson Senior Center DFTA Jackie Robinson Senior Center DFTA Jackson Senior Center OATS RAIN Parkchester DFTA Castle Hill Senior Center DFTA Castle Hill Senior Center DFTA Park Slope Armory OATS SAGE Harlem OATS Jewish Home Lifecare Manhattan OATS Stanley M. Isaacs Neighborhood Center DFTA					TOTHER GOVERNMENT FACILITY	N/A
Senior Center DFTA Jackie Robinson Senior Center DFTA Jackson Senior Center OATS RAIN Parkchester DFTA Castle Hill Senior Center DFTA Park Slope Armory OATS SAGE Harlem OATS Jewish Home Lifecare Manhattan OATS Stanley M. Isaacs Neighborhood Center DFTA	325 East 156th St	Bronx			,	
Center DFTA Jackson Senior Center OATS RAIN Parkchester DFTA Castle Hill Senior Center DFTA Park Slope Armory OATS SAGE Harlem OATS Jewish Home Lifecare Manhattan OATS Stanley M. Isaacs Neighborhood Center DFTA			New York	10451	Other Government Facility	N/A
Jackson Senior Center OATS RAIN Parkchester DFTA Castle Hill Senior Center DFTA Park Slope Armory OATS SAGE Harlem OATS Jewish Home Lifecare Manhattan Stanley M. Isaacs Neighborhood Center DFTA						
OATS RAIN Parkchester DFTA Castle Hill Senior Center DFTA Park Slope Armory OATS SAGE Harlem OATS Jewish Home Lifecare Manhattan OATS Stanley M. Isaacs Neighborhood Center DFTA	1301 Amsterdam Avenue	Manhattan	New York	10027	Other Government Facility	N/A
RAIN Parkchester DFTA Castle Hill Senior Center DFTA Park Slope Armory OATS SAGE Harlem OATS Jewish Home Lifecare Manhattan OATS Stanley M. Isaacs Neighborhood Center DFTA	325 East 156th St	Bronx	New York	10451	Other Community Support Organization	N/A
DFTA Castle Hill Senior Center DFTA Park Slope Armory OATS SAGE Harlem OATS Jewish Home Lifecare Manhattan OATS Stanley M. Isaacs Neighborhood Center DFTA						
DFTA Park Slope Armory OATS SAGE Harlem OATS Jewish Home Lifecare Manhattan OATS Stanley M. Isaacs Neighborhood Center DFTA	3103 Third Avenue	Bronx	New York	10451	Other Government Facility	N/A
Park Slope Armory OATS SAGE Harlem Datts Jewish Home Lifecare Manhattan Stanley M. Isaacs Neighborhood Center DFTA	625 Castle Hill Ave	Bronx	New York	10472	Other Government Facility	N/A
OATS SAGE Harlem OATS Jewish Home Lifecare Manhattan OATS Stanley M. Isaacs Neighborhood Center DFTA		BIONA	New TOTK	10473	Other Community Support	N/A
SAGE Harlem OATS Jewish Home Lifecare Manhattan OATS Stanley M. Isaacs Neighborhood Center DFTA	361 15th Street	Brooklyn	New York	11215	Organization	N/A
Jewish Home Lifecare Manhattan OATS Stanley M. Isaacs Neighborhood Center DFTA					Other Community Support	
Manhattan OATS Stanley M. Isaacs Neighborhood Center DFTA	289 St. Nicholas Avenue	Manhattan	New York	10027	Organization	N/A
Stanley M. Isaacs Neighborhood Center DFTA					Other Community Support	
Neighborhood Center DFTA	120 W 106th St	Manhattan	New York	10025	Organization	N/A
Frederick E. Samuel Senior	415 E. 93rd Street	Manhattan	New York	10128	Other Government Facility	N/A
	2401 Adam Clayton Dowell Dive	Manhattan	Now York	10020	Other Community Support	N/A
Center OATS Washington Lexington	2401 Adam Clayton Powell Blvd.	Manhattan	New York	10030	Organization	N/A
Senior Center DFTA	1775 3rd Avenue	Manhattan	New York	10029	Other Government Facility	N/A
Shore Hill Housing /						
Lutheran Family Services OATS	9000 Shore Road	Brooklyn	Now York	11200	Other Community Support	N/A
HANAC/ Ravenswood.	19000 Shore Koad	Brooklyn	New York	11209	Organization	N/A
DFTA		Queens	New York	11106	Other Government Facility	N/A
OATS Center	34-35A 12th St				Other Community Support	
OATS	34-35A 12th St		1	10011	Organization	N/A
Neighborhood SHOPP Casa	34-35A 12th St 127 West 24th	Manhattan	New York	10011		
Boricua DFTA Totals:		Manhattan	New York	10011		1

			Broadband W	orkstations			roadband Speed (MBps)	Weekday Hou Pul	rs Open to the		irs Open to the blic		ber of Persons ved	Weekend Numbe
Center Name	Estimated # of Total Persons in facility's Service Area	Number of Broadband Stations Available (CURRENT)	Number of Broadband Stations to be Replaced (PROPOSED)	Number of Broadband Stations to be Added (PROPOSED)	Number of Broadband Workstations Available (PROPOSED)	Facility Broadband Connection Speed (CURRENT MBps)	Facility Broadband Connection Speed (PROPOSED MBps)	Average Hours Open to Public Per 120-hour Business Week (CURRENT)	Average Hours Open to Public Per 120-hour Business Week (PROPOSED)	Average Hours Open to Public Per 48-hour Weekend (CURRENT)	Average Hours Open to Public Per 48-hour Weekend (PROPOSED)	Proposed # persons served per 120-hour business week (CURRENT)	Proposed # persons served per 120-hour business week (PROPOSED)	Proposed # persons served per 48-hour weekend (CURRENT)
Cassidy Coles Senior	25,925,0		4	12.0	12.0		25.0	2.0	10.0				100.0	
Center	26,826.0	-	-	12.0	12.0	-	25.0	2.0	40 0	-	-	-	480.0	-
West Brighton Senior Center	26,828.0	2.0	2.0	10.0	12.0	10.0	25.0	40.0	40 0	-	-	80 0	480.0	
Elmhurst Jackson Heights	20,828.0	2.0	2.0	10.0	12.0	10.0	23.0	40.0	40.0			80.0	480.0	-
Senior Center	15,819.0	-	_	12.0	12.0	-	25.0	10.0	40 0	-	-	-	480.0	-
Carver Senior Center	10,01010			12:0	12:0		2010	1010					10010	
	18,243.0	5.0	5.0	7 0	12.0	10.0	25.0	15.0	40 0	-	-	75 0	480.0	-
Corsi Senior Center	18,243.0	3.0	3.0	9 0	12.0	7.0	25.0	15.0	40 0	-	-	45 0	480.0	-
East River Senior Center	18,243.0	-	-	12.0	12.0	-	25.0	20.0	40 0	-	-	-	480.0	-
East Harlem Coalition (JWJ							2010							
Senior Center)	18,243.0	15.0	15.0	-	15.0	7.0	25.0	10.0	40 0	-	-	150.0	600.0	-
Ridgewood Bushwick														
Senior Center	12,907.0	10.0	10.0	2 0	12.0	7.0	25.0	40.0	40 0	-	-	400.0	480.0	-
Diana Jones Senior Center	12,907.0	6.0	6.0	6 0	12.0	10.0	25.0	15.0	40 0	-	-	90 0	480.0	-
PSS/Andrew Jackson														
Senior Center	15,126.0	9.0	9.0	3 0	12.0	10.0	25.0	10.0	40 0	-	-	90 0	480.0	-
Jackie Robinson Senior	10.034.0		-	12.0	12.0		25.0	2.0	40.0	-		_	480.0	
Center Jackson Senior Center	18,034.0	-	-	12.0	12.0	-	25.0	2.0	40 0	-	-	-	480.0	-
	14,520.0	10.0	10.0	2 0	12.0	7.0	25.0	20.0	40 0	-	-	200.0	480.0	-
RAIN Parkchester	26,199.0	10.0	10.0	2 0	12.0	10.0	25.0	10.0	40 0	-	-	100.0	480.0	-
Castle Hill Senior Center	26,199.0	10.0	10.0	2 0	12.0	10.0	25.0	15.0	40 0	-	-	150.0	480.0	_
Park Slope Armory												15010		
SAGE Harlem	14,263.0	-	-	12.0	12.0	-	25.0	-	40 0	-	-	-	480.0	-
or de nanem	19,414.0	-	-	12.0	12.0	-	25.0	-	40 0	-	-	-	480.0	-
Jewish Home Lifecare														
Manhattan	41,648.0	12.0	12.0	-	12.0	10.0	25.0	-	40 0	-	-	-	480.0	-
Stanley M. Isaacs Neighborhood Center	44,443.0	12.0	12.0	-	12.0	7.0	25.0	-	40 0	-	-	-	480.0	-
Frederick E. Samuel Senior														
Center	14,914.0	6.0	6.0	3 0	9 0	7.0	25.0	40.0	40 0	-	-	240.0	360.0	-
Washington Lexington Senior Center	17,742.0	10.0	10.0	2 0	12.0	10.0	25.0	-	40 0	-	-	-	480.0	-
Shore Hill Housing /	,			-										
Lutheran Family Services														
	25,611.0	9.0	9.0	3 0	12.0	7.0	25.0	-	40 0	-	-	-	480.0	-
HANAC/ Ravenswood.	31,857.0	10.0	10.0	2 0	12.0	10.0	25.0	40.0	40 0	-	-	400.0	480.0	-
OATS Center														
Neighborhood SHOPP Casa	20,281.0	-	-	24.0	24.0	-	25.0	-	40 0	-	-	-	960.0	-
Boricua	16,541.0	10.0	10.0	2 0	12.0	7.0	25.0	40.0	40 0	-	-	400.0	480.0	-
Totals:		1,905	559	488	2,393	21	47	35	45	4	6	93,172	125,854	15,762

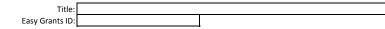
	of Persons Served
Center Name	Proposed # persons served per 48-hour weekend (PROPOSED)
Cassidy Coles Senior	
Center	-
West Brighton Senior	
Center Elmhurst Jackson Heights	-
Senior Center	_
Carver Senior Center	
	-
Corsi Senior Center	_
East River Senior Center	
	-
East Harlem Coalition (JWJ	
Senior Center)	-
Ridgewood Bushwick	
Senior Center	-
Diana Jones Senior Center	-
PSS/Andrew Jackson	
Senior Center	-
Jackie Robinson Senior	
Center	-
Jackson Senior Center	-
RAIN Parkchester	-
Castle Hill Senior Center	-
Park Slope Armory	_
SAGE Harlem	
Jewish Home Lifecare	-
Manhattan	-
Stanley M. Isaacs	
Neighborhood Center	-
Frederick E. Samuel Senior	
Center	-
Washington Lexington	
Senior Center	-
Shore Hill Housing /	
Lutheran Family Services	-
HANAC/ Ravenswood.	-
OATS Center	-
Neighborhood SHOPP Casa	
Boricua	-
Totals:	23,335



Center Name	Organization	Address Line 1	City	State	Zip	Facility Type	Minority Serving Institution Type
Central Library Information Commons	BPL	10 Grand Army Plaza	Brooklyn	New York	11238	Library	N/A
Brownsville	BPL	61 Glenmore Avenue	Brooklyn	New York	11212	Library	N/A
Bushwick	BPL	340 Bushwick Avenue	Brooklyn	New York	11206	Library	N/A
DeKalb	BPL	790 Bushwick Avenue	Brooklyn	New York	11221	Library	N/A
Macon	BPL	361 Lewis Avenue	Brooklyn	New York	11233	Library	N/A
Marcy	BPL	617 Dekalb Avenue	Brooklyn	New York	11216	Library	N/A
Saratoga	BPL	8 Thomas S. Boyland Street	Brooklyn	New York	11233	Library	N/A
Stone Avenue	BPL	581 Mother Gaston Boulevard	Brooklyn	New York	11212	Library	N/A
Washington Irving	BPL	360 Irving Avenue	Brooklyn	New York	11237	Library	N/A

		Broadband Workstations					Facility Broadband Weekday Hours Open to the Connection Speed (MBps) Public				irs Open to the blic	Weekday Num Ser	Weekend Number	
Center Name	Estimated # of Total Persons in facility's Service Area	Number of Broadband Stations Available (CURRENT)	Number of Broadband Stations to be Replaced (PROPOSED)	Number of Broadband Stations to be Added (PROPOSED)	Number of Broadband Workstations Available (PROPOSED)	Facility Broadband Connection Speed (CURRENT MBps)	Broadband Connection Speed		Per 120-hour Business	Average Hours Open to Public Per 48-hour Weekend (CURRENT)	Average Hours Open to Public Per 48-hour Weekend (PROPOSED)	Proposed # persons served per 120-hour business week (CURRENT)	Proposed # persons served per 120-hour business week (PROPOSED)	Proposed # persons served per 48-hour weekend (CURRENT)
Central Library Information Commons	2,556,598	27	27	45	72	155	1000	54	54	12	12	1,944 0	5,184 0	432.0
Brownsville	31,661	12	0	10	22	155	233	36	36	7	7	576 0	1,056 0	112.0
Bushwick	31,267	7	0	10	17	155	233	36	36	7	7	336 0	816 0	65.3
DeKalb	42,369	11	0	10	21	155	233	36	36	7	7	528 0	1,008 0	102.7
Macon	40,448	18	0	15	33	155	233	36		7	7	864 0	1,584 0	168.0
Marcy	44,594	17	0	10	27	155	233	36	36	7	7	816 0	1,296 0	158.7
Saratoga	43,254	9	0	15	24	155	233	36	36	7	7	432 0	1,152 0	84.0
Stone Avenue	41,252	16	0	10	26	155	233	36		7	7	768 0	1,248 0	149.3
Washington Irving	58,081	11	0	15	26	155	233	36	36	7	7	528 0	1,248 0	102.7
Totals:	2,889,524	128	27	140	268	155	318	38	38	8	8	6,792	14,592	1,375

	of Persons Served
Center Name	Proposed # persons served per 48-hour weekend (PROPOSED)
Central Library Information Commons	1,152.0
Brownsville	205.3
Bushwick	158.7
DeKalb	196.0
Macon	308.0
Marcy	252.0
Saratoga	224.0
Stone Avenue	242.7
Washington Irving	242.7
Totals:	2,981



Center Name	Organization	Address Line 1	City	State	Zip	Facility Type	Minority Serving Institution Type
115th Street	NYPL	203 WEST 115 STREET	Manhattan	New York	10026	Library	N/A
Belmont	NYPL	610 EAST 186 STREET	Bronx	New York	10458	Library	N/A
Castle Hill	NYPL	947 Castle Hill Avenue	Bronx	New York	10473	Library	N/A
George Bruce	NYPL	518 WEST 125 STREET	Manhattan	New York	10027	Library	N/A
Harlem	NYPL	9 WEST 124 STREET	Manhattan	New York	10027	Library	N/A
Huguenot Park	NYPL	830 Huguenot Avenue	Staten Island	New York	10312	Library	N/A
Macomb's Bridge	NYPL	2650 ADAM CLAYTON POWEL	Manhattan	New York	10039	Library	N/A
Morrisania	NYPL	610 EAST 169 STREET	Bronx	New York	10456	Library	N/A
Sedgwick	NYPL	1701 MARTIN LUTHER KING J	Bronx	New York	10453	Library	N/A
South Beach	NYPL	21-25 Robin Road	Staten Island	New York	10305	Library	N/A
Stapleton	NYPL	132 CANAL STREET	Staten Island	New York	10304	Library	N/A
Van Cortlandt	NYPL	3874 Sedgw ck Avenue	Bronx	New York	10463	Library	N/A
West Farms	NYPL	2085 HONEYWELL AVENUE	Bronx	New York	10460	Library	N/A
West New Brighton	NYPL	976 CASTLETON AVENUE	Staten Island	New York	10310	Library	N/A
Woodlawn	NYPL	4355 Katonah Avenue	Bronx	New York	10470	Library	N/A
Woodstock	NYPL	761 EAST 160 STREET	Bronx	New York	10456	Library	N/A
Inwood	NYPL	4790 Broadway	Manhattan	New York	10034	Library	N/A
Fort Washington	NYPL	535 West 179th Street	Manhattan	New York	10033	Library	N/A
Washington Heights	NYPL	1000 St. Nicholas Avenue	Manhattan	New York	10032	Library	N/A
Hamilton Grange	NYPL	503 West 145th Street	Manhattan	New York	10031	Library	N/A
Countee Cullen	NYPL	104 West 136th Street	Manhattan	New York	10030	Library	N/A
Aguilar	NYPL	174 East 110th Street	Manhattan	New York	10029	Library	N/A
Hamilton Fish	NYPL	415 East Houston Street	Manhattan	New York	10002	Library	N/A
Seward Park	NYPL	192 East Broadway	Manhattan	New York	10002	Library	N/A
Chatham Square	NYPL	33 East Broadway	Manhattan	New York	10002	Library	N/A
Tremont	NYPL	1866 Washington Avenue	Bronx	New York	10457	Library	N/A
Grand Concourse	NYPL	155 East 173rd Street	Bronx	New York	10457	Library	N/A
High Bridge	NYPL	78 West 168th Street	Bronx	New York	10452	Library	N/A
Melrose	NYPL	910 Morris Avenue	Bronx	New York	10451	Library	N/A
Hunts Point	NYPL	877 Southern Boulevard	Bronx	New York	10459	Library	N/A
Port Richmond	NYPL	75 Bennett Street	Staten Island	New York	10302	Library	N/A
St. George	NYPL	5 Central Avenue	Staten Island	New York	10301	Library	N/A

						· · · · · ·	Broadband	1 · · · · ·	rs Open to the		urs Open to the	· · · · · ·	ber of Persons	
			Broadband W	orkstations	Γ	Connection	Speed (MBps)	Pu	blic	Pu	iblic	Ser	ved	Weekend Number
Center Name	Estimated # of Total Persons in facility's Service Area	Number of Broadband Stations Available (CURRENT)	Number of Broadband Stations to be Replaced (PROPOSED)	Number of Broadband Stations to be Added (PROPOSED)	Number of Broadband Workstations Available (PROPOSED)	Facility Broadband Connection Speed (CURRENT MBps)	Facility Broadband Connection Speed (PROPOSED MBps)	Average Hours Open to Public Per 120-hour Business Week (CURRENT)	Average Hours Open to Public Per 120-hour Business Week (PROPOSED)	Average Hours Open to Public Per 48-hour Weekend (CURRENT)	Average Hours Open to Public Per 48-hour Weekend (PROPOSED)	Proposed # persons served per 120-hour business week (CURRENT)	Proposed # persons served per 120-hour business week (PROPOSED)	Proposed # persons served per 48-hour weekend (CURRENT)
115th Street	36662	29	0	0	29	6.5	10	43	43	7	7	1,662.7	1,662.7	270.7
Belmont	33061	34	0	0	34	6.5	10	47	47	7	7	2,130.7	2,130.7	317.3
Castle Hill	19067	28	0	0	28	4.5	10	43	43	7	7	1,605.3	1,605.3	261.3
George Bruce	38936	22	0	0	22	4.5	10	43	43	7	7	1,261.3	1,261.3	205.3
Harlem	9936	49	0	0	49	10	10	43	43	7	7	2,809.3	2,809.3	457.3
Huguenot Park	66672	16	0	0	16	1.5	10	43	43	7	7	917.3	917.3	149.3
Macomb's Bridge	12248	14	0	0	14	1.5	10	43	43	7	7	802.7	802.7	130.7
Morrisania	40390	24	0	0	24	1.5	10	43	43	7	7	1,376.0	1,376.0	224.0
Sedgwick	26240	41	0	0	41	4.5	10	43	43	7	7	2,350.7	2,350.7	382.7
South Beach	11589	26	0	0	26	1.5	10	43	43	7	7	1,490.7	1,490.7	242.7
Stapleton	19894	14	0	0	14	1.5	10	43	43	7	7	802.7	802.7	130.7
Van Cortlandt	19913	17	0	0	17	1.5	10	47	47	7	7	1,065.3	1,065.3	158.7
West Farms	35349	61	0	0	61	6.5	10	43	43	7	7	3,497.3	3,497.3	569.3
West New Brighton	24179	22	0	0	22	1.5	10	43	43	7	7	1,261.3	1,261.3	205.3
Woodlawn	7708	14	0	0			10	47	47	7	7	877.3	877.3	130.7
Woodstock	47654	27	0	0	27	1.5	10	43	43	7	7	1,548.0	1,548.0	252.0
Inwood	62575	33	0	0	33	10	10	43	43	7	7	1,892.0	1,892.0	308.0
Fort Washington	102710	39	0	0	39	10	10	43	43	7	7	2,236.0	2,236.0	364.0
Washington Heights	50402	30	0	0	30	10	10	43	43	7	7	1,720.0	1,720.0	280.0
Hamilton Grange	50555	40	0	0	40	10	10	43	43	7	7	2,293.3	2,293.3	373.3
Countee Cullen	57005	38	0	0	38	100	100	47	47	12	12		2,381.3	608.0
Aguilar	74224	52	0	0	52	10	10	43	43	7	7	2,981.3	2,981.3	485.3
Hamilton Fish	31065	25	0				10	43	43		7	1,433.3	1,433.3	233.3
Seward Park	43407	59	0	0	59	4.5	4.5	47	47	12	12	3,697.3	3,697.3	944.0
Chatham Square	34663	39	0	0	39	20	20	51	51	7	7	2,652.0	2,652.0	364.0
Tremont	18404	24	0	0	24	10	10	43	43	7	7	1,376.0	1,376.0	224.0
Grand Concourse	62130	60	0		60				47		12		3,760.0	960.0
High Bridge	50504	40	0	0	40	0	10	0	43	0	7	-	2,293.3	-
Melrose	54660	28	0				10				7	1,605.3	1,605.3	261.3
Hunts Point	42543	28	0	0			4.5	43	43		7	1,605.3	1,605.3	261.3
Port Richmond	22818	44	0		44		1.5		43		7	2,522.7	2,522.7	410.7
St. George	23794	76	0	0	76	20	20		55		14		5,573.3	1,418.7
Totals	: 1,230,957	1,093	-	-	1,093	9	13	43	44	7	8	63,188	65,481	11,584

	of Persons Served
Center Name	Proposed # persons served per 48-hour weekend (PROPOSED)
115th Street	270.7
Belmont	317.3
Castle Hill	261.3
George Bruce	205.3
Harlem	457.3
Huguenot Park	149.3
Macomb's Bridge	130.7
Morrisania	224.0
Sedgwick	382.7
South Beach	242.7
Stapleton	130.7
Van Cortlandt	158.7
West Farms	569.3
West New Brighton	205.3
Woodlawn	130.7
Woodstock	252.0
Inwood	308.0
Fort Washington	364.0
Washington Heights	280.0
Hamilton Grange	373.3
Countee Cullen	608.0
Aguilar	485.3
Hamilton Fish	233.3
Seward Park	944.0
Chatham Square	364.0
Tremont	224.0
Grand Concourse	960.0
High Bridge	373.3
Melrose	261.3
Hunts Point	261.3
Port Richmond	410.7
St. George	1,418.7
Totals:	11,957



Center Name	Organization	Address Line 1	City	State	Zip	Facility Type	Minority Serving Institution Type
Arvene Community Library	QBPL	312 Beach 54th Street	Queens	New York	11692	Library	N/A
Far Rockaway Community							
Library	QBPL	1637 Central Avenue	Queens	New York	11691	Library	N/A
Long Island City							
Community Library	QBPL	37-44 21st Street	Queens	New York	11101	Library	N/A
Central Library	QBPL	89-11 Merrick Boulevard	Queens	New York	11432	Library	N/A

			Ducedhead	Workstations			Broadband	Weekday Hou			irs Open to the	· · · · · · · · · · · · · · · · · · ·	nber of Persons	Modernal Number	of Domone Convod
· · · · · · · · · · · · · · · · · · ·			Broaubanu	workstations	1	Connection	Speed (MBps)	Put	SIIC	Pu	blic	Ser	ved	Weekend Number	of Persons Served
Center Name	Estimated # of Total Persons in facility's Service Area	Number of Broadban d Stations Available (CURRENT)	Number of Broadband Stations to be Replaced (PROPOSED)	be Added	Number of Broadband Workstations Available (PROPOSED)	Facility Broadband Connection Speed (CURRENT MBps)	Facility Broadband Connection Speed (PROPOSED MBps)		-	Open to Public Per 48-hour	Average Hours Open to Public Per 48-hour Weekend (PROPOSED)	Proposed # persons served per 120-hour business week (CURRENT)	Proposed # persons served per 120-hour business week (PROPOSED)	Proposed # persons served per 48-hour weekend (CURRENT)	Proposed # persons served per 48-hour weekend (PROPOSED)
Arvene Community Library	18,870	19	11	16	35	1.5	10	35	35	0	7 5	665	1,225	0	262.5
Far Rockaway Community															
Library	51,132	76	59	32	108	10	100	35	35	7.5	27	2,660	3,780	570	2916
Long Island City															
Community Library	35,455	37	31	16	53	10	100	35	60	7.5	17 5	1,295	3,180	277 5	927.5
Central Library	52,879	84	84	32	116	100	100	55	55	13.5	13 5	4,620	6,380	1134	1566
Totals:	158,336	216	185	96	312	30	78	40	46	7	16	9,240	14,565	1,982	5,672

Title: Easy Grants ID:

Center Name	Organization Address Line 1		City	State	Zip	Facility Type	Minority Serving Institution Type	
Cassidy Coles Senior Center	DFTA	125 Cassidy Place	Staten Island	New York	11301	Other Government Facility	N/A	
West Brighton Senior Center	DFTA	230 Broadway	Staten Island	New York	10310	Other Government Facility	N/A	
Elmhurst Jackson Heights Senior Center	DFTA	75-01 Broadway	Queens	New York	11373	Other Government Facility	N/A	
Carver Senior Center	DFTA	55 EAST 102ND STREET	Manhattan	New York	10029	Other Government Facility	N/A	
Corsi Senior Center	DFTA	307 EAST 116TH STREET	Manhattan	New York	10029	Other Government Facility	N/A	
East River Senior Center	DFTA	402 East 105th St	Manhattan	New York	10029	Other Government Facility	N/A	
East Harlem Coalition (JWJ Senior Center)		2205 First Ave	Manhattan	New York	10029	Other Government Facility	N/A	
Ridgewood Bushwick Senior Center	DFTA	319 Stanhope St	Brooklyn	New York	11237	Other Government Facility	N/A	
Diana Jones Senior Center	DFTA	9 Noll Street	Brooklyn	New York	11206	Other Government Facility	N/A	
PSS/Andrew Jackson Senior Center	DFTA	325 East 156th St	Bronx	New York	10451	Other Government Facility	N/A	
Jackie Robinson Senior Center	DFTA	1301 Amsterdam Avenue	Manhattan	New York	10027	Other Government Facility	N/A	
Jackson Senior Center	OATS	325 East 156th St	Bronx	New York	10451	Other Commun ty Support Organization	N/A	
RAIN Parkchester	DFTA	3103 Third Avenue	Bronx	New York	10451	Other Government Facility	N/A	
Castle Hill Senior Center	DFTA	625 Castle Hill Ave	Bronx	New York	10473	Other Government Facility	N/A	
Park Slope Armory	OATS	361 15th Street	Brooklyn	New York	11215	Other Commun ty Support Organization Other Commun ty	N/A	
SAGE Harlem	OATS	289 St. Nicholas Avenue	Manhattan	New York	10027	Support Organization Other Community	N/A	
Manhattan	DETA	120 W 106th St	Manhattan	New York	10025	Support Organization	N/A	
Stanley M. Isaacs Neighborhood Center		415 E. 93rd Street	Manhattan	New York	10128	Other Government Facility	N/A	
Frederick E. Samuel Senior Center	OATS	2401 Adam Clayton Powell Bl	Manhattan	New York	10030	Other Commun ty Support Organization	N/A	
Washington Lexington Senior Center	DFTA	1775 3rd Avenue	Manhattan	New York	10029	Other Government Facility	N/A	
Shore Hill Housing / Lutheran Family Services	OATS	9000 Shore Road	Brooklyn	New York	11209	Other Commun ty Support Organization	N/A	
HANAC/ Ravenswood.	DFTA	34-35A 12th St	Queens	New York	11106	Other Government Facility	N/A	
OATS Center	OATS	127 West 24th	Manhattan	New York	10011	Other Commun ty Support Organization	N/A	
Neighborhood SHOPP Casa	DFTA	910 E. 172ND ST		New York	10460	Other Government Facility	N/A	

		Broadband Workstations		Facility Broadband Weeko Connection Speed (MBps)			ay Hours Open to the Week		eekend Hours Open to the Public		Weekday Number of Persons Served			
Center Name	Estimated # of Total Persons in facility's Service Area	Number of Broadband Stations Available (CURRENT)	Number of Broadband Stations to be Replaced (PROPOSED)	Number of Broadband Stations to be Added (PROPOSED)	Number of Broadband Workstations Available (PROPOSED)	Facility Broadband Connection Speed (CURRENT MBps)	Facility Broadband Connection Speed (PROPOSED MBps)	Average Hours Open to Public Per 120-hour Business Week (CURRENT)	Average Hours Open to Public Per 120-hour Business Week (PROPOSED)	Average Hours Open to Public Per 48-hour Weekend (CURRENT)	Average Hours Open to Public Per 48-hour Weekend (PROPOSED)	Proposed # persons served per 120-hour business week (CURRENT)	Proposed # persons served per 120-hour business week (PROPOSED)	Weekend Number Proposed # persons served per 48-hour weekend (CURRENT)
Cassidy Coles Senior														
Center	26826	0	0	12	12	0	25	2	40	0	0	-	480.0	-
West Brighton Senior	26828	2	2	10	12	10	25	40	40	0	0	80.0	480.0	
Center Elmhurst Jackson Heights	20020	2	2	10	12	10	25	40	40	0	0	80.0	480.0	· · · ·
Senior Center	15819	0	0	12	12	0	25	10	40	0	0	_	480.0	-
Carver Senior Center														
	18243	5	5	7	12	10	25	15	40	0	0	75.0	480.0	-
Corsi Senior Center	18243	3	3	9	12	7	25	15	40	0	0	45.0	480.0	-
East River Senior Center	18243	0	0	12	12	0	25	20	40	0	0	-	480.0	-
East Harlem Coalition (JWJ														
Senior Center)	18243	15	15	0	15	7	25	10	40	0	0	150.0	600.0	-
Ridgewood Bushwick Senior Center	12907	10	10	2	12	7	25	40	40	0	0	400.0	480.0	
Diana Jones Senior Center	12907	10	10	2	12	/	25	40	40	0	0	400.0	480.0	· · · ·
biana sones senior center	12907	6	6	6	12	10	25	15	40	0	0	90.0	480.0	-
PSS/Andrew Jackson														
Senior Center	15126	9	9	3	12	10	25	10	40	0	0	90.0	480.0	-
Jackie Robinson Senior														
Center	18034	0	0	12	12	0	25	2	40	0	0	-	480.0	-
Jackson Senior Center	14520	10	10	2	12	7	25	20	40	0	0	200.0	480.0	-
RAIN Parkchester	26199	10	10	2	12	10	25	10	40	0	0	100.0	480.0	-
Castle Hill Senior Center	26199	10	10	2	12	10	25	15	40	0	0	150.0	480.0	-
Park Slope Armory	14263	0	0	12	12	0	25	0	40	0	0	-	480.0	
SAGE Harlem	19414	0	0	12	12	0	25	0	40	0	0	-	480.0	
Jewish Home Lifecare														
Manhattan	41648	12	12	0	12	10	25	0	40	0	0	-	480.0	-
Stanley M. Isaacs Neighborhood Center	44443	12	12	0	12	7	25	0	40	0	0	-	480.0	
Frederick E. Samuel Senior Center	14914	6	6	3	9	7	25	40	40	0	0	240.0	360.0	-
Washington Lexington														
Senior Center	17742	10	10	2	12	10	25	0	40	0	0	-	480.0	-
Shore Hill Housing / Lutheran Family Services	25611	9	9	3	12		25	0	40		0		480.0	
HANAC/ Ravenswood.	31857	10		3	12	10	25	40		0	0	- 400.0	480.0	
OATS Center	20281	0	0	24		0	25	40	40	0	0		960.0	
Neighborhood SHOPP Casa				24	10					0	0	100.0		
Boricua Totals:	16541 515,051	10 149	10	151	300	6	25 25	40 14	40 40	- 0	- 0	400.0 2,420	480.0 12,000	-

	of Persons Served
Center Name	Proposed # persons served per 48-hour weekend (PROPOSED)
Cassidy Coles Senior Center	-
West Brighton Senior Center	-
Elmhurst Jackson Heights	
Senior Center Carver Senior Center	-
Corsi Senior Center	-
East River Senior Center	
East Harlem Coalition (JWJ Senior Center)	-
Ridgewood Bushwick Senior Center	-
Diana Jones Senior Center	
PSS/Andrew Jackson	-
Senior Center Jackie Robinson Senior	-
Center Jackson Senior Center	-
RAIN Parkchester	-
Castle Hill Senior Center	
Park Slope Armory	-
SAGE Harlem	-
Jewish Home Lifecare Manhattan	-
Stanley M. Isaacs Neighborhood Center	_
Frederick E. Samuel Senior Center	_
Washington Lexington Senior Center	
Shore Hill Housing /	
Lutheran Family Services	-
HANAC/ Ravenswood.	-
OATS Center	-
Neighborhood SHOPP Casa Boricua	-
Totals:	-

Title: Easy Grants ID:

Center Name	Organization	Address Line 1	City	State	Zip	Facility Type	Minority Serving Institution Type	
St. Mary's Recreation	Parks					Other Government		
Center		East 145th Street & St. Ann's	Bronx	New York	10455	Facility	N/A	
Brownsville Recreation Center	Parks	1555 Linden Blvd & Christoph	Brooklyn	New York	11212	Other Government Facility	N/A	
	Parks	1999 Einden biva a einistoph	DIOORIYII	NCW TORK	11212	Other Government	1977	
Center	i and	35 West 134th Street btw Ler	Manhattan	New York	10037	Facility	N/A	
Jackie Robinson Recreation	Parks					Other Government		
Center		85 Bradhurst Ave btw West 14	Manhattan	New York	10030	Facility	N/A	
ARROW Recreation Center	Parks	35-30 35th Street	Queens	New York	11103	Other Government Facility	N/A	
Cromwell/Faber	Parks					Other Government		
Recreation Center		Pier 6 at Murray Hulbert Ave	Staten Island	New York	10301	Facility	N/A	
St. Johns	Parks	1251 Prospect Place	Brooklyn	New York	11213	Other Government Facility	N/A	
Chelsea	Parks	430 West 25th Street	Manhattan	New York	10010	Other Government Facility	N/A	
Al Smith	Parks	80 Catherine Street	Manhattan	New York	10038	Other Government Facility	N/A	
Ham Fish	Parks	128 Pitt Street	Manhattan	New York	10002	Other Government Facility	N/A	
Al Oerter	Parks	131-40 Fowler Avenue	Queens	New York	11355	Other Government Facility	N/A	

			Broadband V	Vorkstations			roadband Speed (MBps)	Weekday Hou Pul	rs Open to the blic		irs Open to the blic	Weekday Num Serv		Weekend Number	of Persons Served
Center Name	Estimated # of Total Persons in facility's Service Area	Number of Broadband Stations Available (CURRENT)	Number of Broadband Stations to be Replaced (PROPOSED)	Number of Broadband Stations to be Added	Number of Broadband Workstations Available (PROPOSED)	Facility Broadband Connection Speed (CURRENT MBps)	Facility Broadband Connection Speed (PROPOSED MBps)	Average Hours	Average Hours	Average Hours	Average Hours Open to Public Per 48-hour Weekend (PROPOSED)	Proposed # persons served per 120-hour business week (CURRENT)	Proposed # persons served per 120-hour business week (PROPOSED)	Proposed # persons served per 48-hour weekend (CURRENT)	Proposed # persons served per 48-hour weekend (PROPOSED)
St. Mary's Recreation															
Center	82,159	18	18	2	20	0 768	10	40	72	0	8	720	1440	0	160
Brownsville Recreation															
Center	85,343	16	16	4	20	0 768	10	55	72	8	8	880	1440	128	160
Hansborough Recreation															
Center	107,109	15	15	1	16	0 768	10	58	72	8	8	870	1152	120	128
Jackie Robinson Recreation															
Center	107,109	13	13	2	15	0 768	10	58	72	7	8	754	1080	91	120
ARROW Recreation Center	211,220	15	15	0	15	0 768	10	40	72	0	8	600	1080	0	120
Cromwell/Faber															
Recreation Center	162,609	16	16	0	16	0 768	10	40	72	0	8	640	1152	0	128
St. Johns	96,076	36	36	0	36	0 768	10	40	72	0	8	1440	2592	0	288
Chelsea	87,479	16	16	0	16	0 768	10	68	72	7	8	1088	1152	112	128
Al Smith	164,407	12	12	0	12	0 768	10	35	72	7	8	420	864	84	96
Ham Fish	164,407	21	21	1	22	0 768	10	40	72	7	8	840	1584	147	176
Al Oerter	211,220	20	20	0	20	0 768	10	43	72	7	8	860	1440	140	160
Totals:	1,479,138	198	198	10	208	1	10	47	72	5	8	9,112	14,976	822	1,664

BTOP Public Computer Centers Detail Template



Center Name	Organization	Address Line 1	City	State	Zip	Facility Type	Minority Serving Institution Type
Adams Houses Community							
Center	NYCHA	755 East 152 Street	Bronx	New York	10455	Public Housing	N/A
Butler Community Center	NYCHA	1368 Webster Avenue	Bronx	New York	10456	Public Housing	N/A
Stuyvesant Gardens Commi	NYCHA	214 Stuyvesant Place	Brooklyn	New York	11221	Public Housing	N/A
Hope Gardens Community	NYCHA	422 Central Avenue	Brooklyn	New York	11221	Public Housing	N/A
Van Dyke Community Cente	NYCHA	392 Blake Avenue	Brooklyn	New York	11212	Public Housing	N/A
Manhattanville Houses Cor	NYCHA	530 West 133 Street	Manhattan	New York	10027	Public Housing	N/A
King Towers Community Ce	NYCHA	2 West 115 Street	Manhattan	New York	10026	Public Housing	N/A
Beach 41st Houses Commu	NYCHA	426 Beach 40th Street	Queens	New York	11691	Public Housing	N/A
Carver Houses Community	NYCHA	1445 Madison Avenue	Manhattan	New York	10029	Public Housing	N/A
Woodside Houses Commun		50-19 Broadway	Queens	New York	11377	Public Housing	N/A
Hammel Houses Communit	NYCHA	81-44 Rockaway Beach Blvd	Queens	New York	11693	Public Housing	N/A
Richmond Terrace Commun	NYCHA	71 Jersey Street	Staten Island	New York	10301	Public Housing	N/A
West Brighton Community	NYCHA	230 Broadway	Staten Island	New York	10310	Public Housing	N/A

Totals:

			Broadband \	Norkstations			Broadband Speed (MBps)	Weekday Hou Pul			urs Open to the blic		ber of Persons ved	Weekend Number	r of Persons Served
Center Name	Estimated # of Total Persons in facility's Service Area	Number of Broadband Stations Available (CURRENT)	Number of Broadband Stations to be Replaced (PROPOSED)	Number of Broadband Stations to be Added (PROPOSED)	Number of Broadband Workstations Available (PROPOSED)	Facility Broadband Connection Speed (CURRENT MBps)	Facility Broadband Connection Speed (PROPOSED MBps)	Average Hours Open to Public Per 120-hour Business Week (CURRENT)	Average Hours Open to Public Per 120-hour Business Week (PROPOSED)	Average Hours Open to Public Per 48-hour Weekend (CURRENT)	Average Hours Open to Public Per 48-hour Weekend (PROPOSED)	Proposed # persons served per 120-hour business week (CURRENT)	Proposed # persons served per 120-hour business week (PROPOSED)	Proposed # persons served per 48-hour weekend (CURRENT)	Proposed # persons served per 48-hour weekend (PROPOSED)
Adams Houses Community															
Center	84,506	15	0	15	30	3	7	40	40	0	10	300	600	0	150
Butler Community Center	72,931	0	0	7	7	0	7	40	40	0	10 10		140		35
Stuyvesant Gardens Commu Hope Gardens Community	144,828 105,229	0	0	5	10	0	7	40	40	0	10		200		50
Van Dyke Community Cente	,		0	10	22		7	40	40	0	10	-			110
Manhattanville Houses Cor	,			0	22	3	7	40	40	0	10				130
King Towers Community Ce	,			5	15	3	7	40	40	0	10				75
Beach 41st Houses Commu	108,327		0	18	24	0	7	40	40	0	10				120
Carver Houses Community	120,466		0	20	35	0	7	40	40	0	10				175
Woodside Houses Commun	212,577			0	12	3	7	40	40	0	10	240			60
Hammel Houses Communit	108,680	10	0	1	11	0	7	40	40	0	10	200	220	0	55
Richmond Terrace Commun	163,980	0	0	5	5	0	7	40	40	0	10	0	100	0	25
West Brighton Community	164,023	5	0	5	10	3	7	40	40	0	10	100	200	0	50
Totals:	1,597,407	121	-	91	212	1	7	40	40	-	10	2,420	4,240	-	1,060

Center Name	Organization
Arvene Community Library	QBPL
Far Rockaway Community Library	QBPL
Long Island City Community Library	QBPL
Central Library	QBPL
St. Mary's Recreation Center	Parks
Brownsville Recreation Center	Parks
Hansborough Recreation Center	Parks
Jackie Robinson Recreation Center	Parks
ARROW Recreation Center	Parks
Cromwell/Faber Recreation Center	Parks
St. Johns	Parks
Chelsea	Parks
Al Smith	Parks
Ham Fish	Parks
Al Oerter	Parks
115th Street	NYPL
Belmont	NYPL
Castle Hill	NYPL
George Bruce	NYPL
Harlem	NYPL
Huguenot Park	NYPL
Macomb's Bridge	NYPL
Morrisania	NYPL
Sedgwick	NYPL
South Beach	NYPL
Stapleton	NYPL
Van Cortlandt	NYPL
West Farms	NYPL
West New Brighton	NYPL
Woodlawn	NYPL
Woodstock	NYPL
Inwood	NYPL
Fort Washington	NYPL
Washington Heights	NYPL
Hamilton Grange	NYPL
Countee Cullen	NYPL
Aguilar	NYPL
Hamilton Fish	NYPL
Seward Park	NYPL
Chatham Square	NYPL
Tremont	NYPL
Grand Concourse	NYPL
High Bridge	NYPL
Melrose	NYPL
Hunts Point	NYPL
Port Richmond	NYPL

St. George	NYPL
Adams Houses Community Center	NYCHA
Butler Community Center	NYCHA
Stuyvesant Gardens Community Center	NYCHA
Hope Gardens Community Center	NYCHA
Van Dyke Community Center	NYCHA
Manhattanville Houses Community Center	NYCHA
King Towers Community Center	NYCHA
Beach 41st Houses Community Center	NYCHA
Carver Houses Community Center	NYCHA
Woodside Houses Community Center	NYCHA
Hammel Houses Community Center	NYCHA
Richmond Terrace Community Center	NYCHA
West Brighton Community Center	NYCHA
Central Library Information Commons	BPL
Brownsville	BPL
Bushwick	BPL
DeKalb	BPL
Macon	BPL
Marcy	BPL
Saratoga	BPL
Stone Avenue	BPL
Washington Irving	BPL
Cassidy Coles Senior Center	DFTA
West Brighton Senior Center	DFTA
Elmhurst Jackson Heights Senior Center	DFTA
Carver Senior Center	DFTA
Corsi Senior Center	DFTA
East River Senior Center	DFTA
East Harlem Coalition (JWJ Senior Center)	DFTA
Ridgewood Bushwick Senior Center	DFTA
Diana Jones Senior Center	DFTA
PSS/Andrew Jackson Senior Center	DFTA
Jackie Robinson Senior Center	DFTA
Jackson Senior Center	OATS
RAIN Parkchester	DFTA
Castle Hill Senior Center	DFTA
Park Slope Armory	OATS
SAGE Harlem	OATS
Jewish Home Lifecare Manhattan	OATS
Stanley M. Isaacs Neighborhood Center	DFTA
Frederick E. Samuel Senior Center	OATS
Washington Lexington Senior Center	DFTA
Shore Hill Housing / Lutheran Family Services	OATS
HANAC/ Ravenswood.	DFTA
OATS Center	OATS
Neighborhood SHOPP Casa Boricua	DFTA

Totals:		0
	0	0
	0	0
	0	0
	0	0

Address Line 1	City
312 Beach 54th Street	Queens
1637 Central Avenue	Queens
37-44 21st Street	Queens
89-11 Merrick Boulevard	Queens
East 145th Street & St. Ann's Avenue	Bronx
1555 Linden Blvd & Christopher Street	Brooklyn
35 West 134th Street btw Lenox and 5th Aves	Manhattan
85 Bradhurst Ave btw West 146th & 147th	Manhattan
35-30 35th Street	Queens
Pier 6 at Murray Hulbert Ave (off Bay and Hannah Street)	Staten Island
1251 Prospect Place	Brooklyn
430 West 25th Street	Manhattan
80 Catherine Street	Manhattan
128 Pitt Street	Manhattan
131-40 Fowler Avenue	Queens
203 WEST 115 STREET	Manhattan
610 EAST 186 STREET	Bronx
947 Castle Hill Avenue	Bronx
518 WEST 125 STREET	Manhattan
9 WEST 124 STREET	Manhattan
830 Huguenot Avenue	Staten Island
2650 ADAM CLAYTON POWELL JR BOULEVARD	Manhattan
610 EAST 169 STREET	Bronx
1701 MARTIN LUTHER KING JR BOULEVARD	Bronx
21-25 Robin Road	Staten Island
132 CANAL STREET	Staten Island
3874 Sedgwick Avenue	Bronx
2085 HONEYWELL AVENUE	Bronx
976 CASTLETON AVENUE	Staten Island
4355 Katonah Avenue	Bronx
761 EAST 160 STREET	Bronx
4790 Broadway	Manhattan
535 West 179th Street	Manhattan
1000 St. Nicholas Avenue	Manhattan
503 West 145th Street	Manhattan
104 West 136th Street	Manhattan
174 East 110th Street	Manhattan
415 East Houston Street	Manhattan
192 East Broadway	Manhattan
33 East Broadway	Manhattan
1866 Washington Avenue	Bronx
155 East 173rd Street	Bronx
78 West 168th Street	Bronx
910 Morris Avenue	Bronx
877 Southern Boulevard	Bronx
75 Bennett Street	Staten Island

5 Central Avenue	Staten Island
755 East 152 Street	Bronx
1368 Webster Avenue	Bronx
214 Stuyvesant Place	Brooklyn
422 Central Avenue	Brooklyn
392 Blake Avenue	Brooklyn
530 West 133 Street	Manhattan
2 West 115 Street	Manhattan
426 Beach 40th Street	Queens
1445 Madison Avenue	Manhattan
50-19 Broadway	Queens
81-44 Rockaway Beach Blvd.	Queens
71 Jersey Street	Staten Island
230 Broadway	Staten Island
10 Grand Army Plaza	Brooklyn
61 Glenmore Avenue	Brooklyn
340 Bushwick Avenue	Brooklyn
790 Bushwick Avenue	Brooklyn
361 Lewis Avenue	Brooklyn
617 Dekalb Avenue	Brooklyn
8 Thomas S. Boyland Street	Brooklyn
581 Mother Gaston Boulevard	Brooklyn
360 Irving Avenue	Brooklyn
125 Cassidy Place	Staten Island
230 Broadway	Staten Island
75-01 Broadway	Queens
55 EAST 102ND STREET	Manhattan
307 EAST 116TH STREET	Manhattan
402 East 105th St	Manhattan
2205 First Ave	Manhattan
319 Stanhope St	Brooklyn
9 Noll Street	Brooklyn
325 East 156th St	Bronx
1301 Amsterdam Avenue	Manhattan
325 East 156th St	Bronx
3103 Third Avenue	Bronx
625 Castle Hill Ave	Bronx
361 15th Street	Brooklyn
289 St. Nicholas Avenue	Manhattan
120 W 106th St	Manhattan
415 E. 93rd Street	Manhattan
2401 Adam Clayton Powell Blvd.	Manhattan
1775 3rd Avenue	Manhattan
9000 Shore Road	Brooklyn
34-35A 12th St	Queens
127 West 24th	Manhattan
910 E. 172ND ST	Bronx

0	0
0	0
0	0
0	0
0	0

State	Zip	Facility Type
New York	•	Library
New York	11691	Library
New York		Library
New York		Library
New York	10455	Other Government Facility
New York	11212	Other Government Facility
New York	10037	Other Government Facility
New York	10030	Other Government Facility
New York	11103	Other Government Facility
New York	10301	Other Government Facility
New York	11213	Other Government Facility
New York	10010	Other Government Facility
New York	10038	Other Government Facility
New York		Other Government Facility
New York		Other Government Facility
New York	10026	
New York	10458	· · ·
New York		Library
New York	10027	Library
New York	10027	· · ·
New York		Library
New York	10039	Library
New York	10456	
New York	10453	
New York		Library
New York	10304	
New York		Library
New York	10460	•
New York	10310	
New York		Library
New York	10456	· ·
New York		Library
New York	10302	Library

New York		Library
New York		Public Housing
New York	10027	Public Housing
New York	10026	Public Housing
New York	11691	Public Housing
New York	10029	Public Housing
New York	11377	Public Housing
New York	11693	Public Housing
New York	10301	Public Housing
New York	10310	Public Housing
New York	11238	Library
New York	11212	Library
New York	11206	Library
New York	11221	Library
New York	11233	Library
New York	11216	Library
New York	11233	Library
New York	11212	Library
New York	11237	Library
New York	11301	Other Government Facility
New York		Other Government Facility
New York	11373	Other Government Facility
New York	10029	Other Government Facility
New York	10029	Other Government Facility
New York	10029	Other Government Facility
New York	10029	Other Government Facility
New York	11237	Other Government Facility
New York		Other Government Facility
New York	10451	Other Government Facility
New York		Other Government Facility
New York	10451	Other Community Support Organization
New York	10451	Other Government Facility
New York		Other Government Facility
New York		Other Community Support Organization
New York		Other Community Support Organization
New York		Other Community Support Organization
New York		Other Government Facility
New York		Other Community Support Organization
New York		Other Government Facility
New York		Other Community Support Organization
New York		Other Government Facility
New York		Other Community Support Organization
New York		Other Government Facility
	10+00	other obvernment rudnity

0	0	0
0	0	0
0	0	0
0	0	0
0	0	0

Minority Serving Institution Type	Estimated # of Total Persons in facility's Service Area
N/A	18,870.0
N/A	51,132.0
N/A	35,455.0
N/A	52,879.0
N/A	82,159.0
N/A	85,343.0
N/A	107,109.0
N/A	107,109.0
N/A	211,220.0
N/A	162,609.0
N/A	96,076.0
N/A	87,479.0
N/A	164,407.0
N/A	164,407.0
N/A	211,220.0
N/A	36,662.0
N/A	33,061.0
N/A	19,067.0
N/A	38,936.0
N/A	9,936.0
N/A	66,672.0
N/A	12,248.0
N/A	40,390.0
N/A	26,240.0
N/A	11,589.0
N/A	19,894.0
N/A	19,913.0
N/A	35,349.0
N/A	24,179.0
N/A	7,708.0
N/A	47,654.0
N/A	62,575.0
N/A	102,710.0
N/A	50,402.0
N/A	50,555.0
N/A	57,005.0
N/A	74,224.0
N/A	31,065.0
N/A	43,407.0
N/A	34,663.0
N/A	18,404.0
N/A	62,130.0
N/A N/A	50,504.0
N/A N/A	54,660.0
N/A	42,543.0
N/A	22,818.0

N/A	23,794.0
N/A	84,506.0
N/A	72,931.0
N/A	144,828.0
N/A	105,229.0
N/A	86,946.0
N/A	114,480.0
N/A	110,434.0
N/A	110,434.0
N/A	120,466.0
	212,577.0
N/A N/A	108,680.0
N/A	163,980.0
N/A	164,023.0
N/A	2,556,598.0
N/A	31,661.0
N/A	31,267.0
N/A	42,369.0
N/A	40,448.0
N/A	44,594.0
N/A	43,254.0
N/A	41,252.0
N/A	58,081.0
N/A	26,826.0
N/A	26,828.0
N/A	15,819.0
N/A	18,243.0
N/A	12,907.0
N/A	12,907.0
N/A	15,126.0
N/A	18,034.0
N/A	14,520.0
N/A	26,199.0
N/A	26,199.0
N/A	14,263.0
N/A	19,414.0
N/A	41,648.0
N/A	44,443.0
N/A	14,914.0
N/A	17,742.0
N/A	25,611.0
N/A	31,857.0
N/A	20,281.0
N/A	16,541.0

0	7,870,413.0
0	-
0	-
0	-
0	-

nber of Broadband Stations Avai	
	19
	76
	37
	84
	18
	16
	15
	13
	15
	16
	36
	16
	12
	22
	20
	29
	34
	28
	22
	49
	10
	14
	24
	4:
	20
	14
	1
	63
	22
	14
	27
	33
	39
	30
	40
	38
	52
	25
	59
	39
	24
	60
	4(
	28
	28
	44

76.0
 15.0
-
-
-
22.0
26.0
10.0
6.0
15.0
12.0
10.0
 -
5.0
27.0
 12.0
7.0
11.0
18.0
17.0 9.0
9.0
10.0
-
 2.0
-
5.0
3.0
-
15.0
10.0
6.0
9.0
 -
10.0
 10.0
 10.0
 -
-
12.0
12.0
 6.0
 10.0
9.0
10.0
 -
10.0

1,905.0 -

-

Number of Broadband Stations to be Replaced (PROPOSED)	
	11.0
	59.0
	31.0
	84.0
	18.0
	16.0
	15.0
	13.0
	15.0
	16.0
	36.0
	16.0
	12.0
	21.0
	20.0
	-
	-
	-
	-
	-
	-
	-
	-
	-
	-
	-
	-
	-
	-
	-
	-
	-
	_
	-
	-
	-
	-
	_
	-
	-
	-
	-
	-
	-
	-

-
-
-
-
-
-
-
-
-
-
-
-
-
27.0
-
-
_
-
-
-
-
-
2.0
-
5.0
3.0
-
15.0
10.0
6.0
9.0
-
10.0
10.0
10.0
-
-
12.0
12.0
6.0
10.0
11111
9.0
9.0
9.0 10.0

559.0 -

-

-

.

umber of Broadband Stations to be Added (PRO	POSED)
· · ·	16.0
	32.0
	16.0
	32.0
	2.0
	4.0
	1.0
	2.0
	-
	-
	-
	-
	-
	1.0
	-
	-
	-
	_
	_
	_
	_
	_
	-
	-
	_
	_
	_
	-
	_
	-
	-
	-
	-
	-
	-
	-
	-
	-
	-
	-
	-
	-
	-

- 15.0
7.0 5.0
10.0
-
-
5.0
18.0 20.0
- 1.0
5.0
5.0
45.0 10.0
10.0
10.0
15.0
10.0
15.0
10.0
15.0
12.0
10.0
12.0
7.0
9.0
12.0
-
2.0
6.0
3.0
12.0
2.0
2.0
2.0
12.0
12.0
-
-
3.0
2.0
3.0
2.0
24.0
2.0

488.0

-

Number of Broadband Workstations Availal	ble (PROPOSED)
	35.0
	108.0
	53.0
	116.0
	20.0
	20.0
	16.0
	15.0
	15.0
	16.0
	36.0
	16.0
	12.0
	22.0
	20.0
	29.0
	34.0
	28.0
	22.0
	49.0
	16.0
	14.0
	24.0
	41.0
	26.0
	14.0 17.0
	61.0
	22.0
	14.0
	27.0
	33.0
	39.0
	30.0
	40.0
	38.0
	52.0
	25.0
	59.0
	39.0
	24.0
	60.0
	40.0
	28.0
	28.0
	44.0

76.0
76.0
30.0
7.0
5.0
10.0
22.0
26.0
 15.0
 24.0
 35.0
12.0
11.0
5.0
10.0
72.0
22.0
17.0
21.0
33.0
27.0
24.0
26.0
26.0
12.0
12.0
12.0
12.0
12.0
12.0
15.0
12.0
12.0
12.0
12.0
12.0
12.0
12.0
12.0
12.0
12.0
12.0
9.0
12.0
12.0
12.0
24.0
12.0

2,393.0

-

Facility Broadband Connection Speed (CURREN	NT MBps)
	1.5
	10.0
	10.0
	100.0
	0.8
	0.8
	0.8
	0.8
	0.8
	0.8
	0.8
	0.8
	0.8
	0.8
	0.8
	6.5
	6.5
	4.5
	4.5
	10.0
	1.5
	1.5
	1.5
	4.5
	1.5
	1.5
	1.5
	6.5
	1.5
	4.5
	1.5
	10.0
	10.0
	10.0
	10.0
	100.0
	10.0
	10.0
	4.5
	20.0
	10.0
	10.0
	-
	10.0
	4.5
	1.5

20.0
3.0
-
-
3.0
-
3.0
3.0
-
-
3.0
 -
 -
3.0
155.0
155.0
155.0
155.0
155.0 155.0
 155.0
 155.0
 155.0
 -
10.0
 -
10.0
7.0
-
7.0
7.0
10.0
10.0
-
7.0
 10.0
10.0
 -
 -
10.0
7.0
7.0
 10.0
 7.0 10.0
 -
 - 7.0
7.0

21.4

_

- -
 - -

acility Broadband Connection Speed (PI	
	10.0
	100.0
	100.0
	100.0
	10.0
	10.0
	10.0
	10.0
	10.0
	10.0
	10.0
	10.0
	10.0
	10.0
	10.0
	10.0
	10.0
	10.0
	10.0
	10.0
	10.0
	10.0
	10.0
	10.0
	10.0
	10.0
	10.0
	10.0
	10.0
	10.0
	10.0
	10.0
	10.0
	10.0
	10.0
	100.0
	10.0
	10.0
	4.5
	20.0
	10.0
	10.0
	10.0
	10.0
	4.5
	1.5

20.0
7.0
7.0
7.0
7.0
7.0
7.0
7.0
7.0
7.0
7.0
7.0
7.0
7.0
1,000.0
233.0
233.0
233.0
233.0
233.0
233.0
233.0
233.0
25.0
25.0
25.0
25.0
25.0
25.0
25.0
25.0
25.0
25.0
25.0
25.0
25.0
25.0
25.0
25.0
25.0
25.0
25.0
25.0
25.0
25.0
25.0
25.0

47.2

-

-

Average Hours Open to Public Per 120-hour Business Week (CURRENT)	
	35.0
	35.0
	35.0
	55.0
	40.0
	55.0
	58.0
	58.0
	40.0
	40.0
	40.0
	68.0
	35.0
	40.0
	43.0
	43.0
	47.0
	43.0
	43.0
	43.0
	43.0
	43.0
	43.0
	43.0
	43.0
	43.0 47.0
	43.0
	43.0
	47.0
	43.0
	43.0
	43.0
	43.0
	43.0
	47.0
	43.0
	43.0
	47.0
	51.0
	43.0
	47.0
	-
	43.0
	43.0
	43.0

55.0 40.0 40.0 40.0 40.0 40.0 40.0 40.0 40.0 40.0 40.0 40.0 40.0 40.0 40.0 40.0 40.0 40.0 40.0 40.0 40.0 40.0 40.0 40.0 40.0 40.0 40.0 54.0 36.0 36.0 36.0 36.0 36.0 36.0 36.0 36.0 36.0 36.0 36.0 36.0 36.0 36.0 36.0 36.0 36.0 36.0 36.0 36.0 36.0 36.0 36.0 36.0 <t< th=""><th></th></t<>	
40.0 40.0 40.0 40.0 40.0 40.0 40.0 40.0 40.0 40.0 40.0 40.0 40.0 40.0 40.0 40.0 40.0 40.0 40.0 40.0 40.0 40.0 54.0 36.0 36.0 36.0 36.0 36.0 36.0 36.0 36.0 36.0 36.0 36.0 36.0 36.0 36.0 36.0 36.0 36.0 36.0 36.0 36.0 36.0 36.0 36.0 36.0 36.0 36.0 36.0 36.0 36.0 <t< td=""><td></td></t<>	
40.0 40.0 40.0 40.0 40.0 40.0 40.0 40.0 40.0 40.0 40.0 40.0 40.0 40.0 40.0 40.0 40.0 40.0 40.0 40.0 40.0 54.0 36.0 36.0 36.0 36.0 36.0 36.0 36.0 36.0 36.0 36.0 36.0 36.0 36.0 36.0 36.0 36.0 36.0 36.0 36.0 36.0 36.0 36.0 36.0 36.0 36.0 36.0 36.0 36.0 36.0 36.0 <t< td=""><td></td></t<>	
40.0 40.0 40.0 40.0 40.0 40.0 40.0 40.0	40.0
40.0 40.0 40.0 40.0 40.0 40.0 40.0 40.0	40.0
40.0 40.0 40.0 40.0 40.0 40.0 40.0 40.0	40.0
40.0 40.0 40.0 40.0 40.0 40.0 40.0 40.0	40.0
40.0 40.0 40.0 40.0 40.0 40.0 40.0 40.0	40.0
40.0 40.0 40.0 40.0 40.0 40.0 40.0 40.0	
40.0 40.0 40.0 40.0 40.0 40.0 54.0 36.0 36.0 36.0 36.0 36.0 36.0 36.0 36	
40.0 40.0 40.0 40.0 40.0 40.0 40.0 54.0 36.0 36.0 36.0 36.0 36.0 36.0 36.0 36	
40.0 40.0 40.0 40.0 40.0 54.0 36.0 36.0 36.0 36.0 36.0 36.0 36.0 36	
40.0 40.0 40.0 54.0 36.0 36.0 36.0 36.0 36.0 36.0 36.0 36	
40.0 54.0 36.0 36.0 36.0 36.0 36.0 36.0 36.0 36	
54.0 36.0 36.0 36.0 36.0 36.0 36.0 36.0 36.0 36.0 36.0 36.0 36.0 36.0 36.0 36.0 36.0 36.0 36.0 36.0 36.0 36.0 36.0 36.0 36.0 36.0 36.0 36.0 36.0 36.0 36.0 36.0 36.0 36.0 36.0 36.0 36.0 36.0 36.0 36.0 36.0 36.0 36.0 36.0 36.0 36.0 36.0 36.0 36.0 36.0 36.0 36.0 <t< td=""><td></td></t<>	
36.0 36.0 36.0 36.0 36.0 36.0 36.0 36.0 36.0 36.0 36.0 36.0 36.0 36.0 36.0 36.0 36.0 36.0 36.0 36.0 36.0 36.0 36.0 36.0 36.0 36.0 36.0 36.0 36.0 36.0 36.0 36.0 36.0 36.0 36.0 36.0 36.0 36.0 36.0 36.0 36.0 36.0 36.0 36.0 36.0 36.0 36.0 36.0 36.0 36.0 36.0 36.0 <t< td=""><td></td></t<>	
36.0 36.0 36.0 36.0 36.0 36.0 36.0 36.0 36.0 36.0 36.0 36.0 36.0 36.0 36.0 36.0 36.0 36.0 36.0 36.0 36.0 36.0 36.0 36.0 36.0 36.0 36.0 36.0 36.0 36.0 36.0 36.0 36.0 36.0 36.0 36.0 36.0 36.0 36.0 36.0 36.0 36.0 36.0 36.0 36.0 36.0 36.0 36.0 36.0 36.0 36.0 36.0 <t< td=""><td></td></t<>	
36.0 36.0 36.0 36.0 36.0 36.0 36.0 36.0 36.0 36.0 36.0 36.0 36.0 36.0 36.0 36.0 36.0 36.0 36.0 36.0 36.0 36.0 36.0 36.0 36.0 36.0 36.0 36.0 36.0 36.0 36.0 36.0 36.0 36.0 36.0 36.0 36.0 36.0 36.0 36.0 36.0 36.0 36.0 36.0 36.0 36.0 36.0 36.0 36.0 36.0 36.0 36.0 <t< td=""><td></td></t<>	
36.0 36.0 36.0 36.0 36.0 36.0 36.0 36.0 36.0 36.0 36.0 36.0 36.0 36.0 36.0 36.0 36.0 36.0 36.0 36.0 36.0 36.0 36.0 36.0 36.0 36.0 36.0 36.0 36.0 36.0 36.0 36.0 36.0 36.0 36.0 36.0 36.0 36.0 36.0 36.0 36.0 36.0 36.0 36.0 36.0 36.0 36.0 36.0 36.0 36.0 36.0 36.0 <t< td=""><td></td></t<>	
36.0 36.0 36.0 36.0 36.0 36.0 36.0 36.0 36.0 36.0 36.0 36.0 36.0 36.0 36.0 36.0 36.0 36.0 36.0 36.0 36.0 36.0 36.0 36.0 10.0 36.0 36.0 36.0 36.0 36.0 36.0 36.0 36.0 36.0 36.0 36.0 36.0 36.0 36.0 36.0 36.0 36.0 36.0 36.0 36.0 36.0 36.0 36.0 36.0 36.0 36.0 36.0 <t< td=""><td></td></t<>	
36.0 36.0 36.0 36.0 36.0 36.0 36.0 36.0 36.0 36.0 36.0 36.0 36.0 36.0 36.0 40.0 15.0 10.0 40.0 15.0 20.0 10.0 20.0 10.0 20.0 10.0 20.0 10.0 20.0 10.0 20.0 10.0 20.0 10.0 15.0 - - - - - - - - - - - - - - - - - - -<	
36.0 36.0 2.0 40.0 10.0 15.0 20.0 10.0 10.0 20.0 10.0 20.0 10.0 20.0 10.0 20.0 10.0 20.0 10.0 20.0 10.0 20.0 10.0 20.0 10.0 20.0 10.0 20.0 10.0 20.0 10.0 20.0 10.0 10.0 10.0 10.0 10.0 10.0 10.0 10.0 10.0 10.0 10.0 10.0 10.0 10.0 10.0 10.0 10.0 10.0 10.0 10.0 <tr< td=""><td></td></tr<>	
36.0 2.0 40.0 10.0 15.0 20.0 20.0 10.0 40.0 15.0 20.0 10.0 20.0 10.0 20.0 10.0 20.0 10.0 20.0 10.0 20.0 10.0 20.0 10.0 20.0 10.0 20.0 10.0 20.0 20.0 20.0 20.0 10.0 15.0 - - - - - - - - - - - - - - - - - - - -	
2.0 40.0 10.0 15.0 20.0 20.0 40.0 40.0 20.0 20.0 20.0 20	
40.0 10.0 15.0 15.0 20.0 10.0 40.0 15.0 10.0 2.0 2.0 20.0 10.0 15.0 - - - - - - - - - 40.0 15.0 2.0 20.0 10.0 10.0 2.0 20.0 2.0 2.0 2.0 2.0 2.0 2.0 2.0	
10.0 15.0 15.0 20.0 10.0 40.0 15.0 20.0 10.0 20.0 10.0 2.0 20.0 10.0 20.0 10.0 1	
15.0 15.0 20.0 10.0 40.0 15.0 10.0 2.0 20.0 10.0 15.0 - - - - - 40.0 -	40.0
15.0 20.0 10.0 40.0 15.0 10.0 2.0 2.0 20.0 10.0 15.0 - - - - - - - - - - - - - - - - - - -	10.0
20.0 10.0 40.0 15.0 10.0 2.0 20.0 20.0 10.0 15.0 - - - - 40.0 - - 40.0 -	15.0
10.0 40.0 15.0 10.0 2.0 20.0 10.0 15.0 - - - - 40.0 - - 40.0 -	15.0
10.0 40.0 15.0 10.0 2.0 20.0 10.0 15.0 - - - - 40.0 - - 40.0 -	20.0
40.0 15.0 10.0 2.0 20.0 10.0 15.0 - - - - - 40.0 - - 40.0 -	
15.0 10.0 2.0 20.0 10.0 15.0 - - - - - - 40.0 - - 40.0 -	
10.0 2.0 20.0 10.0 15.0 - - - 40.0 - - 40.0 -	
2.0 20.0 10.0 15.0 - - - 40.0 - - 40.0 - - 40.0	
20.0 10.0 15.0 - - - - - 40.0 - - 40.0 - -	
10.0 15.0 - - - - - 40.0 - - 40.0 - - 40.0 -	
15.0 - - - - - - 40.0 - - - 40.0 - -	
- - - - 40.0 - - 40.0 - - 40.0 -	
- - 40.0 - - 40.0 - -	
- 40.0 - - 40.0 - - 40.0 -	
40.0 - - 40.0 - - -	
- - 40.0 -	
- 40.0 -	
40.0	-
-	
	40.0
40.0	-
	40.0

35.1
-
-
-
-

Average Hours Open to Public Per 120-hour Business Week (PROPOSED)	
	35.0
	35.0
	60.0
	55.0
	72.0
	72.0
	72.0
	72.0
	72.0
	72.0
	72.0
	72.0
	72.0
	72.0 72.0
	43.0
	45.0
	43.0
	43.0
	43.0
	43.0
	43.0
	43.0
	43.0
	43.0
	43.0
	47.0
	43.0
	43.0
	47.0
	43.0
	43.0
	43.0
	43.0
	43.0
	47.0
	43.0
	43.0
	47.0
	51.0
	43.0
	47.0
	43.0 43.0
	43.0
	43.0
	43.0

	40.0
	40.0
	40.0
	40.0
	40.0
	40.0
	40.0
	40.0
	40.0
	40.0
	40.0
	40.0
	40.0
	40.0
	40.0
	40.0
	40.0
	40.0
	40.0
	40.0
	40.0
	40.0
	36.0
	36.0
	36.0
	36.0
	36.0
	36.0
<u> </u>	36.0
	36.0
	40.0 54.0
	40.0
	40.0
	40.0
	40.0
	40.0
	40.0
	40.0
	40.0
	40.0
	40.0
	40.0
	55.0

45.4
-
-
-
-

Average Hours Open to Public Per 48-hour Weekend (CURREN	Г)
	-
	7.5
	7.5
	13.5
	-
	8.0
	8.0
	7.0
	-
	-
	7.0
	7.0
	7.0
	7.0
	7.0
	7.0
	7.0
	7.0
	7.0
	7.0
	7.0
	7.0
	7.0
	7.0 7.0
	7.0
	7.0
	7.0
	7.0
	7.0
	7.0
	7.0
	7.0
	7.0
	12.0
	7.0
	7.0
	12.0
	7.0 7.0
	12.0
	-
	7.0
	7.0
	7.0

4.0
-
-
-
-
-
-
-
-
-
-
-
-
-
-
2.0
7.0
7.0
7.0
7.0
7.0
7.0
7.0
7.0
-
-
-
-
-
-
-
-
-
-
-
-
-
-
-
-
-
-
 -
-
-
-
-

4.2

_

-

27.0 17.5 13.5 8.0 8.0 8.0 8.0 8.0 8.0 8.0 8.0 8.0 8.0	verage Hours Open to Public Per 48-hour Weekend (PROPOSED)	
17.5 13.5 8.0 8.0 8.0 8.0 8.0 8.0 8.0 8.0 8.0 8.0 8.0 8.0 8.0 8.0 8.0 8.0 8.0 8.0 8.0 8.0 8.0 8.0 8.0 8.0 8.0 8.0 8.0 8.0 8.0 8.0 8.0 8.0 8.0 8.0 8.0 8.0 8.0 8.0 8.0 8.0 8.0 8.0 8.0 8.0 8.0 8.0 8.0 8.0 8.0 9.0 9.0 <td< th=""><th></th><th>7.5</th></td<>		7.5
13.5 8.0 8.0 8.0 8.0 8.0 8.0 8.0 8.0 8.0 8.0 8.0 8.0 8.0 8.0 8.0 8.0 8.0 8.0 8.0 8.0 8.0 8.0 8.0 8.0 8.0 8.0 8.0 8.0 8.0 8.0 8.0 8.0 8.0 8.0 8.0 8.0 8.0 8.0 8.0 8.0 8.0 8.0 8.0 8.0 8.0 8.0 8.0 8.0 8.0 8.0 8.0 8.0		
80 80 80 80 80 80 80 80 80 80 80 80 80 80 80 80 80 80 80 80 80 80 80 80 80 80 80 80 80 80 80 80 80 80 80 80 80 80 80 80 80 80 80 80 80 80 80 80 80 80 80 80 80 80 80		
80 80 80 80 80 80 80 80 80 80 80 80 80 80 80 80 80 80 80 80 80 80 80 80 80 80 80 80 80 80 80 80 80 80 80 80 80 80 80 80 80 80 80 80 80 80 80 80 80 80 80 80 80 80 80		
80 80 80 80 80 80 80 80 80 80 80 80 80 80 80 80 80 80 80 80 80 80 80 80 80 80 80 80 80 80 80 80 80 80 80 80 80 80 80 80 80 80 80 80 80 80 80 80 80 80 80 80 80 80 80		
80 80 80 80 80 80 80 80 80 80 80 80 80 80 80 80 80 80 80 80 80 80 80 80 80 80 80 80 80 80 80 80 80 80 80 80 80 80 80 80 80 80 80 80 80 80 80 80 80 80 80 80 80 80 80		
80 80 80 80 80 80 80 80 80 80 80 80 80 80 80 80 80 80 80 80 80 70 70 70 70 70 70 70 70 70 70 70 70 70 70 70 70 70 70 70 70 70 70 70 70 70 70 70 70 70 70 70 70 70 70		
80 80 80 80 80 80 80 80 80 80 80 80 80 80 80 80 80 80 80 70 70 70 70 70 70 70 70 70 70 70 70 70 70 70 70 70 70 70 70 70 70 70 70 70 70 70 70 70 70 70 70 70 70 70 70		
8.0 8.0 8.0 8.0 8.0 8.0 8.0 8.0 8.0 8.0 8.0 8.0 8.0 8.0 8.0 8.0 8.0 8.0 8.0 8.0 7.0 7.0 7.0 7.0 7.0 7.0 7.0 7.0 7.0 7.0 7.0 7.0 7.0 7.0 7.0 7.0 7.0 7.0 7.0 7.0 7.0 7.0 7.0 7.0 7.0 7.0 7.0 7.0 7.0 7.0 7.0 7.0 7.0 7		
8.0 8.0 8.0 8.0 8.0 7.0 7.0 7.0 7.0 7.0 7.0 7.0 7.0 7.0 7.0 7.0 7.0 7.0 7.0 7.0 7.0 7.0 7.0 7.0 7.0 7.0 7.0 7.0 7.0 7.0 7.0 7.0 7.0 7.0 7.0 7.0 7.0 7.0 7.0 7.0 7.0 7.0 7.0 7.0 7.0 7.0 7.0 7.0 7.0 7.0 7.0 7.0 7.0 7		
8.0 8.0 8.0 7.0 7.0 7.0 7.0 7.0 7.0 7.0 7.0 7.0 7.0 7.0 7.0 7.0 7.0 7.0 7.0 7.0 7.0 7.0 7.0 7.0 7.0 7.0 7.0 7.0 7.0 7.0 7.0 7.0 7.0 7.0 7.0 7.0 7.0 7.0 7.0 7.0 7.0 7.0 7.0 7.0 7.0 7.0 7.0 7.0 7.0 7.0 7.0 7.0 7.0 7		
80 70 70 70 70 70 70 70 70 70 70 70 70 70 70 70 70 70 70 70 70 70 70 70 70 70 70 70 70 70 70 70 70 70 70 70 70 70 70 70 70 70 70 70 70 70 70 70 70 70 70 70		
8.0 7.0 7.0 7.0 7.0 7.0 7.0 7.0 7.0 7.0 7.0 7.0 7.0 7.0 7.0 7.0 7.0 7.0 7.0 7.0 7.0 7.0 7.0 7.0 7.0 7.0 7.0 7.0 7.0 7.0 7.0 7.0 7.0 7.0 7.0 7.0 7.0 7.0 7.0 7.0 7.0 7.0 7.0 7.0 7.0 7.0 7.0 7.0 7.0 7.0 7.0		
7.0 7.0 7.0 7.0 7.0 7.0 7.0 7.0 7.0 7.0 7.0 7.0 7.0 7.0 7.0 7.0 7.0 7.0 7.0 7.0 7.0 7.0 7.0 7.0 7.0 7.0 7.0 7.0 7.0 7.0 7.0 7.0 7.0 7.0 7.0 7.0 7.0 7.0 7.0 7.0 7.0 7.0 7.0 7.0 7.0 7.0 7.0 7.0 7.0 7.0 7.0 7.0 7.0 7		
7.0 7.0 7.0 7.0 7.0 7.0 7.0 7.0 7.0 7.0 7.0 7.0 7.0 7.0 7.0 7.0 7.0 7.0 7.0 7.0 7.0 7.0 7.0 7.0 7.0 7.0 7.0 7.0 7.0 7.0 7.0 7.0 7.0 7.0 7.0 7.0 7.0 7.0 7.0 7.0 7.0 7.0 7.0 7.0 7.0 7.0 7.0 7.0 7.0 7.0 7.0 7.0 7.0 7		
7.0 7.0 7.0 7.0 7.0 7.0 7.0 7.0 7.0 7.0 7.0 7.0 7.0 7.0 7.0 7.0 7.0 7.0 7.0 7.0 7.0 7.0 7.0 7.0 7.0 7.0 7.0 7.0 7.0 7.0 7.0 7.0 7.0 7.0 7.0 7.0 7.0 7.0 7.0 7.0 7.0 7.0 7.0 7.0 7.0 7.0 7.0 7.0 7.0 7.0 7.0 7.0 7.0 7		
7.0 7.0 7.0 7.0 7.0 7.0 7.0 7.0 7.0 7.0 7.0 7.0 7.0 7.0 7.0 7.0 7.0 7.0 7.0 7.0 7.0 7.0 7.0 7.0 7.0 7.0 7.0 7.0 7.0 7.0 7.0 7.0 7.0 7.0 7.0 7.0 7.0 7.0 7.0 7.0 7.0 7.0 7.0 7.0 7.0 7.0 7.0 7.0 7.0 7.0 7.0 7.0 7.0 7		
7.0 7.0 7.0 7.0 7.0 7.0 7.0 7.0 7.0 7.0 7.0 7.0 7.0 7.0 7.0 7.0 7.0 7.0 7.0 7.0 7.0 7.0 7.0 7.0 7.0 7.0 7.0 7.0 7.0 7.0 7.0 7.0 7.0 7.0 7.0 7.0 7.0 7.0 7.0 7.0 7.0 7.0 7.0 7.0 7.0 7.0 7.0 7.0 7.0 7.0 7.0 7.0 7.0 7		
7.0 7.0 7.0 7.0 7.0 7.0 7.0 7.0 7.0 7.0 7.0 7.0 7.0 7.0 7.0 7.0 7.0 7.0 7.0 7.0 7.0 7.0 7.0 7.0 7.0 7.0 7.0 7.0 7.0 7.0 7.0 7.0 7.0 7.0 7.0 7.0 7.0 7.0 7.0 7.0 7.0 7.0 7.0 7.0 7.0 7.0 7.0 7.0 7.0 7.0 7.0 7.0 7.0 7		
7.0 7.0 7.0 7.0 7.0 7.0 7.0 7.0 7.0 7.0 7.0 7.0 7.0 7.0 7.0 7.0 7.0 7.0 7.0 7.0 7.0 7.0 7.0 7.0 7.0 7.0 7.0 7.0 7.0 7.0 7.0 7.0 7.0 7.0 7.0 7.0 7.0 7.0 7.0 7.0 7.0 7.0 7.0 7.0 7.0 7.0 7.0 7.0 7.0 7.0 7.0 7.0 7.0 7		
7.0 7.0 7.0 7.0 7.0 7.0 7.0 7.0 7.0 7.0 7.0 7.0 7.0 7.0 7.0 7.0 7.0 7.0 7.0 7.0 7.0 7.0 7.0 7.0 7.0 7.0 7.0 7.0 7.0 7.0 7.0 7.0 7.0 7.0 7.0 7.0 7.0 7.0 7.0 7.0 7.0 7.0 7.0 7.0 7.0 7.0 7.0 7.0 7.0 7.0 7.0 7.0 7.0 7		
7.0 7.0 7.0 7.0 7.0 7.0 7.0 7.0 7.0 7.0 7.0 7.0 7.0 7.0 7.0 7.0 7.0 7.0 7.0 7.0 7.0 7.0 7.0 7.0 7.0 7.0 7.0 7.0 7.0 7.0 7.0 7.0 7.0 7.0 7.0 7.0 7.0 7.0 7.0 7.0 7.0 7.0 7.0 7.0 7.0 7.0 7.0 7.0 7.0 7.0 7.0 7.0 7.0 7		
7.0 7.0 7.0 7.0 7.0 7.0 7.0 7.0 7.0 7.0 7.0 7.0 7.0 7.0 7.0 7.0 7.0 7.0 7.0 7.0 7.0 7.0 7.0 7.0 7.0 7.0 7.0 7.0 7.0 7.0 7.0 7.0 7.0 7.0 7.0 7.0 7.0 7.0 7.0 7.0 7.0 7.0 7.0 7.0 7.0 7.0 7.0 7.0 7.0 7.0 7.0 7.0 7.0 7		
7.0 7.0 7.0 7.0 7.0 7.0 7.0 7.0 7.0 7.0 7.0 7.0 7.0 7.0 7.0 7.0 7.0 7.0 7.0 7.0 7.0 7.0 7.0 7.0 7.0 7.0 7.0 7.0 7.0 7.0 7.0 7.0 7.0 7.0 7.0 7.0 7.0 7.0 7.0 7.0 7.0 7.0 7.0 7.0 7.0 7.0 7.0 7.0 7.0 7.0 7.0 7.0 7.0 7		
7.0 7.0 7.0 7.0 7.0 7.0 7.0 7.0 7.0 7.0 7.0 7.0 7.0 7.0 7.0 7.0 7.0 7.0 7.0 7.0 7.0 7.0 7.0 7.0 7.0 7.0 7.0 7.0 7.0 7.0 7.0 7.0 7.0 7.0 7.0 7.0 7.0 7.0 7.0 7.0 7.0 7.0 7.0 7.0 7.0 7.0 7.0 7.0 7.0 7.0 7.0 7.0 7.0 7		
7.0 7.0 7.0 7.0 7.0 7.0 7.0 7.0 7.0 7.0 7.0 7.0 7.0 7.0 7.0 7.0 7.0 7.0 7.0 7.0 7.0 7.0 7.0 7.0 7.0 7.0 7.0 7.0 7.0 7.0 7.0 7.0 7.0 7.0 7.0 7.0 7.0 7.0 7.0 7.0 7.0 7.0 7.0 7.0 7.0 7.0 7.0 7.0 7.0 7.0 7.0 7.0 7.0 7		
7.0 7.0 7.0 7.0 7.0 7.0 7.0 7.0 7.0 7.0 7.0 7.0 7.0 7.0 7.0 7.0 7.0 7.0 7.0 7.0 7.0 7.0 7.0 7.0 7.0 7.0 7.0 7.0 7.0 7.0 7.0 7.0 7.0 7.0 7.0 7.0 7.0 7.0 7.0 7.0 7.0 7.0 7.0 7.0 7.0 7.0 7.0 7.0 7.0 7.0 7.0 7.0 7.0 7		
7.0 7.0 7.0 7.0 7.0 7.0 7.0 7.0 7.0 7.0 7.0 7.0 7.0 7.0 7.0 7.0 7.0 7.0 7.0 7.0 7.0 7.0 7.0 7.0 7.0 7.0 7.0 7.0 7.0 7.0 7.0 7.0 7.0 7.0 7.0 7.0 7.0 7.0 7.0 7.0 7.0 7.0 7.0 7.0 7.0 7.0 7.0 7.0 7.0 7.0 7.0 7.0 7.0 7		
7.0 7.0 7.0 7.0 7.0 7.0 7.0 7.0 7.0 12.0 7.0 7.0 7.0 7.0 7.0 7.0 7.0 7.0 7.0 7.0 7.0 7.0 7.0 7.0 7.0 7.0 7.0 7.0 7.0 7.0 7.0 7.0 7.0 7.0 7.0 7.0 7.0 7.0 7.0 7.0 7.0 7.0 7.0 7.0 7.0 7.0 7.0 7.0 7.0 7.0 7.0 7.0 7.0		
7.0 7.0 7.0 7.0 7.0 12.0 7.0 7.0 7.0 7.0 7.0 7.0 7.0 7.0 7.0 7		
7.0 7.0 7.0 7.0 12.0 7.0 7.0 7.0 7.0 7.0 7.0 7.0 7.0 7.0 7		
7.0 7.0 7.0 12.0 7.0 7.0 7.0 7.0 7.0 7.0 7.0 7.0 7.0 7		
7.0 12.0 7.0 7.0 7.0 12.0 7.0 7.0 7.0 7.0 7.0 7.0 7.0 7.0 7.0 7		
12.0 7.0 7.0 12.0 7.0 7.0 7.0 7.0 7.0 7.0 7.0 7.0 7.0 7		
7.0 7.0 12.0 7.0 7.0 12.0 7.0 7.0 12.0 7.0 7.0 7.0 7.0		
7.0 12.0 7.0 7.0 12.0 7.0 12.0 7.0 7.0 7.0		
12.0 7.0 7.0 12.0 7.0 7.0 7.0 7.0		
7.0 7.0 12.0 7.0 7.0 7.0		
7.0 12.0 7.0 7.0 7.0		
12.0 7.0 7.0		7.0
7.0 7.0		
7.0		
,,		
7 በ		7.0

14.0
10.0
10.0
10.0
10.0
10.0
10.0
10.0
10.0
10.0
10.0
10.0
10.0
10.0
12.0
7.0
7.0
7.0
7.0
7.0
7.0
7.0
7.0
-
-
-
-
-
-
-
-
-
-
-
-
-
_
-
-
-
-
-
-
-
-
-
-

6.4
-
-
-
-

2.660.
1,295.
4,620.
720.
880.
870.
754.
600.
640.
1,440.0
1,088.0
420.0
840.0
860.0
1,662.
2,130.
1,605.3
1,261.3
2,809.3
917.3
802.7
1,376.0
2,350.
1,490.
802.
1,065.
3,497.
1,261.
877.
1,548.
1,892.
2,236.0
1,720.0
2,293.
2,381.
2,981.
1,433.
3,697.
2,652.
1,376.
3,760.
1,605.
1,605. 2,522.

5,573.3
300.0
-
-
-
440.0
520.0
200.0
120.0
300.0
240.0
200.0
-
100.0
1,944.0
576.0 336.0
528.0
864.0
816.0
432.0
768.0
528.0
-
 80.0
 -
75.0
45.0
 -
150.0
400.0
90.0
90.0
-
200.0
100.0
150.0
-
-
-
-
240.0
-
-
400.0
400.0
400.0

93,172.0
-
-
-
-

Proposed # persons served per 120-hour business week (
	1,225.0
	3,780.0
	3,180.0
	6,380.0
	1,440.0
	1,440.0
	1,152.0
	1,080.0
	1,080.0
	1,152.0
	2,592.0
	1,152.0
	864.0
	1,584.0
	1,440.0
	1,662.7
	2,130.7
	1,605.3
	1,261.3
	2,809.3
	917.3
	802.7
	1,376.0
	2,350.7
	1,490.7
	802.7
	1,065.3
	3,497.3
	1,261.3
	877.3
	1,548.0
	1,892.0
	2,236.0
	1,720.0
	2,293.3
	2,381.3
	2,981.3
	1,433.3
	3,697.3
	2,652.0
	1,376.0
	3,760.0
	2,293.3
	1,605.3
	1,605.3
	2,522.7

E 570.0
5,573.3
600.0
140.0
100.0
200.0
440.0
520.0
300.0
480.0
700.0
240.0
220.0
100.0
200.0
5,184.0
1,056.0
816.0
1,008.0
1,584.0
1,296.0
1,152.0
1,248.0
1,248.0
480.0
480.0
480.0
480.0
480.0
480.0
600.0
480.0
480.0
480.0
480.0
480.0
480.0
480.0
480.0
480.0
480.0
480.0
360.0
480.0
480.0
480.0
960.0
480.0
400.0

125,854.3
-
-
-
-

277. 1,134. - 128.
570.0 277.3 1,134.0 - 128.0 120.0
1,134. - 128.
- 128.0
128.
120.
91.
-
-
-
112.
84.
147.
140.
270.
317.
261.
205.
457.
149.
130.
224.
382.
242.
130.
158.
569.
205.
130.
252.
308.
364.
280.
373.
608.
485.
233.
944.
364.
224.
960.
-
261.
261.
410.

1,418.7
-
-
-
-
-
_
-
-
-
-
-
-
-
432.0
112.0
65.3
102.7
168.0
158.7
84.0
149.3
102.7
-
-
-
-
-
-
-
-
-
-
_
-
-
-
-
-
-
-
-
-
-
-
-
_
-

15,762.2

-

-

posed # persons served per 48-hour	
	262.
	2,916.
	927.
	1,566.
	160.
	160.
	128.
	120.
	120.
	128.
	288.
	128.
	96.
	176.
	160.
	270.
	317.
	261
	205
	457.
	149
	130
	224
	382
	242
	130.
	158
	569
	205
	130
	252
	308
	364
	280
	373
	608
	485
	233
	944.
	364.
	224.
	960.
	373.
	261.
	261.
	410.

1,418.7
150.0
35.0
25.0
50.0
110.0
130.0
75.0
120.0
175.0
60.0
55.0
25.0
50.0
1,152.0
205.3
158.7
196.0
308.0
252.0
224.0
242.7
242.7
-
-
-
-
-
-
-
-
-
-
-
_
-
-
-
-
-
-
-
-
-
-

23,334.7


-

-

	Responses
Proposed # of Public Computer Centers - Schools (k-12)	0
Proposed # of Public Computer Centers - Libraries	45
Proposed # of Public Computer Centers - Medical and Healthcare Providers	0
Proposed # of Public Computer Centers - Public Safety Entities	0
Proposed # of Public Computer Centers - Community Colleges	0
Proposed # of Public Computer Centers - Public Housing	13
Proposed # of Public Computer Centers - Other Institituions of Higher Education	0
Proposed # of Public Computer Centers - Other Community Support Organization	7
Proposed # of Public Computer Centers - Other Government Facilities	28
Current # of Total Persons in Service Area	7,870,413
Historically Black colleges and Universities	0
Tribal Colleges and Universities	0
Alaska Native Serving Institutions	0
Hispanic Serving Institutions	0
Native Hawaiian Serving Institutions	0
Total Current # of Persons Served per 120-hour Business Week	93,172
Total Proposed # of Persons Served per 120-hour Business Week	125,854
Total Current # of Persons Served per 48-hour Weekend	15,762
Total Proposed # of Persons Served per 48-hour Weekend	23,335
Number of Current Workstations proposed to be upgraded	1,047
Total Current # of Broadband Workstations	1,905
Total Proposed # of Broadband Workstations	2,393
Average Current Facility Broadband Connection Speed	21
Average Proposed Facility Broadband Connection Speed	47
	03

Total Sites

93



35%	
48%	
Replaced and Added	

26%

120%