

Broadband Statistics Report

Access to Broadband Technology by Speed

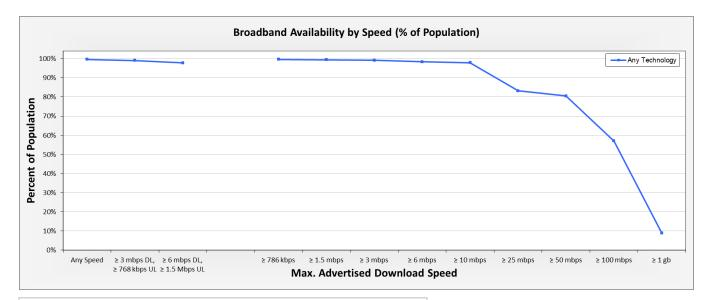
Report Description:

This report illustrates the percent of population with reported access to broadband speeds by technology type.

- Data as of June 2013, Report published February 2014

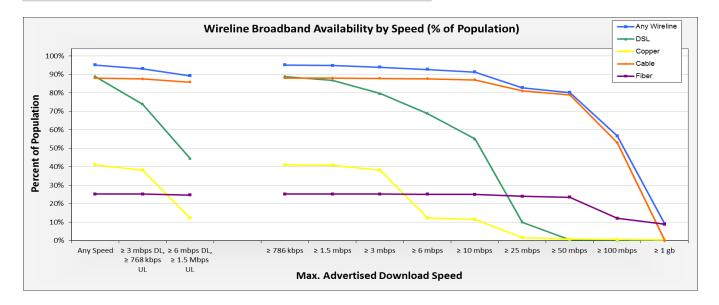
Graph: Any Technology

This graph illustrates the percent of population nationwide with access to any technology, by speed tier.



Graph: Wireline Technology

This graph illustrates the percent of population nationwide with access to wireline technologies, by speed tier.

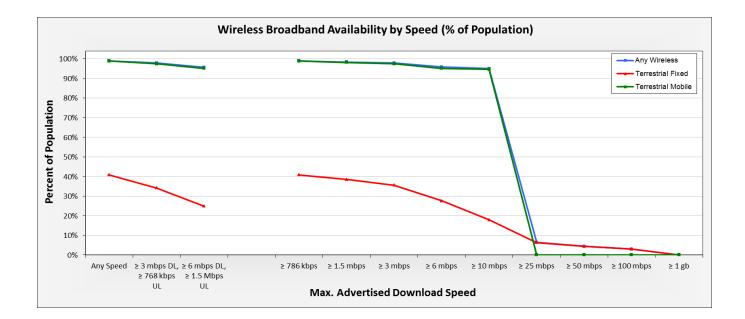






Graph: Wireless Technology

This graph illustrates the percent of population nationwide with access to wireless technologies, by speed tier.







| | | Any S | peed | | BB | Speed > | 3 DL / 768 | UL | BE | BB Speed > 6 DL / 1.5 UL | | | | |
|--------------------|--------|----------------------------------|--------|----------------------------------|--------|----------------------------------|------------|------------------------------------|--------|----------------------------------|--------|----------------------------------|--|--|
| Technology | HU | % Margin of Error (+/-) | Рор | % Margin of Error (+/-) | ни | % Margin of Error (+/-) | Рор | % Margin of Error (+ / -) | HU | % Margin of Error (+/-) | Рор | % Margin of Error (+/-) | | |
| Any Technology | 99.39% | 0.48% | 99.56% | 0.35% | 98.67% | 0.80% | 99.03% | 0.63% | 97.13% | 1.23% | 97.75% | 1.03% | | |
| Wireline | 94.61% | 0.00% | 95.08% | 0.00% | 92.50% | 0.00% | 93.10% | 0.00% | 88.41% | 0.00% | 89.24% | 0.00% | | |
| DSL | 88.61% | 0.00% | 88.79% | 0.00% | 73.78% | 0.00% | 73.95% | 0.00% | 44.30% | 0.00% | 44.48% | 0.00% | | |
| Asymmetric | 88.51% | 0.00% | 88.70% | 0.00% | 73.02% | 0.00% | 73.18% | 0.00% | 39.06% | 0.00% | 39.48% | 0.00% | | |
| Symmetric | 20.85% | 0.00% | 20.30% | 0.00% | 14.83% | 0.00% | 14.32% | 0.00% | 9.40% | 0.00% | 8.93% | 0.00% | | |
| Copper | 40.28% | 0.00% | 40.98% | 0.00% | 37.53% | 0.00% | 38.16% | 0.00% | 12.10% | 0.00% | 12.21% | 0.00% | | |
| Cable | 87.10% | 0.00% | 87.98% | 0.00% | 86.61% | 0.00% | 87.52% | 0.00% | 84.74% | 0.00% | 85.77% | 0.00% | | |
| DOCSIS 3.0 | 80.98% | 0.00% | 81.81% | 0.00% | 80.90% | 0.00% | 81.74% | 0.00% | 80.57% | 0.00% | 81.44% | 0.00% | | |
| Cable Other | 9.45% | 0.00% | 9.34% | 0.00% | 8.50% | 0.00% | 8.49% | 0.00% | 6.69% | 0.00% | 6.77% | 0.00% | | |
| Fiber | 24.98% | 0.00% | 25.22% | 0.00% | 24.92% | 0.00% | 25.17% | 0.00% | 24.45% | 0.00% | 24.67% | 0.00% | | |
| BPL | 0.07% | 0.00% | 0.06% | 0.00% | 0.00% | 0.00% | 0.00% | 0.00% | 0.00% | 0.00% | 0.00% | 0.00% | | |
| Any Wireless | 98.65% | 1.08% | 99.01% | 0.81% | 97.22% | 1.71% | 97.90% | 1.35% | 94.70% | 2.34% | 95.72% | 1.95% | | |
| Terrestrial Fixed | 40.69% | 4.37% | 40.81% | 4.20% | 33.93% | 3.54% | 34.18% | 3.41% | 24.59% | 2.68% | 24.85% | 2.64% | | |
| Unlicensed | 37.56% | 4.45% | 37.79% | 4.28% | 30.44% | 3.51% | 30.83% | 3.40% | 21.56% | 2.34% | 21.99% | 2.30% | | |
| Licensed | 15.51% | 1.63% | 15.53% | 1.64% | 13.33% | ***** | 13.36% | 1.35% | 7.94% | 0.83% | 7.77% | 0.84% | | |
| Terrestrial Mobile | 98.54% | 1.14% | 98.94% | 0.85% | 96.76% | 1.79% | 97.54% | 1.42% | 94.04% | 2.43% | 95.16% | 2.05% | | |
| Other | 0.00% | 0.00% | 0.00% | 0.00% | 0.00% | 0.00% | 0.00% | 0.00% | 0.00% | 0.00% | 0.00% | 0.00% | | |

Nationwide Availability of Broadband Speed (Download, Upload) by Technology Type

Nationwide Availability of Broadband Download Speed by Technology Type

| | BBS | Speed > 7 | 68 mbps D | L | BB | Speed > | 1.5 mbps [| DL | В | B Speed > | 3 mbps D | L | BE | Speed > | 6 mbps Dl | _ |
|--------------------|--------|----------------------------------|-----------|------------------------------------|--------|----------------------------------|------------|----------------------------------|--------|----------------------------------|----------|------------------------------------|--------|----------------------------------|-----------|----------------------------------|
| Technology | HU | % Margin of Error (+/-) | Рор | % Margin of Error (+ / -) | | % Margin of Error (+/-) | Рор | % Margin of Error (+/-) | HU | % Margin of Error (+/-) | Рор | % Margin of Error (+ / -) | | % Margin of Error (+/-) | Рор | % Margin of Error (+/-) |
| Any Technology | 99.39% | 0.48% | 99.56% | 0.35% | 99.11% | 0.63% | 99.36% | 0.48% | 98.78% | 0.75% | 99.11% | 0.59% | 97.85% | 1.01% | 98.35% | 0.84% |
| Wireline | 94.61% | 0.00% | 95.08% | 0.00% | 94.26% | 0.00% | 94.75% | 0.00% | 93.36% | 0.00% | 93.91% | 0.00% | 92.02% | 0.00% | 92.65% | 0.00% |
| DSL | 88.61% | 0.00% | 88.79% | 0.00% | 86.60% | 0.00% | 86.78% | 0.00% | 79.55% | 0.00% | 79.71% | 0.00% | 68.79% | 0.00% | 68.88% | 0.00% |
| Asymmetric | 88.51% | 0.00% | 88.70% | 0.00% | 86.49% | 0.00% | 86.67% | 0.00% | 79.41% | 0.00% | 79.57% | 0.00% | 68.14% | 0.00% | 68.21% | 0.00% |
| Symmetric | 20.85% | 0.00% | 20.30% | 0.00% | 20.34% | 0.00% | 19.79% | 0.00% | 14.83% | 0.00% | 14.32% | 0.00% | 9.40% | 0.00% | 8.94% | 0.00% |
| Copper | 40.28% | 0.00% | 40.98% | 0.00% | 40.12% | 0.00% | 40.83% | 0.00% | 37.54% | 0.00% | 38.18% | 0.00% | 12.11% | 0.00% | 12.22% | 0.00% |
| Cable | 87.10% | 0.00% | 87.98% | 0.00% | 87.04% | 0.00% | 87.93% | 0.00% | 86.96% | 0.00% | 87.85% | 0.00% | 86.68% | 0.00% | 87.58% | 0.00% |
| DOCSIS 3.0 | 80.98% | 0.00% | 81.81% | 0.00% | 80.97% | 0.00% | 81.80% | 0.00% | 80.97% | 0.00% | 81.80% | 0.00% | 80.95% | 0.00% | 81.79% | 0.00% |
| Cable Other | 9.45% | 0.00% | 9.34% | 0.00% | 9.38% | 0.00% | 9.28% | 0.00% | 9.29% | 0.00% | 9.19% | 0.00% | 8.97% | 0.00% | 8.89% | 0.00% |
| Fiber | 24.98% | 0.00% | 25.22% | 0.00% | 24.98% | 0.00% | 25.22% | 0.00% | 24.95% | 0.00% | 25.20% | 0.00% | 24.87% | 0.00% | 25.12% | 0.00% |
| BPL | 0.07% | 0.00% | 0.06% | 0.00% | 0.07% | 0.00% | 0.06% | 0.00% | 0.00% | 0.00% | 0.00% | 0.00% | 0.00% | 0.00% | 0.00% | 0.00% |
| Any Wireless | 98.65% | 1.08% | 99.01% | 0.81% | 97.91% | 1.47% | 98.46% | 1.13% | 97.25% | 1.70% | 97.92% | 1.34% | 94.84% | 2.34% | 95.85% | 1.95% |
| Terrestrial Fixed | 40.69% | 4.37% | 40.81% | 4.20% | 38.38% | 4.33% | 38.57% | 4.18% | 35.33% | 3.94% | 35.57% | 3.81% | 27.20% | 2.66% | 27.60% | 2.61% |
| Unlicensed | 37.56% | 4.45% | 37.79% | 4.28% | 34.93% | 4.33% | 35.23% | 4.18% | 31.67% | 3.93% | 32.04% | 3.80% | 23.67% | 2.57% | 24.23% | 2.53% |
| Licensed | 15.51% | 1.63% | 15.53% | 1.64% | 14.76% | 1.58% | 14.78% | 1.59% | 13.98% | 1.46% | 14.02% | 1.47% | 10.34% | 0.89% | 10.24% | 0.90% |
| Terrestrial Mobile | 98.54% | 1.14% | 98.94% | 0.85% | 97.60% | 1.56% | 98.23% | 1.21% | 96.76% | 1.79% | 97.54% | 1.42% | 94.08% | 2.44% | 95.20% | 2.05% |
| Other | 0.00% | 0.00% | 0.00% | 0.00% | 0.00% | 0.00% | 0.00% | 0.00% | 0.00% | 0.00% | 0.00% | 0.00% | 0.00% | 0.00% | 0.00% | 0.00% |





| | BB | BB Speed > 10 mbps DL | | | | Speed > | 25 mbps D | DL | BB Speed > 50 mbps DL | | | | BB Speed > 100 mbps DL | | | |
|--------------------|--------|----------------------------------|--------|------------------------------------|--------|----------------------------------|-----------|----------------------------------|-----------------------|------------------------------------|--------|------------------------------------|------------------------|------------------------------------|--------|----------------------------------|
| Technology | HU | % Margin of Error (+/-) | Рор | % Margin of Error (+ / -) | | % Margin of Error (+/-) | Рор | % Margin of Error (+/-) | HU | % Margin of Error (+ / -) | Рор | % Margin of Error (+ / -) | HU | % Margin of Error (+ / -) | Рор | % Margin of Error (+/-) |
| Any Technology | 97.26% | 1.11% | 97.84% | 0.93% | 82.44% | 0.10% | 83.22% | 0.10% | 79.69% | 0.07% | 80.52% | 0.07% | 56.64% | 0.07% | 57.05% | 0.07% |
| Wireline | 90.53% | 0.00% | 91.26% | 0.00% | 82.00% | 0.00% | 82.79% | 0.00% | 79.31% | 0.00% | 80.14% | 0.00% | 56.26% | 0.00% | 56.68% | 0.00% |
| DSL | 54.83% | 0.00% | 55.02% | 0.00% | 10.27% | 0.00% | 9.93% | 0.00% | 0.53% | 0.00% | 0.48% | 0.00% | 0.38% | 0.00% | 0.36% | 0.00% |
| Asymmetric | 52.69% | 0.00% | 52.92% | 0.00% | 7.56% | 0.00% | 7.50% | 0.00% | 0.51% | 0.00% | 0.46% | 0.00% | 0.35% | 0.00% | 0.34% | 0.00% |
| Symmetric | 8.64% | 0.00% | 8.11% | 0.00% | 3.36% | 0.00% | 3.01% | 0.00% | 0.38% | 0.00% | 0.37% | 0.00% | 0.38% | 0.00% | 0.36% | 0.00% |
| Copper | 11.28% | 0.00% | 11.45% | 0.00% | 1.60% | 0.00% | 1.53% | 0.00% | 0.77% | 0.00% | 0.74% | 0.00% | 0.60% | 0.00% | 0.59% | 0.00% |
| Cable | 86.08% | 0.00% | 87.02% | 0.00% | 80.20% | 0.00% | 81.07% | 0.00% | 78.05% | 0.00% | 78.92% | 0.00% | 52.30% | 0.00% | 53.03% | 0.00% |
| DOCSIS 3.0 | 80.92% | 0.00% | 81.75% | 0.00% | 79.77% | 0.00% | 80.66% | 0.00% | 78.01% | 0.00% | 78.88% | 0.00% | 52.29% | 0.00% | 53.02% | 0.00% |
| Cable Other | 7.80% | 0.00% | 7.82% | 0.00% | 0.64% | 0.00% | 0.62% | 0.00% | 0.11% | 0.00% | 0.09% | 0.00% | 0.01% | 0.00% | 0.01% | 0.00% |
| Fiber | 24.74% | 0.00% | 24.99% | 0.00% | 23.75% | 0.00% | 24.00% | 0.00% | 23.18% | 0.00% | 23.47% | 0.00% | 12.54% | 0.00% | 12.08% | 0.00% |
| BPL | 0.00% | 0.00% | 0.00% | 0.00% | 0.00% | 0.00% | 0.00% | 0.00% | 0.00% | 0.00% | 0.00% | 0.00% | 0.00% | 0.00% | 0.00% | 0.00% |
| Any Wireless | 94.07% | 2.37% | 95.12% | 1.97% | 6.35% | 0.76% | 6.39% | 0.77% | 4.35% | 0.43% | 4.35% | 0.44% | 2.99% | 0.32% | 2.97% | 0.33% |
| Terrestrial Fixed | 17.57% | 1.75% | 17.96% | 1.74% | 6.30% | 0.74% | 6.34% | 0.75% | 4.35% | 0.43% | 4.35% | 0.44% | 2.99% | 0.32% | 2.97% | 0.33% |
| Unlicensed | 16.75% | 1.67% | 17.14% | 1.66% | 6.06% | 0.71% | 6.10% | 0.72% | 3.80% | 0.25% | 3.76% | 0.25% | 2.46% | 0.14% | 2.43% | 0.14% |
| Licensed | 3.75% | 0.42% | 3.77% | 0.44% | 2.35% | 0.23% | 2.36% | 0.24% | 2.27% | 0.22% | 2.28% | 0.23% | 2.13% | 0.20% | 2.15% | 0.21% |
| Terrestrial Mobile | 93.60% | 2.44% | 94.72% | 2.04% | 0.05% | 0.02% | 0.05% | 0.02% | 0.00% | 0.00% | 0.00% | 0.00% | 0.00% | 0.00% | 0.00% | 0.00% |
| Other | 0.00% | 0.00% | 0.00% | 0.00% | 0.00% | 0.00% | 0.00% | 0.00% | 0.00% | 0.00% | 0.00% | 0.00% | 0.00% | 0.00% | 0.00% | 0.00% |

| | BB Speed > 1 gb DL | | | | | | | | | |
|--------------------|--------------------|-------------------|-------|-------------------|--|--|--|--|--|--|
| Technology | | % Margin | | % Margin | | | | | | |
| | ни | of Error (+/-) | Рор | of Error (+/-) | | | | | | |
| Any Technology | 9.41% | 0.01% | 8.97% | 0.01% | | | | | | |
| Wireline | 9.31% | 0.00% | 8.89% | 0.00% | | | | | | |
| DSL | 0.28% | 0.00% | 0.26% | 0.00% | | | | | | |
| Asymmetric | 0.26% | 0.00% | 0.24% | 0.00% | | | | | | |
| Symmetric | 0.28% | 0.00% | 0.26% | 0.00% | | | | | | |
| Copper | 0.38% | 0.00% | 0.38% | 0.00% | | | | | | |
| Cable | 0.00% | 0.00% | 0.00% | 0.00% | | | | | | |
| DOCSIS 3.0 | 0.00% | 0.00% | 0.00% | 0.00% | | | | | | |
| Cable Other | 0.00% | 0.00% | 0.00% | 0.00% | | | | | | |
| Fiber | 9.22% | 0.00% | 8.79% | 0.00% | | | | | | |
| BPL | 0.00% | 0.00% | 0.00% | 0.00% | | | | | | |
| Any Wireless | 0.11% | 0.01% | 0.08% | 0.01% | | | | | | |
| Terrestrial Fixed | 0.11% | 0.01% | 0.08% | 0.01% | | | | | | |
| Unlicensed | 0.11% | 0.01% | 0.08% | 0.01% | | | | | | |
| Licensed | 0.00% | 0.00% | 0.00% | 0.00% | | | | | | |
| Terrestrial Mobile | 0.00% | 0.00% | 0.00% | 0.00% | | | | | | |
| Other | 0.00% | 0.00% | 0.00% | 0.00% | | | | | | |



