

Broadband Statistics Report

Access to Broadband Technology by Speed

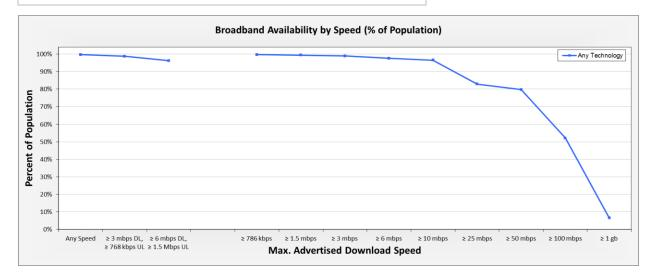
Report Description:

This report illustrates the percent of population with reported access to broadband speeds by technology type.

- Data as of December 2012, Report published July 2013

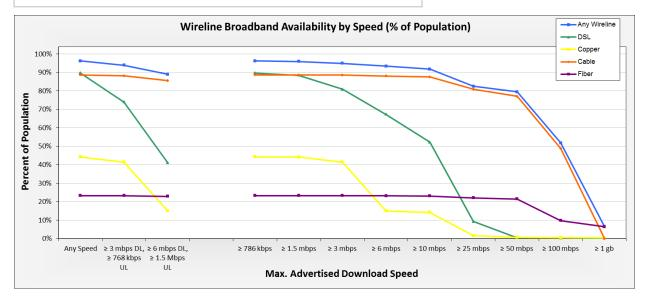
Graph: Any Technology

This graph illustrates the percent of population nationwide with access to any technology, by speed tier.



Graph: Wireline Technology

This graph illustrates the percent of population nationwide with access to wireline technologies, by speed tier.

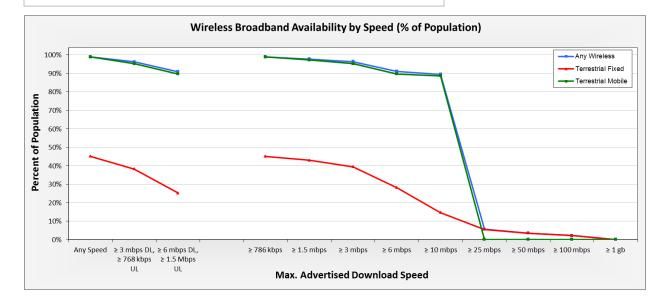






Graph: Wireless Technology

This graph illustrates the percent of population nationwide with access to wireless technologies, by speed tier.







Nationwide Availability of Broadband Speed (Download, Upload) by Technology Type

		Any S	speed		BB	Speed >	3 DL / 768	UL	BB	BB Speed > 6 DL / 1.5 UL				
Technology	HU	% Margin of Error (+ / -)	Рор	% Margin of Error (+ / -)	ни	% Margin of Error (+/-)	Рор	% Margin of Error (+/-)	HU	% Margin of Error (+/-)	Рор	% Margin of Error (+ / -)		
Any Technology	99.54%	0.33%	99.67%	0.24%	98.35%	0.68%	98.75%	0.56%	95.39%	1.12%	96.20%	0.99%		
Wireline	95.82%	0.00%	96.16%	0.00%	93.39%	0.00%	93.92%	0.00%	88.22%	0.00%	88.93%	0.00%		
DSL	89.58%	0.00%	89.69%	0.00%	73.65%	0.00%	73.95%	0.00%	40.46%	0.00%	40.98%	0.00%		
Asymmetric	89.48%	0.00%	89.60%	0.00%	73.14%	0.00%	73.41%	0.00%	35.49%	0.00%	36.13%	0.00%		
Symmetric	22.77%	0.00%	22.92%	0.00%	16.16%	0.00%	16.17%	0.00%	8.72%	0.00%	8.55%	0.00%		
Copper	42.36%	0.00%	44.28%	0.00%	39.52%	0.00%	41.38%	0.00%	14.27%	0.00%	15.01%	0.00%		
Cable	87.83%	0.00%	88.65%	0.00%	87.27%	0.00%	88.12%	0.00%	84.61%	0.00%	85.48%	0.00%		
DOCSIS 3.0	81.08%	0.00%	81.87%	0.00%	81.01%	0.00%	81.81%	0.00%	80.48%	0.00%	81.30%	0.00%		
Cable Other	10.25%	0.00%	10.13%	0.00%	9.22%	0.00%	9.21%	0.00%	6.78%	0.00%	6.77%	0.00%		
Fiber	22.90%	0.00%	23.28%	0.00%	22.82%	0.00%	23.22%	0.00%	22.42%	0.00%	22.82%	0.00%		
BPL	0.07%	0.00%	0.06%	0.00%	0.00%	0.00%	0.00%	0.00%	0.00%	0.00%	0.00%	0.00%		
Any Wireless	98.63%	1.08%	99.00%	0.80%	95.31%	1.97%	96.28%	1.61%	89.34%	2.83%	90.91%	2.53%		
Terrestrial Fixed	44.29%	4.55%	45.10%	4.43%	37.23%	3.83%	38.17%	3.74%	24.42%	2.71%	25.20%	2.70%		
Unlicensed	39.50%	4.35%	40.32%	4.22%	32.14%	3.48%	33.10%	3.40%	20.41%	2.29%	21.21%	2.29%		
Licensed	17.32%	1.96%	17.49%	1.98%	14.33%	1.62%	14.56%	1.63%	8.25%	0.84%	8.28%	0.86%		
Terrestrial Mobile	98.49%	1.14%	98.91%	0.84%	94.09%	2.01%	95.25%	1.67%	88.00%	2.84%	89.69%	2.56%		
Other	0.00%	0.00%	0.00%	0.00%	0.00%	0.00%	0.00%	0.00%	0.00%	0.00%	0.00%	0.00%		

Nationwide Availability of Broadband Download Speed by Technology Type

BB Speed > 768 mbps DL				BB Speed > 1.5 mbps DL				BB Speed > 3 mbps DL				BB Speed > 6 mbps DL				
Technology	HU	% Margin of Error (+/-)	Рор	% Margin of Error (+ / -)		% Margin of Error (+/-)	Рор	% Margin of Error (+ / -)	ни	% Margin of Error (+/-)	Рор	% Margin of Error (+/-)	HU	% Margin of Error (+/-)	Рор	% Margin of Error (+/-)
Any Technology	99.54%	0.33%	99.67%	0.24%	99.17%	0.46%	99.39%	0.36%	98.59%	0.60%	98.95%	0.49%	96.93%	0.82%	97.53%	0.72%
Wireline	95.82%	0.00%	96.16%	0.00%	95.53%	0.00%	95.89%	0.00%	94.46%	0.00%	94.91%	0.00%	92.80%	0.00%	93.35%	0.00%
DSL	89.58%	0.00%	89.69%	0.00%	88.33%	0.00%	88.42%	0.00%	80.83%	0.00%	80.90%	0.00%	67.16%	0.00%	67.26%	0.00%
Asymmetric	89.48%	0.00%	89.60%	0.00%	88.23%	0.00%	88.33%	0.00%	80.69%	0.00%	80.75%	0.00%	66.73%	0.00%	66.80%	0.00%
Symmetric	22.77%	0.00%	22.92%	0.00%	21.90%	0.00%	22.08%	0.00%	16.16%	0.00%	16.17%	0.00%	8.72%	0.00%	8.55%	0.00%
Copper	42.36%	0.00%	44.28%	0.00%	42.23%	0.00%	44.15%	0.00%	39.54%	0.00%	41.40%	0.00%	14.28%	0.00%	15.02%	0.00%
Cable	87.83%	0.00%	88.65%	0.00%	87.75%	0.00%	88.57%	0.00%	87.66%	0.00%	88.49%	0.00%	87.23%	0.00%	88.05%	0.00%
DOCSIS 3.0	81.08%	0.00%	81.87%	0.00%	81.08%	0.00%	81.87%	0.00%	81.07%	0.00%	81.87%	0.00%	81.06%	0.00%	81.86%	0.00%
Cable Other	10.25%	0.00%	10.13%	0.00%	10.14%	0.00%	10.04%	0.00%	10.04%	0.00%	9.95%	0.00%	9.57%	0.00%	9.47%	0.00%
Fiber	22.90%	0.00%	23.28%	0.00%	22.89%	0.00%	23.28%	0.00%	22.85%	0.00%	23.25%	0.00%	22.73%	0.00%	23.13%	0.00%
BPL	0.07%	0.00%	0.06%	0.00%	0.07%	0.00%	0.06%	0.00%	0.00%	0.00%	0.00%	0.00%	0.00%	0.00%	0.00%	0.00%
Any Wireless	98.63%	1.08%	99.00%	0.80%	97.13%	1.64%	97.82%	1.29%	95.41%	1.98%	96.36%	1.61%	89.63%	2.83%	91.17%	2.52%
Terrestrial Fixed	44.29%	4.55%	45.10%	4.43%	42.10%	4.48%	42.97%	4.38%	38.51%	4.21%	39.43%	4.11%	27.17%	2.57%	28.15%	2.56%
Unlicensed	39.50%	4.35%	40.32%	4.22%	37.13%	4.22%	38.00%	4.12%	33.31%	3.87%	34.24%	3.77%	22.73%	2.42%	23.72%	2.42%
Licensed	17.32%	1.96%	17.49%	1.98%	16.55%	1.92%	16.73%	1.94%	14.85%	1.73%	15.08%	1.74%	10.63%	0.91%	10.75%	0.92%
Terrestrial Mobile	98.49%	1.14%	98.91%	0.84%	96.45%	1.70%	97.28%	1.36%	94.09%	2.01%	95.25%	1.67%	88.06%		89.75%	2.56%
Other	0.00%	0.00%	0.00%	0.00%	0.00%	0.00%	0.00%	0.00%	0.00%	0.00%	0.00%	0.00%	0.00%	0.00%	0.00%	0.00%





BB Speed > 10 mbps DL					BB	Speed >	25 mbps D	DL	BB Speed > 50 mbps DL				BB Speed > 100 mbps DL			
Technology	HU	% Margin of Error (+/-)	Рор	% Margin of Error (+ / -)		% Margin of Error (+/-)	Рор	% Margin of Error (+ / -)	HU	% Margin of Error (+ / -)	Рор	% Margin of Error (+/-)	HU	% Margin of Error (+ / -)	Рор	% Margin of Error (+/-)
Any Technology	95.79%	0.91%	96.55%	0.81%	82.11%	0.08%	82.88%	0.08%	78.75%	0.05%	79.76%	0.05%	51.53%	0.05%	52.07%	0.05%
Wireline	91.11%	0.00%	91.79%	0.00%	81.73%	0.00%	82.51%	0.00%	78.47%	0.00%	79.47%	0.00%	51.26%	0.00%	51.80%	0.00%
DSL	51.88%	0.00%	52.20%	0.00%	9.52%	0.00%	9.27%	0.00%	0.54%	0.00%	0.49%	0.00%	0.38%	0.00%	0.36%	0.00%
Asymmetric	49.78%	0.00%	50.06%	0.00%	6.83%	0.00%	6.79%	0.00%	0.51%	0.00%	0.47%	0.00%	0.35%	0.00%	0.33%	0.00%
Symmetric	7.84%	0.00%	7.61%	0.00%	3.38%	0.00%	3.10%	0.00%	0.38%	0.00%	0.36%	0.00%	0.38%	0.00%	0.36%	0.00%
Copper	13.43%	0.00%	14.23%	0.00%	1.69%	0.00%	1.62%	0.00%	0.74%	0.00%	0.71%	0.00%	0.49%	0.00%	0.49%	0.00%
Cable	86.63%	0.00%	87.50%	0.00%	80.05%	0.00%	80.89%	0.00%	75.88%	0.00%	77.03%	0.00%	48.07%	0.00%	48.80%	0.00%
DOCSIS 3.0	81.02%	0.00%	81.81%	0.00%	79.73%	0.00%	80.59%	0.00%	75.83%	0.00%	76.98%	0.00%	48.07%	0.00%	48.79%	0.00%
Cable Other	8.40%	0.00%	8.42%	0.00%	0.41%	0.00%	0.39%	0.00%	0.06%	0.00%	0.06%	0.00%	0.01%	0.00%	0.01%	0.00%
Fiber	22.62%	0.00%	23.02%	0.00%	21.60%	0.00%	22.01%	0.00%	21.01%	0.00%	21.47%	0.00%	10.05%	0.00%	9.79%	0.00%
BPL	0.00%	0.00%	0.00%	0.00%	0.00%	0.00%	0.00%	0.00%	0.00%	0.00%	0.00%	0.00%	0.00%	0.00%	0.00%	0.00%
Any Wireless	87.88%	2.81%	89.54%	2.51%	5.44%	0.69%	5.57%	0.71%	3.39%	0.35%	3.44%	0.36%	2.18%	0.25%	2.21%	0.26%
Terrestrial Fixed	14.38%	1.48%	14.61%	1.48%	5.37%	0.67%	5.49%	0.69%	3.39%	0.35%	3.44%	0.36%	2.18%	0.25%	2.21%	0.26%
Unlicensed	13.42%	1.36%	13.65%	1.35%	5.13%	0.64%	5.25%	0.66%	2.84%	0.17%	2.85%	0.16%	1.75%	0.09%	1.75%	0.08%
Licensed	3.63%	0.41%	3.67%	0.43%	2.21%	0.20%	2.25%	0.22%	2.13%	0.19%	2.17%	0.21%	1.99%	0.17%	2.03%	0.19%
Terrestrial Mobile	86.99%	2.83%	88.70%	2.54%	0.07%	0.02%	0.08%	0.02%	0.00%	0.00%	0.00%	0.00%	0.00%	0.00%	0.00%	0.00%
Other	0.00%	0.00%	0.00%	0.00%	0.00%	0.00%	0.00%	0.00%	0.00%	0.00%	0.00%	0.00%	0.00%	0.00%	0.00%	0.00%

	B	B Speed	> 1 gb DL	
		%		%
Technology		Margin		Margin
		of Error		of Error
	HU	(+/-)	Рор	(+/-)
Any Technology	6.75%	0.00%	6.53%	0.00%
Wireline	6.75%	0.00%	6.53%	0.00%
DSL	0.27%	0.00%	0.26%	0.00%
Asymmetric	0.26%	0.00%	0.24%	0.00%
Symmetric	0.27%	0.00%	0.26%	0.00%
Copper	0.38%	0.00%	0.39%	0.00%
Cable	0.00%	0.00%	0.00%	0.00%
DOCSIS 3.0	0.00%	0.00%	0.00%	0.00%
Cable Other	0.00%	0.00%	0.00%	0.00%
Fiber	6.65%	0.00%	6.42%	0.00%
BPL	0.00%	0.00%	0.00%	0.00%
Any Wireless	0.00%	0.25%	0.00%	0.00%
Terrestrial Fixed	0.00%	0.25%	0.00%	0.00%
Unlicensed	0.00%	0.09%	0.00%	0.00%
Licensed	0.00%	0.17%	0.00%	0.00%
Terrestrial Mobile	0.00%	0.00%	0.00%	0.00%
Other	0.00%	0.00%	0.00%	0.00%

